
*

PROTECTIVE SCREEN AND TRANSACTION HARDWARE







Protective Screen and Transaction Hardware

Page 4 - Portable Partition Screens CRL PPS Series

Page 5 - Floor Supported Moveable Screens CRL FSMS Series

Page 6/7 - Aluminium Partition Posts Design Series

Page 8 - Aluminium Partition Posts Sculptured Series

Page 9 - Desk Top Design Series

Page 10/11 - Clamps

Page 12 - Profiles

Page 13 - Speak Thrus

Page 14 - Adjustable Glass Screen System Posiglaze

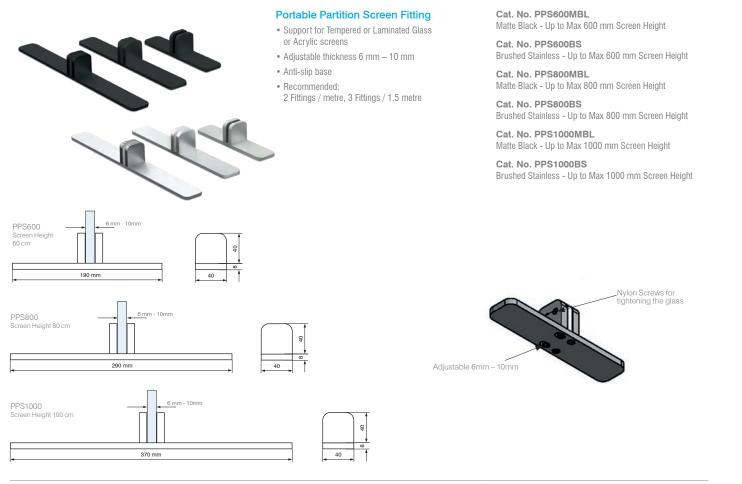
Page 15 - Adjustable Glass Screen System Spig-Lite Pro

Page 16/17 - Post Railing System

Page 18 - PPE Sanitisers

CRL PPS Series - Portable Partition Screen Fitting





CRL FSMS Series - Floor Supported Moveable Screens





Base Supported Screen Fitting

- · Pivoting wheels for easier manoeuvrability
- Safety brake on wheels
- Supports glass widths of 1300 mm or 1800 mm
- For a glass thickness of 8 mm or 10 mm
- For glass with a maximum height of 1.8 m
- Suitable for Laminated Glass
- No fabrication required
- Matte silver, matte black and matte white lacquered finishes

Cat. No. FSMS1300MW Matte White - 1300 mm Screen Width

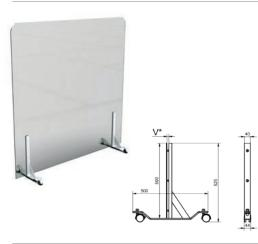
Cat. No. FSMS1300MBL Matte Black - 1300 mm Screen Width

Cat. No. FSMS1300MS Matte Silver - 1300 mm Screen Width

Cat. No. FSMS1800MW Matte White - 1800 mm Screen Width

Cat. No. FSMS1800MBL Matte Black - 1800 mm Screen Width

Cat. No. FSMS1800MS Matte Silver - 1800 mm Screen Width



Glass Clamp Screen Fitting


- Pivoting wheels for easier manoeuvrability
- Safety brake on wheels
- For a glass thickness of 6 mm or 10 mm
- For glass with a maximum height of 1.8 m
- Supports maximum glass width of 2000 mm
- For Tempered or Tempered Laminated Glass
- Glass fabrication required
- Matte silver, matte black and matte white lacquered finishes

Cat. No. FSMSGCMW Matte White - 1800 mm Screen Height

Cat. No. FSMSGCMBL Matte Black - 1800 mm Screen Height

Cat. No. FSMSGCMS Matte Silver - 1800 mm Screen Height

CRL Design Series - Aluminium Partition Posts

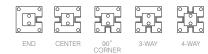




6

Aluminium Partition Posts - 12"

- 5 standard configurations end, centre, corner, 3-way, 4-way
- Aluminum tubing with full length channels for 6 mm thick glass
- Top cap and mounting base included
- Use Monolithic Toughened Glass



Cat. No. D990A12E Satin Anodised - End Part

Cat. No. D990BL12E Matte Black - End Part

Cat. No. D990A12C Satin Anodised - Centre Part

Cat. No. D990BL12C Matte Black - Centre Part

Cat. No. D990A12CR Satin Anodised - Corner Part

Cat. No. D990BL12CR Matte Black - Corner Part

Cat. No. D990A123W Satin Anodised - 3 Way Part

Cat. No. D990BL123W Matte Black - 3 Way Part

Cat. No. D990A124W Satin Anodised - 4 Way Part

Cat. No. D990BL124W Matte Black - 4 Way Part

Aluminium Partition Posts - 18"

- 5 standard configurations end, centre, corner, 3-way, 4-way
- Aluminum tubing with full length channels for 6 mm thick glass
- · Top cap and mounting base included
- Use Monolithic Toughened Glass

Cat. No. D990A18E Satin Anodised - End Part

Cat. No. D990BL18E Matte Black - End Part

Cat. No. D990A18C Satin Anodised - Centre Part

Cat. No. D990BL18C Matte Black - Centre Part

Cat. No. D990A18CR Satin Anodised - Corner Part

Cat. No. D990BL18CR Matte Black - Corner Part

Cat. No. D990A183W Satin Anodised - 3 Way Part

Cat. No. D990BL183W Matte Black - 3 Way Part

Cat. No. D990A184W Satin Anodised - 4 Way Part

Cat. No. D990BL184W Matte Black - 4 Way Part

Aluminium Partition Posts - 24"

- 5 standard configurations end, centre, corner, 3-way, 4-way
- Aluminum tubing with full length channels for
- 6 mm thick glass
- Top cap and mounting base included
- Use Monolithic Toughened Glass

Cat. No. D990A24E Satin Anodised - End Part

Cat. No. D990BL24E Matte Black - End Part

Cat. No. D990A24C Satin Anodised - Centre Part

Cat. No. D990BL24C Matte Black - Centre Part

Cat. No. D990A24CR Satin Anodised - Corner Part

Cat. No. D990BL24CR Matte Black - Corner Part

Cat. No. D990A243W Satin Anodised - 3 Way Part

Cat. No. D990BL243W Matte Black - 3 Way Part

Cat. No. D990A244W Satin Anodised - 4 Way Part

Cat. No. D990BL244W Matte Black - 4 Way Part

Cat. No. D990A30E Satin Anodised - End Part

Cat. No. D990BL30E Matte Black - End Part

Cat. No. D990A30C Satin Anodised - Centre Part

Cat. No. D990BL30C Matte Black - Centre Part

Cat. No. D990A30CR Satin Anodised - Corner Part

Cat. No. D990BL30CR Matte Black - Corner Part

Cat. No. D990A303W Satin Anodised - 3 Way Part

Cat. No. D990BL303W Matte Black - 3 Way Part

Cat. No. D990A304W Satin Anodised - 4 Way Part

Cat. No. D990BL304W Matte Black - 4 Way Part

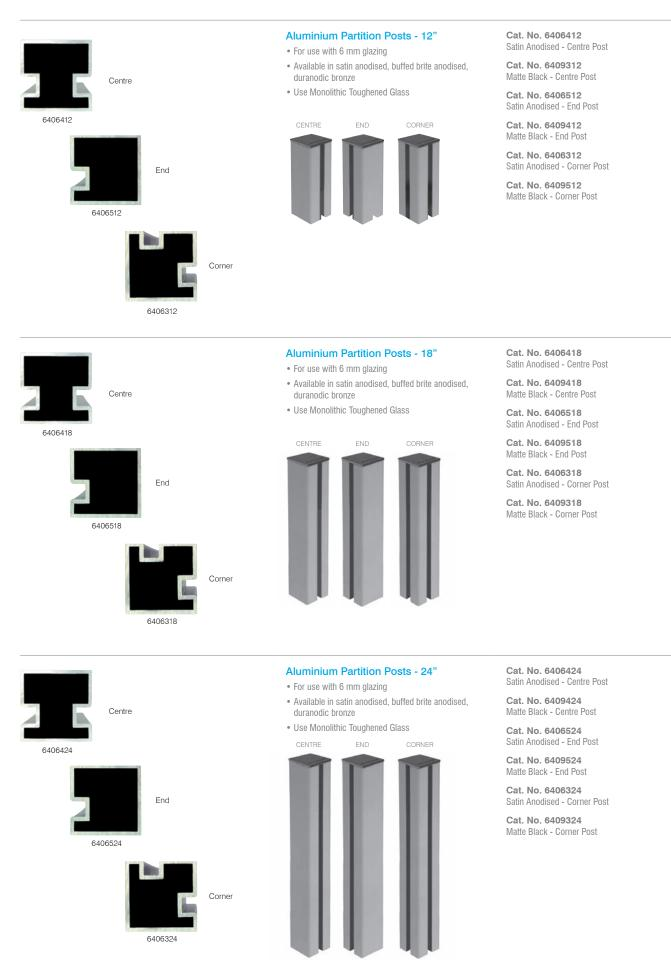


D990A18E

Aluminium Partition Posts - 30"

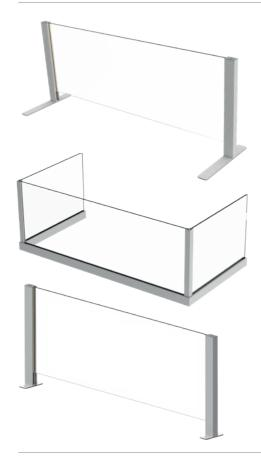
- 5 standard configurations end, centre, corner, 3-way, 4-way
- Aluminum tubing with full length channels for 6 mm thick glass
- · Top cap and mounting base included
- Use Monolithic Toughened Glass

CRL Sculptured Series Aluminium Partition Posts



Desktop Design System





Desktop Design System

- A new and innovative range of desktop and countertop designs from CRL
- Using a modular system the installer can create glass screens of varying heights for either fixed or freestanding solutions
- A base profile with corner connectors provides one useful solution or the same profile can be used as post supports to be fixed back to the surface or to free standing feet

Cat. No. DDSPR0F1LESA Satin Anodised - DDS profile, 3 m

Cat. No. DDSLSA Satin Anodised - DDS 90 deg. profile, 3 m

Cat. No. DDSFFSA Satin Anodised - DDS base fixed flange, with top cap

Cat. No. DDSFSBSA Satin Anodised - DDS free standing base plate, with top cap

Cat. No. DDS2G DDS 2 mm thickness gasket, 3 m

Cat. No. DDS4G DDS 4 mm thickness gasket, 3 m

Cat. No. DDS6G DDS 6 mm thickness gasket, 3 m

Cat. No. DDSICB DDS internal corner bracket

Cat. No. DDSEC DDS End caps (set of 2)

Cat. No. DDSPS6 DDS Plastic support, for 6 mm glass

Cat. No. DDSPS8 DDS Plastic support, for 8 mm glass

Clamps



Moveable Desktop Screen Clamp

- This new innovative clamp from CRL allows screens to be temporarily installed either parallel or perpendicular to the surface edge without damaging the desk or work surface
- This solution provides space saving benefits allowing the glass screen to be fixed close to the edge of the surface
- CRL square or D shaped glass clamps to be ordered separately to be fixed to the moveable desktop screen clamp. Call Technical Sales for further assistance

• For a glass thickness of 6 mm to 10 mm

Maximum holding capacity 8 kg per clamp based

CRL Glass Clamp

• 316 grade stainless steel

on 4 clamps being used • (L) 55 mm, (H) 55 mm, (Y) 17 mm

Cat. No. MDSCLAMP

Cat. No. 31CSS102BS Brushed Stainless Steel







CRL Large D Shape Flat Back Clamp

- For 8 mm to 12.76 mm toughened or laminated glassThe ideal clamp for use on mezzanines, partitions,
- railings and windbreaks

 Steel pin included for additional glass support
- Rubber gasket not included
- Please order the following rubber gaskets to suit:
- CAT.NO. EUZ8G for 8 mm glass CAT.NO. EUZ876G for 8.76 mm glass
- CAT.NO. EUZ10G for 10 mm glass
- CAT.NO. EUZ1076G for 10.76 mm glass
- CAT.NO. EUZ12G for 12 mm glass
- CAT.NO. EUZ1276G for 12.76 mm glass

CRL Square Type Flat Back Clamp

- For 6 mm to 10.76 mm glass
- The ideal clamp for use on mezzanines, partitions, railings and windbreaks
- · Steel pin not included
- · Rubber gasket not included
- Please order the following rubber gaskets to suit:
- CAT.NO. EUZS6G for 6 mm glass
- CAT.NO. EUZS8G for 8 mm glass
- CAT.NO. EUZS876G for 8.76 mm glass
- CAT.NO. EUZS10G for 10 mm glass
- CAT.NO. EUZS1076G for 10.76 mm glass

Cat. No. E214A Two-Way Aluminium 90 Degree Glass Connector

Cat. No. E314A 3-Way 90 Degree Aluminium Glass Connector

Cat. No. E414A Anodised Aluminium 4-Way 90 Degree Glass Connector

Cat. No. E180A Anodised Aluminium Two-Way 180 Degree Glass Connector



Glass Corner Connectors

- · Chrome finish
- · Lightweight, Strong, and Durable
- · Connectors for 5 to 6 mm Glass
- Ideally suited for "High Tech" looking modular display systems
- Two-Way 90 degree Connectors are used for connecting vertical and horizontal corners of display cubes
- The infill panels are secured with nylon tipped screws; no drilling of the glass or other material is required

10 t: 00 800 0421 6144 **e:** crl@crlaurence.co.uk **w:** crlaurence.co.uk

Cat. No. EUZFBBN Brushed Nickel Cat. No. EUZFBCH

Chrome

Cat. No. EUZFBBS Brushed Stainless

Cat. No. EUZFBPS Polished Stainless

Cat. No. EUZSFBBN Brushed Nickel

Cat. No. EUZFSBCH Chrome

Cat. No. EUZSFBBS Brushed Stainless

Cat. No. EUZSFBPS Polished Stainless

Clamps

300





· A nice option to more traditional u-channel, in that the clamps help the appearance of an 'all-glass' look Glass fabrication required to accommodate clamps

CRL Top Mount Clamps - Square 90

Degree Glass-to-Glass T-Junction Clamp • A nice option to more traditional u-channel, in that the

clamps help the appearance of an 'all-glass' look

· Glass fabrication required to accommodate clamps

- · Use monolithic tempered glass
- For 10 to 12 mm glass
- Solid brass

Cat. No. SGC90TCH Polished Chrome

Cat. No. SGC90TBN Brushed Nickel

Cat. No. SGC90CH

Cat. No. SGC90BN

Polished Chrome

Brushed Nickel









• Made of duplex 2205 stainless steel

· Does not require holes in the glass

 Use monolithic tempered glass · For 10 to 12 mm glass Solid brass

- · Perfect for bracing glass partitions, windscreens, sound walls, and pool fencing panels
- Cat. No. SGC037CH Polished Chrome

Cat. No. SGC037BN Brushed Nickel



CRL Top Mount Clamps - Fixed Panel Square Clamp With Large Leg

- · Larger leg covers more wall surface
- · Use monolithic toughened glass
- · Requires 19 mm hole in glass
- Clamps contribute to 'all-glass' appearance

Cat. No. SGC039CH Polished Chrome

Cat. No. SGC039BN Brushed Nickel



CRL Top Mount Clamps - Sleeve Over Glass Clamp 90 Degree

- · Solid brass
- · Use monolithic tempered glass
- . For 8 to 12 mm thick glass
- Assists with shear forces
- · Holds glass panels in position while sealant cures

Cat. No. S0GC90CH Polished Chrome

Cat. No. S0GC90BN Brushed Nickel



CRL Top Mount Clamps - 90 Degree "Sleeve Over" T-Junction Glass Clamp

- · Assists with shear forces
- · Holds glass panels in position while sealant cures
- · Use monolithic tempered glass
- For 8 to 12 mm thick glass
- Solid brass

Cat. No. S0GCT90CH Polished Chrome

Cat. No. S0GCT90MBL Matte Black

Cat. No. S0GCT90BN Brushed Nickel

Profiles



Gasket - Used with 12 mm glass

WU2

Speak Thru's



CRL Posiglaze Adjustable Glass Screen System





For a standard 3 m surface mount installation, the following components will be required:

1 x 3 m Surface Mount Base Shoe

- 2 x 3 m Top Clip
- 1 x Clamp kit to suit specified glass thickness

1 x Spanner



Surface Mount Base Shoe

- For use with 12 to 21.52 mm glass
- Predrilled first hole from edge of base shoe: 100 mm
- Predrilled centre-to-centre hole distance: 200 mm
- Hole suited to 12 mm fixing bolt and counter bored to sink the bolt head
- 3 m length

Cat. No. EPGDSA Brushed Stainless Steel Anodised finish

Cat. No. EPGDBL Black Anodised finish



Top Clip

- Holds the gasket
- Pressed onto the channel at the end of the installation
- Covers the clamps from and prevents debris from entering the channel
- 3 m length

Cat. No. EPGTSSA

Brushed Stainless Steel Anodised finish

Cat. No. EPGTSBL Black Plastic



Clamp Kits

- Includes components for a 3 m length of base shoe
- Glass clamps have a \pm 1 mm tolerance to accommodate varying interlayer thicknesses in the glass
- Includes the clamp bars which sit into the top mould of the clamps and the clamp bolts which screw into the bars and are then undone to hold the glass in place. These are undone and tightened each side allowing the glass alignment
- Includes 6 m gasket to suit glass thickness

Cat. No. EPG12SET	12 mm Glass
Cat. No. EPG15SET	15 mm Glass
Cat. No. EPG19SET	19 mm Glass
Cat. No. EPG13SET	13.52 mm Glass
Cat. No. EPG17SET	17.52 mm Glass
Cat. No. EPG21SET	21.52 mm Glass

CRL Spig-Lite Pro Adjustable Glass Screen System





For a standard 1 m glass balustrade, the following components will be required:

2 x Spigots 2 x Clamps

- 4 x Top Clips
- 1 x 1 m length Gasket
- 1 x Spanner



Spigot

- For use with 12 to 21.52 mm glass
- Pre-drilled in the centre
- Pre-finished Graphite Grey

Cat. No. ESP1G Spig-Lite Pro Spigot

Cat. No. ESP1GSAMPLE Spig-Lite Pro Sample



Top Clip

- · Holds the gasket
- Pressed onto the channel at the end of the installation
- Pre-finished Graphite Grey

Cat. No. ESP1GTCL For 12 and 15 mm glass

Cat. No. ESP1GTCS For 17.52 and 21.52 mm glass



Clamp Kits

- Glass clamps have a \pm 1 mm tolerance to accommodate varying interlayer thicknesses in the glass
- Includes the clamp bars which sit into the top mould of the clamps and the clamp bolts which screw into the bars and are then undone to hold the glass in place. These are undone and tightened each side allowing the glass alignment

Cat. No. ESP1G12C For 12 mm glass


Cat. No. ESP1G15C For 15 mm glass

Cat. No. ESP1G17C For 17.52 mm glass

Cat. No. ESP1G21C For 21.52 mm glass

CRL Post Railing System - 42.4 mm Post Kits





1100 mm End Post Kit

- 42.4 mm posts
- 316 grade stainless steel
- · Sold as a complete post kit
- For 8.76 mm, 10 mm, 10.76 mm and 12 mm glass
- Available in brushed and polished stainless steel
- 2.5 mm material thickness

Cat. No. EUPR4242EBS **Brushed Stainless Steel**

Cat. No. EUPR4242EPS Polished Stainless Steel

1100 mm Centre Post Kit

• 316 grade stainless steel

Sold as a complete post kit

• 2.5 mm material thickness

Cat. No. EUPR4242CBS

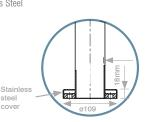
Cat. No. EUPR4242CPS Polished Stainless Steel

Brushed Stainless Steel

• For 8.76 mm, 10 mm, 10.76 mm and 12 mm glass

· Available in brushed and polished stainless steel

• 42.4 mm posts





. .

97

41mn

Ø42.4

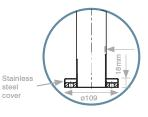
.4mm

1100 mm 90° Post Kit

- 42.4 mm posts
- 316 grade stainless steel
- · Sold as a complete post kit
- For 8.76 mm, 10 mm, 10.76 mm and 12 mm glass
- · Available in brushed and polished stainless steel
- 2.5 mm material thickness

Cat. No. EUPR4242LBS **Brushed Stainless Steel**

Cat. No. EUPR4242LPS Polished Stainless Steel



1100 mm 135° Post Kit

- 42.4 mm posts
- 316 grade stainless steel
- · Sold as a complete post kit
- For 8.76 mm, 10 mm, 10.76 mm and 12 mm glass
- · Available in brushed and polished stainless steel
- 2.5 mm material thickness

Cat. No. EUPR4242ABS Brushed Stainless Steel

Cat. No. EUPR4242APS Polished Stainless Steel



- 1100 mm Post Flat Plate Cap
- For 42.4 mm posts
- Used with European post kits
- 316 grade stainless steel
- Cat. No. EUPR4242CAPBS Brushed Stainless Steel

Cat. No. EUPR4242CAPPS Polished Stainless Steel



t: 00 800 0421 6144 e: crl@crlaurence.co.uk w: crlaurence.co.uk

CRL Post Railing System - 50.8 mm Post Kits



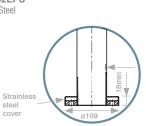
¥ 42mm Ø50.8 971 . _____ 318



- 316 grade stainless steel
- · Sold as a complete post kit
- For 8.76 mm, 10 mm, 10.76 mm and 12 mm glass
- Available in brushed and polished stainless steel
- 2.5 mm material thickness

Cat. No. EUPR42EBS **Brushed Stainless Steel**

Cat. No. EUPR42EPS Polished Stainless Steel





1100 mm 90° Post Kit

- 50.8 mm post kits
- 316 grade stainless steel
- · Sold as a complete post kit
- For 8.76 mm, 10 mm, 10.76 mm and 12 mm glass
- Available in brushed and polished stainless steel
- 2.5 mm material thickness

Cat. No. EUPR42LBS **Brushed Stainless Steel**

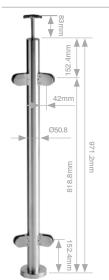
Cat. No. EUPR42LPS Polished Stainless Steel

83mr . 42mm Ø50.8 97 318

- 1100 mm Centre Post Kit • 50.8 mm post kits
- 316 grade stainless steel
- Sold as a complete post kit
- For 8.76 mm, 10 mm, 10.76 mm and 12 mm glass
- Available in brushed and polished stainless steel
- 2.5 mm material thickness

Cat. No. EUPR42CBS Brushed Stainless Steel

Cat. No. EUPR42CPS Polished Stainless Steel



- 1100mm 135° Post Kit
- 50.8 mm post kits
- 316 grade stainless steel
- · Sold as a complete post kit
- For 8.76 mm, 10 mm, 10.76 mm and 12 mm glass
- · Available in brushed and polished stainless steel
- 2.5 mm material thickness

Cat. No. EUPR42ABS Brushed Stainless Steel

Cat. No. EUPR42APS Polished Stainless Steel



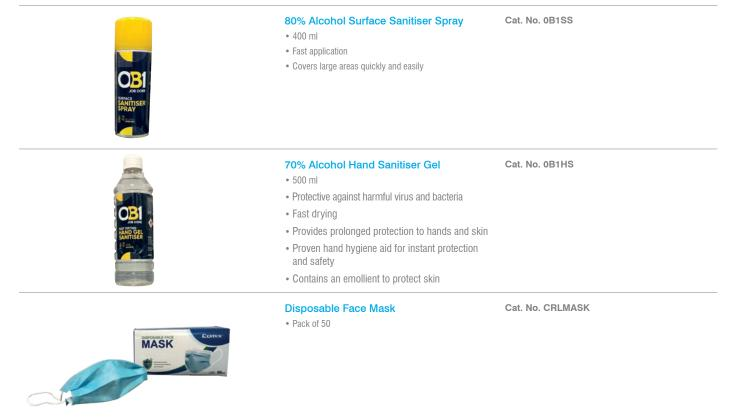
1100 mm Post Flat Plate Cap

- For 50.8 mm posts
- Used with European post kits
- 316 grade stainless steel Cat. No. EUPR42CAPBS
- Brushed Stainless Steel

Cat. No. EUPR42CAPPS Polished Stainless Steel

CRL PPE & Sanitisers







visit us online at **www.crlaurence.co.uk** Talk to our experienced Technical Advisors on 00 800 0421 6144 or email us at **crl@crlaurence.co.uk**

erlaurence.co.uk

Call FREE on 00 800 0421 6144 Fax FREE on 00 800 0262 3299 Manchester Charles Babbage Avenue Kingsway Business Park, Rochdale, OL16 4NW, England Tel: +44 (0) 1706 863 600 Fax: +44 (0) 1706 869 860 crlaurence.co.uk Stuttgart Boschstrasse 7 D-74360 Ilsfeld Germany Tel: +49 (0) 7062 915 93 15 Fax: +49 (0) 7062 915 93 16 crl.eu France Boschstrasse 7 D-74360 Ilsfeld Germany Tel: +49 (0) 7062 915 93 12 Fax: +49 (0) 7062 915 93 16 crlaurence.fr

