

Glass & Glazing

Tools and Accessories



C.R. Laurence is a full service provider of architectural metals, glass fittings, and professional-grade glazing supplies. A CRH COMPANY Freephone: 00 800 0421 6144 t: +44 (0) 1706 863 600 w: crlaurence.co.uk





CRL serves the glass and construction industry from locations throughout Europe, North America and Australia with a broad portfolio of over 50,000 products.

CRL Manufacturing

In addition to CRL distribution, CRL has been manufacturing high quality glass and glazing products for over 4 decades and has over 1 million square feet of facilities in Los Angeles, where the company's headquarters are located. CRL uses progressive manufacturing processes in services such as engineering, machining, assembly and packaging. CRL is able to produce the highest quality products and the widest selection in the market today.

If there is a product you can't find please let us know

At CRL we have a large capacity for innovating and developing new glass products. We offer over 50,000 products and are always open to new product suggestions.



- 6 Vacuum Lifters
- 11 Dollies, Trollies & Lifting Grabs
- 16 Transport Pads
- 17 Corner Protectors & Protection Film



Silicones, Sealants & Tools

- 20 Sealants & Tools
- 23 Caulking Guns & Accessories
- 26 Setting Blocks & Shims
- 29 Tapes





Mirror Products, Mastics & Adhesives

- 32 Evergrip Adhesives
- 33 Mirror Adhesives & Mastics
- 34 Mirror Mounting Sets
- 37 Mirror Fixings



Cleaning and Surface Protection

- 42 Glass Cleaners & Protection
- 45 Surface Protection
- 48 Squeegees



Glazing Accessories

- 50 Knives
- 52 Cutting Knives
- 53 Replacement Cutting Knife Blades
- 54 Razor Blades & Accessories
- 55 Push Points & Drivers
- 57 General Accessories
- 60 Window Ventilators
- 64 Measuring Equipment
- 66 Electronic Glass Detectors



Glass Hardware

- 70 Shelf & Cabinet Hardware
- 82 Glass Clamps
- 89 Post Railing Systems
- 94 Glass Standoffs
- 100 Hanger Bolts
- 102 U-Channels
- 109 Partition Strips



Protective Screens

- 112 Protective Screens
- 113 Aluminium Partition Posts
- 116 Desktop Design System
- 116 Glass Clamps
- 118 U-Channels
- 120 Speak-Thrus
- 121 Posiglaze System
- 122 Spig-Lite System



Safety - Personal Protection Equipment

- 124 Wrist Guards & Gloves
- 126 Aprons
- 127 Clothing & Handling Laps
- 127 Goggles
- 128 Additional PPE



Glass Cutting

- 132 Glass Cutters & Cutting Wheels
- 140 Cutting Oils
- 141 Edge Deletion Wheels
- 141 Glass Cutting Accessories
- 148 Glass Marking

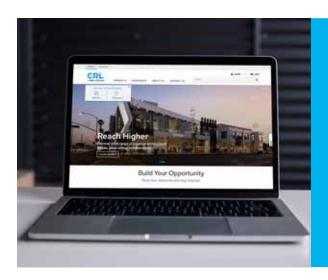


Glass Processing

- 150 Peripheral Wheels
- 152 CNC Tooling
- 155 Cup Wheels
- 164 Polishing Accessories
- 165 Machine Drills & Blades
- 169 Countersinks
- 171 Drilling/Grinding Accessories
- 171 Dressing Blocks & Sticks
- 172 Coolants & Grinding Additives
- 173 Clean 20 Consumables
- 174 Trizact Discs
- 174 Manual Hand Grinding Pads & Blocks
- 175 Abrasive Belts
- 178 Belt Machines
- 180 Portable Drilling Machines
- 180 Scratch Polishing Machine
- 181 Diamond Cut Out Saw

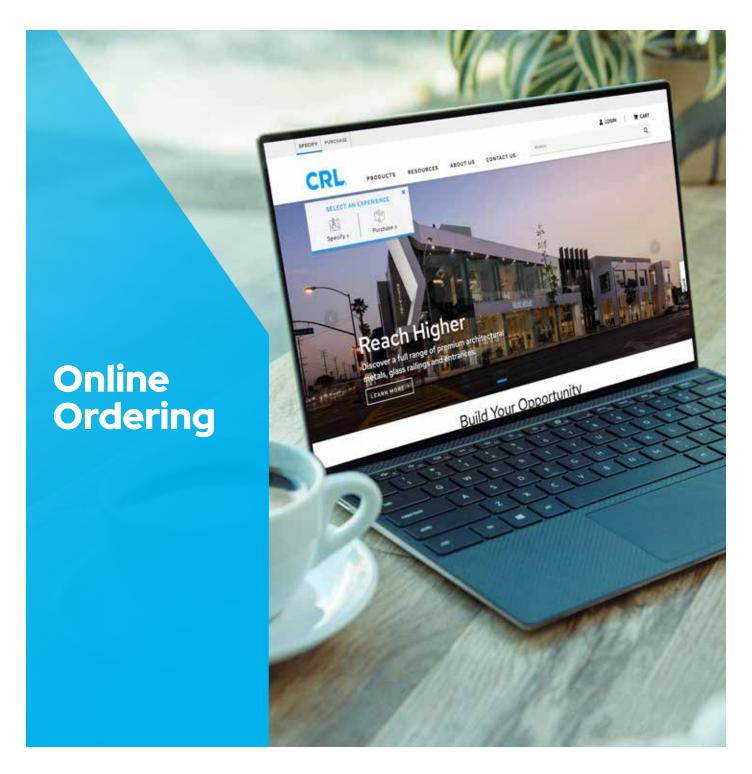
Further Information

- 183 General Information
- 197 Catalogue Index
- 201 Shipping and Service Information



There are even more products online...

At CRL we offer over 50,000 products, if you can't find what you're looking for in this brochure visit our website at **www.crlaurence.co.uk** or call us on **00 800 0421 6144**.



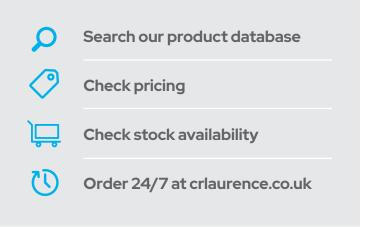
The easiest way to shop at CR Laurence

At criaurence.co.uk you have 24/7 access to thousands of quality products all just a few clicks away.

With instant access to pricing, stock availability and account information, ordering from CR Laurence has never been easier.

Our home page is regularly updated with the latest offers and newest products so you have the most up to date information at your fingertips.

It's easy to sign up for access to criaurence.co.uk but if you do need any assistance please call CRL Customer Services on 00 800 04216144.





At CRL, we offer the very best Glass Handling equipment available on the market today.

With Vacuum Lifters, Lifting Frames and Glass Trollies, our complete range of handling equipment will ensure you are able to handle glass around the job site with ease.



MAXIMUM PERFORMANCE MAXIMUM VALUE

CRL S338 Sure-Grip 203 mm Vacuum Lifter

- Greatest lifting capacity of any 203 mm pump activated vacuum lifter
- One hand pump and attachment for safety when needed
- Superior "press and pump" attachment feature
- Built-in vacuum loss indicator
- Soft contoured sure-grip handle for comfort
- Sturdy moulded carrying case
- Superior 68 kg lifting capacity



68 kg safety factor 3:3 Best seller









CAT. NO.

DESCRIPTION

S338

CRL S338 Sure-Grip 203 mm Vacuum Lifter

- Greatest lifting capacity of any 203 mm pump activated vacuum lifter
- One hand pump and attachment for safety when needed
- Superior "press and pump" attachment feature
- Red-line indicator warns user of any vacuum loss
- Built-in vacuum loss indicator
- $\bullet\,\mathsf{Soft}\,\mathsf{contoured}\,\mathsf{sure-grip}\,\mathsf{handle}\,\mathsf{for}\,\mathsf{comfort}$
- Sturdy moulded carrying case
- Superior 68 kg lifting capacity



S109

$\textbf{CRL 203}\,\textbf{mm}\,\textbf{Pump-Action}\,\textbf{Vacuum}\,\textbf{Lifter}\,\textbf{For}\,\textbf{Curved}\,\textbf{Glass}$

- $\bullet \ \mathsf{Designed} \ \mathsf{primarily} \ \mathsf{for} \ \mathsf{lifting} \ \mathsf{curved} \ \mathsf{architectural} \ \mathsf{glass}$
- Excellent also for thin, flexible materials
- Red-line indicator warns user of any vacuum loss
- ${\color{red} \bullet}\, 56\, kg\, lifting\, capacity$



N4000

N4950

CRL Wood's Powr-Grip® 203 mm ABS Handle Vacuum Cup

- 203 mm diameter pad
- Check valve allows re-pumping without loss of remaining vacuum
- Release valve lever permits quick and complete release
- Red-line indicator warns user of any vacuum loss
- 57 kg lifting capacity





CRL Wood's Powr-Grip® 203 mm Vacuum Cup

- 203 mm diameter pad
- $\hbox{-} Check \, \hbox{valve allows re-pumping without loss of remaining vacuum} \\$
- Release valve lever permits quick, complete release
- Red-line indicator warns user of any vacuum loss
- 57 kg lifting capacity
- Metal handle



CAT. NO.	DESCRIPTION
W5450	CRL Wood's Powr-Grip® 229 mm Vacuum Cup • 229 mm diameter pad • Durable metal handle • Check valve allows re-pumping without loss of remaining vacuum • Release valve lever permits quick and complete release • Red-line indicator warns user of any vacuum loss • 68 kg lifting capacity
W6450	CRL Wood's Powr-Grip® 254 mm Vacuum Cup • 254 mm diameter pad • Deep, concave pad for easy attachment to curved or irregular non-porous surfaces (Not for use on thin, fragile materials) • Check valve allows re-pumping without loss of remaining vacuum • Release valve lever permits quick and complete release • Red-line indicator warns user of any vacuum loss • 79 kg lifting capacity
0504	CRL Octopus 70 Single Pad Suction Lifter Pump Action Type 152 mm diameter pad Includes plastic carrying case 70 kg lifting capacity
0505	CRL Octopus 150 Single Pad Suction Lifter Pump Action Type • 203 mm diameter pad • Includes plastic carrying case • 150 kg lifting capacity
05061	CRL Aluminium Single Pad Vacuum Lifter 114 mm diameter pad Sturdily built traditional design aluminium frame One-handed operation 30 kg lifting capacity
05062	CRL Aluminium Double Pad Vacuum Lifter 114 mm diameter pads Sturdily built traditional design aluminium frame Each suction pad operates separately 60 kg lifting capacity
05063	CRL Aluminium Triple Pad Suction Lifter 114 mm diameter pads Sturdily built traditional design aluminium frame Three suction pads individually operated 100 kg lifting capacity

CAT. NO.	DESCRIPTION
05064	CRL Aluminium Swivel Double Pad Vacuum Lifter • 115 mm diameter pads • Movable pads self-adjust to curved glass • Strong, lightweight aluminium • 60 kg lifting capacity
05061P	CRL Plastic Single Pad Vacuum Lifter • 114 mm diameter pad • Lightweight plastic design • One-handed operation • 30 kg lifting capacity
05062P	CRL Plastic Double Pad Suction Lifter • 114 mm diameter pads • Lightweight plastic design • Two individually operated pads • 60 kg lifting capacity
05063P	CRL Plastic Triple Pad Vacuum Lifter • 114 mm diameter pads • Lightweight plastic design • Three individually operated pads • 100 kg lifting capacity
550	CRL Heavy-Duty Double Vacuum Cup 127 mm diameter vacuum pads are trigger activated Sturdily built traditional design metal frame Industry proven design 56 kg lifting capacity
911VC	CRL Plastic Double Swivel Vacuum Lifter • 114 mm diameter vacuum pads • Movable pads self-adjust to curved glass • Lightweight plastic handle • 60 kg lifting capacity
VC1230	CRL 54 mm Little Grabber Lifter • Single finger handle provides precise control • Makes lifting glass easy • 1.8 kg lifting capacity

CAT. NO.	DESCRIPTION
VC3825	CRL 80 mm Knuckle Saver Lifter • Double finger design • Comfortable finger handle reduces fatigue • Aids in lifting glass • 4.5 kg lifting capacity
05065	CRL Tragboy Single Handle Lifting Tong Used in pairs, one either side of the glass plate that is being lifted The heavier the glass, the more grip that's applied
TW200	CRL TY Webbing Can be used to secure glass, aluminium tubes, screen doors, or other materials to your glass truck rack Shrink resistant cotton High tensile strength 38 mm wide Sold by the 61 m roll
CRL69	CRL All Rubber 153 mm Auto Vacuum Cup • The perfect tool for handling curved windshields and backlites • This is a manoeuvring aid and has no specific lifting capacity
W6100	CRL 152.4 mm Woods Powr-Grip Vertical Handle Vacuum Cup • All metal handle and pump • Handle position is ideal for use with windshields • Red-line indicator warns of low vacuum • 32 kg lifting capacity
0508	CRL Leather Lifting Sling Lifts • Heavy duty leather sling • 85 kg lifting capacity

CAT. NO.



DESCRIPTION

CRL Glasstrax Glass Dolly

- Self clamping action locks loads up to 50.8 mm thick
- ${\boldsymbol \cdot}$ One person can load and manoeuvre
- Safe glass transport with large 275 kg capacity



GSD2



CRL Self-Locking Dolly

- Two wheeled self-locking slab dolly Ideal for moving glass panels

- Protects against chipping
 Overall length of the 'V' channel: 508 mm
 Inside width of the channel: 102 mm
 399 kg load capacity

GSD1



CRL Camber Glass Dolly

- Ideal for moving lites of glass
- Protects against chipping
- Overall length of the channel: 508 mm
- Inside width of the channel: 79.3 mm
- 275 kg load capacity

CAT. NO.

DESCRIPTION

GSD3

CRL Four Wheel Glass Dolly

- Four wheels for extra stability while transporting liters of glass
- Vulcanised rubber frame to protect the glass
- Overall length of the channel: 508 mm
- Inside width of the channel: 79.3 mm
- 320 kg load capacity



CRL All Terrain Dolly

- Ideal for moving heavy glass panels around the job site
 Goes where other glass dollies won't
 Built-In 203 mm Wood's™ Powr-Grip® Vacuum Cup
- Includes a set of our RB200 Roller Blocks
- Exclusive to CRL
- Frame in solid aluminium
- 181 kg load capacity





RB200

CRL Roller Blocks

- Roller design lets you rotate heavy glass panels with ease
- Turn them over to use as resting blocks
- $\hbox{\small \bullet Rubber base ensures traction}$



5940

CRL Lifting Grab

- Glass sheet lifting pincer grab Capable of lifting individual glass sheets between 3 mm to 18 mm thickness
- Operated by over head crane
- 500 kg lifting capacity



13063 915 mm

13065 1,524 mm

13066 1,829 mm

CRL Plate Glass Dolly

- Caster design allows turn-on-a-penny manoeuvring
- Felt pads cushion loads Three available lengths 159 kg capacity

CAT. NO.

2401280 1,219 mm

2401281

1,829 mm

DESCRIPTION

CRL Heavy-Duty Steel Frame Glass Dolly

- Sturdy steel construction
- · Two sizes available
- Large pneumatic tyres
- 227 kg capacity



GG1

100 kg capacity

GG2

200 kg capacity

CRL Single Grip Glass Grippers

- Aids in lifting large sheets of glass
- Reduces hand fatigue
- Serrated surface pads hold tightly without slipping or damaging the surface
- The heavier your material, the harder the grip gets



500102



CRL Carrymate® Non-Slip Grips

- Each grip can lift up to 100 kg
- Capacity 0 mm to 80 mm
- Sturdy lightweight alu-construction
- Non-slip guaranteed for all material thickness
- Self-adjusting clamp system
- Protect your hands, prevent back strain and improve productivity
- Comes with replaceable rubber pads and a plastic protective sleeve along the cushioned handle which prevents damage to the carried load



0745

CRL Winbag Inflatable Wedging Tool


- Used when installing windows and doors
- One person can handle adjusting and fastening large windows
 No scratching or bruising, the soft airbag protects frame and wall
- Easy and precise adjusting
- Sold per box of four
- · Load capacity 100 kg



0553

CRL Carrymate® Door Lifter

- For the installation of doors, fire doors, windows, furniture, dry walls, partitions, etc
- $\bullet \ \text{Integrated tilt compensating lever} \\$
- $\hbox{\bf \cdot} \, A \, rubber \, pad \, is \, included \, so \, no \, glass-to-metal \, contact \, is \, made \,$ when working with glass panels.
- Easy foot operation; lifts, swivels, and lowers doors weighing up to 120 kg



CAT. NO.



DESCRIPTION

CRL Wood's Powr-Grip® Vacuum Lifting Frame

- Four 280 mm diameter lipped pads
- High holding strength and safe to use due to the dual-circuit suction system
- Full 360° rotation with tilt from any position
- Locks in place every quarter turn
- 12V DC
- Cord-free operation with on-board gel cell battery
- Three configurations all from the same unit
- Dual vacuum system
- 320 kg lifting capacity

Can be used with remote control EUW95729BM Get specifications online at crlaurence.co.uk

Call Technical Sales on 00 800 04216144 for guidance on this product

CAT. NO.

DESCRIPTION





EUP11104DC0

CRL Wood's Powr-Grip® Single Channel D.C. Vacuum Lifting Frame

- Four 280 mm diameter lipped pads
- High holding strength and safe to use due to the dual-circuit suction system
- 180° edgewise rotation
- 90° tilt, vertical to flat
- 12V DC
- Automatic 'self-test' function ensures that the cups are safely loaded
- New coloured display shows at first glance when a dangerous situation is detected
- · Warns of danger with clear visual and audible signals
- Smart-power-management enables a long lasting battery in a single
- Continued monitoring of the battery indicates when the battery level becomes too low
- Multi-stage alarm system assesses the risks in dangerous situations
- · 320 kg lifting capacity

Can be used with remote control EUW94117BM

Call Technical Sales on 00 800 04216144 for guidance on this product



EUMRTA811LDC3

Lifter

EUW59906

Radio remote

53007



CRL Wood's Powr-Grip® Vaccum Lifting Frame with 635 kg Lifting Capacity

- Eight 280 mm diameter lipped pads
- $\bullet \ \ \text{High holding strength and safe to use due to the dual-circuit suction system}$
- \bullet Three configurations all from the same unit
- Load movement: manual rotation 360° edgewise with automatic locking at each 1/4 revolution, assisted with manual tilt 90° between upright and flat
- 12V DC
- $\hbox{-} {\it Automatic\,'self-test'\,function\,ensures\,that\,the\,cups\,are\,safely\,loaded}$
- \bullet New coloured display shows at first glance when a dangerous situation
- Warns of danger with clear visual and audible signals
- $\bullet \, \mathsf{Smart}\text{-}\mathsf{power}\text{-}\mathsf{management} \, \mathsf{enables} \, \mathsf{a} \, \mathsf{long} \, \mathsf{lasting} \, \mathsf{battery} \, \mathsf{in} \, \mathsf{a} \, \mathsf{single} \, \mathsf{charge}$
- Continued monitoring of the battery indicates when the battery level becomes too low
- Multi-stage alarm system assesses the risks in dangerous situations
- · 635 kg lifting capacity

Can be used with remote control EUW59906 Get specifications online at crlaurence.co.uk

> Call Technical Sales on 00 800 0421 6144 for guidance on this product



G3370

CRL Wood's 11" Lifting Frame Replacement Vacuum Pad

- Replacement vacuum pad for the most popular CRL Wood's Vacuum Lifting Frames
- Made from the same high quality rubber as the original

Transport Pads ▼

CAT. NO.

1407E 1,000 Roll 22 mm x 19 mm x 4 mm

DESCRIPTION

CRL Blue Transport Pads

- Medium density
- Low-tack, pressure sensitive, adhesive
- Leaves no adhesive residue or ghosting marks



1407L0G10 10,000 Roll 24 mm x 19 mm x 4 mm

1407L0G20 20,000 Roll 21 mm x 18 mm x 4 mm

CRL Blue Transport Pads

- Medium density
- · Low-tack, pressure sensitive, adhesive
- · Leaves no adhesive residue or ghosting marks



1407R2MM

10,000 Roll 25 mm x 19 mm x 2 mm

1407R4MM

10,000 Roll 25 mm x 19 mm x 4 mm

1407R4MM5025

50 mm x 25 mm x 4 mm

1407R4MM50S

500 Rol

50 mm x 50 mm x 4 mm

CRL Red Transport Pads

- \cdot Only 2 mm thick but highest density of all pads 600 kgs/M 3
- · Low-tack, pressure sensitive, adhesive
- U.V. and temperature resistant



1407G4MM

20,000 Roll

25 mm x 19 mm x 4 mm

CRL Green Transport Pads

- Same density and spec as 1407R4MM but green in colour
- $\bullet \ \mathsf{Used} \ \mathsf{for} \ \mathsf{protecting} \ \mathsf{and} \ \mathsf{transporting} \ \mathsf{thicker}, \mathsf{heavier}, \mathsf{and/or} \ \mathsf{coated} \ \mathsf{glass}$
- Low tack pressure sensitive adhesive



1407W25

 $1,000 \text{ Pack} - 19 \text{ mm} \times 19 \text{ mm} \times 2.5 \text{ mm}$

1407B

1,000 Pack - 19 mm x 19 mm x 4.5 mm

1407BA1

4,000 pack - 24 mm x 24 mm x 10 mm

CRL Cork Transport Pads

- Very popular in mainland Europe
- Cost-effective option to PVC
- \bullet Thin foam underside using the same single-sided adhesive coating technology as the PVC foam pads
- Offer excellent high-compression resistance



FEP515 500 m

CRL Foam Edge Protection

- Width 30 mm
- Length: 1,950 mm

Corner Protectors & Protection Film ▼

CAT. NO.

Bulk Buy

1,000 pack

1463004K 4 mm 1463006K 6 mm 1463008K 8 mm 1463010K 10 mm 1463012K 12 mm

1463020K 20 mm

250 pack

1464004B 4 mm 1464006B 6 mm 1464008B 8 mm 1464010B 10 mm **1464012B** 12 mm 1464020B 20 mm

100 pack

1563004 4 mm

1563006 6 mm

1563008 8 mm

1563010 10 mm **1563012** 12 mm

1563020 20 mm

DESCRIPTION

Corner Protectors

- Designed to protect glass and mirror edges during shipping, handling or storing
- Will not scratch or damage glass or mirror surfaces and they help protect large cut-offs from breakage or becoming scrap
- Protectors are reusable, they simply slide on and off

ACP14 6 mm

ACP516 8 mm

ACP38 10 mm

ACP12 12 mm

ACP58 16 mm

CRL Coloured Armoured Corner Protectors

- For five different glass thicknesses
- Sturdy, reusable corners absorb impact when glass is bumped or dropped
- A small investment can save expensive glass and help prevent costly accidents



21S600B 600 mm x 1,000 m

21S1200B 1,200 mm x 1,000 m

21S1500B 1,500 mm x 1,000 m

21S1800B 1,800 mm x 1,000 m

CRL Surface Protection Film

- 40 micron
- Blue
- Adhesive free
- No residue
- · Static hold
- Prevents scratches



21075 500 mm x 50 m **210755** 600 mm x 50 m

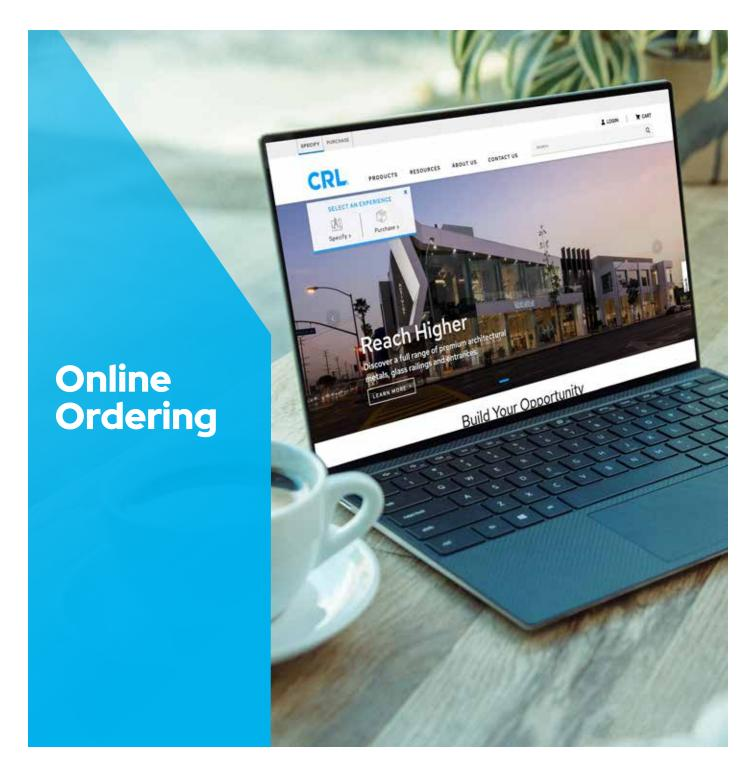
CRL Polyester Safety Laminating Film

- Sold by the roll
- Yellow release liner



CRL Clear Protective Bumpads

- Use on cabinet doors, desk tops, and glass table tops
- Protect glass tops from scratching
- · Simply peel and stick
- Bottom diameter: 12.7 mm
- Top diameter: 11.1 mm
- · Height: 3.2 mm



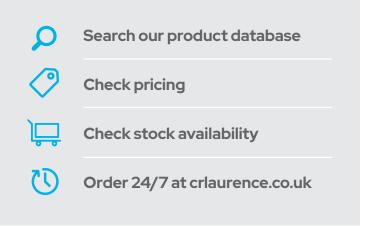
The easiest way to shop at CR Laurence

At criaurence.co.uk you have 24/7 access to thousands of quality products all just a few clicks away.

With instant access to pricing, stock availability and account information, ordering from CR Laurence has never been easier.

Our home page is regularly updated with the latest offers and newest products so you have the most up to date information at your fingertips.

It's easy to sign up for access to criaurence.co.uk but if you do need any assistance please call CRL Customer Services on 00 800 04216144.





Silicones, Sealants & Tools

CRL has a wide range of industry leading silicone sealants, suitable for shower rooms or the construction environment.

CRL also supply Caulking Guns, Glazing Tapes and many other Sealant Accessories, providing you with the complete package for your business

High Quality, Great Value Sealants ▼

CAT. NO.

DESCRIPTION



CRLNCSBL Black
CRLNCSW White

CRL Neutral Cure Construction Silicone

- Neutral cure, low modulus silicone
- · Versatile sealant
- Cures under the influence of humidity to form a durable elastic rubber seal
- Specifically developed for durable elastic sealing of expansion joints in concrete, brickwork, curtain wall constructions, kitchens, bathrooms, showers, industrial applications and glazing systems
- \bullet UV, water, weather and mould resistant
- · Available in clear, black and white
- 300 ml cartridge
- 12 per case



EURTV408C Clear
EURTV408W White
EURTV408BL Black
EURTV408G Grey
EURTV408A Anthracite

CRL Neutral Cure Low Modulus Silicone -High Grade 100% Silicone Formula

- Low odour, neutral cure formula
- $\hbox{\bf \cdot} \ Compatible \ with insulating \ glass \ glazing$
- Excellent adhesion to most surfaces
- ${\color{red} \bullet \, \mathsf{Low} \, \mathsf{modulus}}$
- High quality formula low shrinkage
- 300 ml cartridge
- 12 per case



CRL Shower Sealant

- Acetic cure formula
- High modulus
- · Anti-mould
- $\, \cdot \, 300 \, ml \, cartridge \,$
- 12 per case

Silicones, Sealants & Tools

CAT. NO.

DESCRIPTION

EUCCS

CRL Crystal Clear Silicone

- Acetic cure
- High clarity when cured
- Applications include shower enclosures and speciality glass assemblies
- 310 ml cartridge
- 12 per case

WCS1



CRL Water Clear Silicone

- Optically clear when cured
- Applications include shower enclosures and speciality glass assemblies
- Water clear formulation for sealing glass-to-glass, glass-to-tile, and glass to U-Channel
- 305 ml cartridge





CRL Dow Corning® 995 Silicone Structural Adhesive

- Neutral cure
- Designed specifically for structural and protective glazing
- Self-priming to most common building substrates, including most

 fluorenel more based points.
- fluoropolymer-based paints
 305 ml cartridge
- 12 per case

CRL15W

CRL15W White Premium Grade Acrylic Latex Caulk

- Paintable and easily cleaned with soap and water
- Odourless and adheres to all common interior substrates
- 25 year life expectancy



KWX25 11.3 kg KWX50 22.7 kg

CRL Kwixset® Expanding Cement

- Suitable for exterior and interior applications
- $\bullet \, \text{Great for setting core mount stanchions for vertical posts} \\$
- Fast setting, will not shrink or crack when used as directed
- CRL recommends consulting with the glass fabricator prior to wet setting laminated tempered glass
- Easy to install

Silicones, Sealants & Tools

CAT. NO.

DESCRIPTION



55BSS

CRL Sealant Finishing Tool

- Lightweight and flexible, simplifies tooling of sealants
- Titanium catalyst material will not stick to silicone or other sealants
- •83 mm x 89 mm x 5 mm



NC594

CRL Nozzle Cutter

 ${\boldsymbol \cdot}$ Use on all plastic cartridges to cut nozzle tip and threaded tip then cut the nozzle tip to the desired opening size at the proper angle



CRL216HWS

CRL216H Handle only

CRL Stick Handle with Chisel End Stick Tool

- \bullet Comfortable grip handle can be used with either tapered end or chisel end stick tool
- Provides more leverage for scraping
- Uses CRL220



CRL216

Tapered

CRL220

Chiselled

CRL Plastic Stick Tool

- A very popular tool with virtually limitless uses Ideal for tooling freshly applied sealants, pushing vinyl into window channels, mixing paint and setting or removing glass from rubber gaskets
- Made of special high strength, flexible plastic
 CRL216 tapered on both ends
- CRL220 tapered and chisel end on one tool
- Stick handle available, CRL216H



LRC35

CRL Nozzle Caps

- For capping tubes of sealant, caulk, wood glue, paint, etc
- Economical and reusable
- Reduces sealant waste
- ${\boldsymbol \cdot}$ Seal out air and dirt to preserve the quality of the remainder of the sealant
- 35 caps per package

Sealant Saver

Caulking Guns ▼

CAT. NO. DESCRIPTION ER3 CRL Standard Smooth Rod Caulking Gun • Thumb pressure release button • Perfect for low viscosity materials GA1202 **CRL Nylon Strap Frame Caulking Gun** \cdot Smooth rod • Lightweight, yet durable GA1203 CRL 12:1 Ratio Strap Frame Caulking Gun • Holds standard caulking cartridges • Best choice for low to medium viscosity materials • Instant pressure release to prevent run-on GA1204 **CRL Metal Strap Frame Caulking Gun** • Smooth rod with thumb release • Popular strap frame design WG41004 CRL Cox Chilton 12 to 1 Ratio **Deluxe Strap Frame Caulking Gun** • Our most popular model • Holds standard caulking cartridges **Best Seller** 0744K CRL Skeleton Caulking Gun "Kennet"

• A low cost hand operated gun • For use with 310 ml cartridge

Silicones, Sealants & Tools

constitution of the consti

CAT. NO.

DESCRIPTION

GA1205 CRL 381 mm Sausage and Cartridge Caulking Gun

- Converts for gunning sausage packs or cartridges
- Includes plastic cone nozzle
- $\hbox{\bf \cdot} \ Lightweight a luminium barrel}$



WG410042T

CRL Cox 26:1 Ratio Ascot Strap Frame Caulking Gun

- Effortless dispensing of high viscosity sealants
- Case-hardened working parts with a contoured handle and trigger design to make this gun the ultimate for dispensing high viscosity sealants



EZ1010

CRL E.Z.D. Glazer De-Glazing Tool

- Aids in the de-glazing of glass installed with silicone, foam tapes, butyl tapes and other flexible materials
- Blade lays flat on the glass and slides into the glazing pocket
- Extremely simple-to-use



EZ1022

Screw-On Replacement Blade - New Style E.Z.D. Glazer Tool

• Replacement blade for EZ1010 De-Glazing tool



EZ10G

CRL E.Z.D. Glazer Tool Replacement Hand Guard

- Easy-to-replace broken or worn out guards
- Protects user from cuts



WT2000

De-glazing tool

WT2001 Right hand

Right hand Replacement blade

WT2002

Left Hand Replacement blade

CRL Window De-Glazing Tool

- Provides extra leverage to remove glass safely and easily
- Extremely durable all-aluminium construction
- · Adaptable for right or left handed users



FCR1

CRL Face Cap Remover

- \bullet For lifting and setting plate glass
- $\bullet \ \mathsf{Helps} \ \mathsf{prevent} \ \mathsf{lifting} \ \mathsf{related} \ \mathsf{injuries}$
- Aids in storefront window installation
- Width: 273 mm

Silicones, Sealants & Tools

CAT. NO.

EF14C 6.3 mm diameter EF38C 9.5 mm diameter EF12C 12.7 mm diameter EF58C 16 mm diameter EF34C 19 mm diameter EF1C 25 mm diameter EF114C 32 mm diameter

DESCRIPTION

CRL Closed Cell Backer Rod

- Compatible with all cold-applied sealants
- Allows easy control of sealant application thickness
- Won't adhere to sealants; no bond breaker needed
- \bullet Becomes an integral part of the joint into which it is installed
- \cdot 30.5 m roll length







SBRR

CRL Backer Rod Roller

- Unique roller design that allows fast and easy installation of backer rod in joints from 6 mm to 25 mm
- · Controls proper depth to ensure uniformity
- Lightweight aluminium handle



1044017 5 mm x 9.5 mm 1044018 6.3 mm x 9.5 mm 1044021 11 mm x 12.5 mm 1044022 8 mm x 12.5 mm 1044025 8 mm x 25.4 mm 1044026 19 mm x 25.4 mm

CRL Sticker-Tite Self Sealing Closed Cell Sponge Rubber

- Self-sealing closed cell sponge rubber with adhesive on one side
- · Available in a variety of thicknesses and widths



98418X38BL Black 9.5 mm wide **98418X12BL** Black 12.7 mm wide **98418X34BL** Black 19 mm wide **98418X1BL** Black 25 mm wide

CRL Double Sided Foam Glazing Tape

- Excellent adhesion to wood, vinyl (rigid PVC), aluminium, and glass
- Superior resistance to weathering, oxidation, and UV exposure
- Meets AAMA 810.1 certification
- · Aggressive adhesive
- Service temperatures range from -40°C to 82°C
- Available in black, grey and white
- 3.2 mm thick, 30 m length

Setting Blocks & Shims ▼

CAT. NO.

DESCRIPTION



KK201 100 mm x 20 mm x 1 mm White KK202 100 mm x 20 mm x 2 mm Blue KK203 100 mm x 20 mm x 3 mm Red KK204 100 mm x 20 mm x 4 mm Yellow KK205 100 mm x 20 mm x 5 mm Green KK206 100 mm x 20 mm x 6 mm Black

KK221 100 mm x 22 mm x 1 mm White KK222 100 mm x 22 mm x 2 mm Blue KK223 100 mm x 22 mm x 3 mm Red KK224 100 mm x 22 mm x 4 mm Yellow KK225 100 mm x 22 mm x 5 mm Green KK226 100 mm x 22 mm x 6 mm Black

KK241 100 mm x 24 mm x 1 mm White **KK242** 100 mm x 24 mm x 2 mm Blue **KK243** 100 mm x 24 mm x 3 mm Red **KK244** 100 mm x 24 mm x 4 mm Yellow **KK245** 100 mm x 24 mm x 5 mm Green **KK246** 100 mm x 24 mm x 6 mm Black

CRL Plastic Glazing Blocks

- Colour coded for easy selection by size
- Spacers
- Polypropylene material is extremely durable
- 1,000 of one size per box











KH802 80 mm x 8 mm x 2 mm Red KH803 80 mm x 8 mm x 3 mm Green KH804 80 mm x 8 mm x 4 mm Yellow KH805 80 mm x 8 mm x 5 mm Blue KH806 80 mm x 8 mm x 6 mm Black

KH202 80 mm x 20 mm x 2 mm Red **KH203** 80 mm x 20 mm x 3 mm Green **KH204** 80 mm x 20 mm x 4 mm Yellow **KH205** 80 mm x 20 mm x 5 mm Blue **KH206** 80 mm x 20 mm x 6 mm Black

KH221 80 mm x 22 mm x 1 mm Natural **KH222** 80 mm x 22 mm x 2 mm Red **KH223** 80 mm x 22 mm x 3 mm Green **KH224** 80 mm x 22 mm x 4 mm Yellow **KH225** 80 mm x 22 mm x 5 mm Blue **KH226** 80 mm x 22 mm x 6 mm Black

KH241 80 mm x 24 mm x 1 mm Natural **KH242** 80 mm x 24 mm x 2 mm Red **KH243** 80 mm x 24 mm x 3 mm Green **KH244** 80 mm x 24 mm x 4 mm Yellow **KH245** 80 mm x 24 mm x 5 mm Blue **KH246** 80 mm x 24 mm x 6 mm Black

KH302 80 mm x 30 mm x 2 mm Red **KH303** 80 mm x 30 mm x 3 mm Green **KH304** 80 mm x 30 mm x 4 mm Yellow **KH305** 80 mm x 30 mm x 5 mm Blue **KH306** 80 mm x 30 mm x 6 mm Black

CRL Wood Glazing Blocks

- Spacer blocks of impregnated wood
- 100 of one size per box

Silicones, Sealants & Tools

CAT. NO.

DESCRIPTION

CRL Neoprene Setting Blocks

• Special sizes and hardness available

• 100, 1,000 or 5,000 per package

• 80 durometer hardness

 \bullet The preferred method for centering and cushioning glass



SB586 25.4 mm x 12 mm x 10 mm

SB569 51 mm x 6 mm x 1.6 mm **SB568** 51 mm x 6 mm x 3 mm

SB567 51 mm x 6 mm x 6 mm

SB560 51 mm x 10 mm x 3 mm

SB559 51 mm x 10 mm x 4.8 mm **SB566** 51 mm x 10 mm x 6 mm

SB561 51 mm x 12 mm x 1.6 mm

SB562 51 mm x 12 mm x 3 mm

SB563 51 mm x 12 mm x 6 mm

 $\textbf{SB564}\,51\,\text{mm}\,x\,12\,\text{mm}\,x\,10\,\text{mm}$

SB565 51 mm x 12 mm x 12 mm

SB534SP 51 mm x 19 mm x 1.6 mm

SB582 51 mm x 22 mm x 4.8 mm

SB587 51 mm x 25 mm x 1.6 mm

SB583 51 mm x 25 mm x 3 mm

SB584 51 mm x 25 mm x 6 mm

 $\textbf{SB585} \, 51 \, \text{mm} \, \text{x} \, 25 \, \text{mm} \, \text{x} \, 10 \, \text{mm}$

SB596 102 mm x 6 mm x 1.6 mm

SB570 102 mm x 6 mm x 3 mm

SB572 102 mm x 10 mm x 6 mm

SB571 102 mm x 11 mm x 4.8 mm

SB578 102 mm x 12 mm x 1.6 mm

SB580 102 mm x 12 mm x 6 mm

SB581 102 mm x 12 mm x 12 mm

SB579 102 mm x 13 mm x 3 mm

SB573 102 mm x 16 mm x 6 mm

SB574 102 mm x 19 mm x 3 mm

SB575 102 mm x 19 mm x 6 mm

SB589 102 mm x 22 mm x 4.8 mm **SB588** 102 mm x 22 mm x 6 mm

SB576 102 mm x 25 mm x 3 mm

SB577 102 mm x 25 mm x 6 mm

SB590 102 mm x 28.5 mm x 1.6 mm

 $\textbf{SB591}\,102\,\text{mm}\,x\,28.5\,\text{mm}\,x\,3\,\text{mm}$

 $SB592 102 \, mm \, x \, 28.5 \, mm \, x \, 6 \, mm$

SB593 102 mm x 28.5 mm x 10 mm

SB594 102 mm x 28.5 mm x 12 mm

SB595 102 mm x 28.5 mm x 16 mm



0737 3 mm Thick **0738** 4 mm Thick

0739 5 mm Thick

CRL Setting Blocks

- Sold by the kilo
- Made of plastic
- 10 mm wide x 30 mm long

Silicones, Sealants & Tools



CAT. NO.

PSB0401mm x 6 mm x 50 mm

PSB080 2 mm x 6 mm x 50 mm

PSB125 3 mm x 6 mm x 50 mm **PSB156** 4 mm x 6 mm x 50 mm

PSB250 6 mm x 6 mm x 50 mm

PSB375 9 mm x 6 mm x 50 mm

DESCRIPTION

CRL Clear Plastic Setting Blocks

- Barely visible blocks are great for use in shower installations
- 80±5 durometer hardness
- Widely used in frameless shower installations



BWCS8

Case of 288

CRL Plastic Shims

- New technology in tapered shims
- Snaps four times easier and cleaner than traditional wood
- \cdot 35% better load support than traditional wood



KRS16

1.6 mm x 89 mm

KRS26

1.6 mm x 105 mm

CRL Shimstack Shims

- \bullet Adjustable in thickness and length with just a snap
- Installation tab makes insertion easy
- \bullet Individual shims snap off for the perfect thickness and length every time
- \bullet Choose the desired thickness from 1.5 mm to 25.4 mm



PHS6

Blue 1.6 mm

PHS8 Red 3.2 mm

PHS4

Black 6 mm

CRL Plastic Horseshoe Shims 51 mm

- · Colour coded for convenience
- Simplifies all levelling requirements • Packed in convenient sleeves and tubs
- Economical
- Three standard lengths



PHS26

Blue 1.6 mm

PHS28

Red 3.2 mm

PHS24

Black 6 mm

CRL Plastic Horseshoe Shims 76 mm

- Colour coded for convenience
- Simplifies all levelling requirements • Packed in convenient sleeves and tubs
- Economical
- ${\color{red} \bullet} \ {\color{blue} Three standard lengths}$



PHS16

Blue 1.6 mm

PHS18

Red 3.2 mm

PHS14 Black 6 mm

CRL Plastic Horseshoe Shims 89 mm

- Colour coded for convenience
- Simplifies all levelling requirements • Packed in convenient sleeves and tubs
- Economical
- Three standard lengths



28

AHS66 16 mm

AHS68 3.2 mm

AHS64 6.3 mm

Aluminium Horseshoe Shims 76 mm

- $\bullet \ For \ use \ when \ installation \ of \ plastic \ shims \ is \ restricted \ by \ building \ codes$
- · Won't compress under heavy aluminium base shoe
- 6061-T6 aluminium alloy

Tapes

CAT. NO.

DESCRIPTION



71024R1

4.7 mm thickness, 12.7 mm width

71024G1

Black / Bronze

71024R1 Aluminium

6 mm thickness, 12.7 mm width

71029D1Black Bronze

71029G1

Aluminium

CRL Tremco® 440 Butyl Architectural Tape

- Superior weather resistance
- 100% solids content
- Forms a watertight seal to prevent water infiltration
- · Highly adhesive
- Adaptable to many different types of glazing systems
- 7.6 m roll length



Length 30.5 m, thickness 3 mm

74418X14BL 6 mm width

74418X1BL 25 mm width

74418X38BL 10 mm width

74418X112BL 38 mm width **74418X2BL**

74418X12BL 12 mm width

51 mm width

74418X34BL 19 mm width

Length 15.2 m, thickness 6.4 mm

74814X12BL 12 mm width 74814X34BL **74814X112BL** 38 mm width **74814X2BI**

51 mm width

19 mm width **74814X1BL**25 mm width

CRL Black Single Sided Foam Glazing Tape

- \bullet Excellent adhesion to wood, vinyl (rigid PVC), aluminium, and glass
- \bullet Superior resistance to weathering, oxidation, and UV exposure
- Meets AAMA 810.1 certification
- · Aggressive adhesive
- ${}^{\bullet}$ Service temperature range from -40 ${}^{\circ}$ C to 82 ${}^{\circ}$ C



3802 Clear

25 mm

CRL Carton Sealing Tape

- $\bullet \ \mathsf{Pressure}\text{-}\mathsf{sensitive}, \mathsf{premium}\ \mathsf{grade}\ \mathsf{polypropylene}\ \mathsf{film}$
- \bullet Extra sticky for ease of application
- The high tensile strength will help keep packages together when subjected to even the most abusive handling



 40312
 403112

 12.7 mm
 38 mm

 40334
 4032

 19 mm
 51 mm

 4031
 4033

CRL Multi-Purpose Masking Tape

- Economical with hundreds of uses
- Six convenient widthsHigh quality adhesive
- 55 m roll length
- 55 m roll length



V63W 6 mm wide x 3 mm thick V64W 6 mm wide x 4 mm thick V93W 9 mm wide x 3 mm thick

76.2 mm

V94W 9 mm wide x 4 mm thick V122W 12 mm wide x 25 mm thick

V123W 12 mm wide x 3 mm thick **V124W** 12 mm wide x 4 mm thick **V125W** 12 mm wide x 5 mm thick

CRL Glazing Tape

- Self-adhesive polyethylene
- White
- Also available in black
- \cdot Sold by the 2 m roll





CRL offers a complete range of Mirror Products, Mastics and Adhesives all at fantastic prices.

We are the one-stop-shop for all your bathroom hardware needs.

CRL evergrip[™] Adhesives **▼**

CAT. NO.

EG310

Best Seller

DESCRIPTION

CRL eg310 evergrip™ Mirror Adhesive

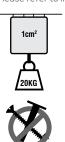
- Extra fast grab mirror adhesive
- Extra strong holding capacity
- Fast curing, with skin formation in about five minutes
- · Adhesion to almost all surfaces
- · Low VOC, solvent free, low odour
- Recommended to be used with CRL mirror mounting tapes- see page 39 Please refer to instruction guidelines, see crlaurence.co.uk



EG310ULTRA White Colour

CRL eg310ULTRA Complete Adhesive

- MS polymer based
- Super-fast bonding of mirrors, glass, wood, composite panels, and metal, to a range of substrates
- Neutral curing and odourless
- Cures with atmospheric moisture
- Free of silicone and isocyanides
- 1cm² has a 20 kg holding capacity
- 290 ml cartridge
- Recommended to be used with CRL mirror mounting tapes- see page 39 Please refer to instruction guidelines, see crlaurence.co.uk



Features Exceptionally High Levels Of Adhesion And Instant Grab

Mirror Adhesives and Mastics ▼

CAT. NO.

DESCRIPTION



EGMSF1X White Colour

CRL MS Polymer Mirror Fix

- \bullet High quality professional mirror and painted glass adhesive developed with MS Polymer hybrid technology
- $\bullet \, \mathsf{Adheres} \, \mathsf{without} \, \mathsf{the} \, \mathsf{use} \, \mathsf{of} \, \mathsf{primer} \, \mathsf{to} \, \mathsf{most} \, \mathsf{non-porous} \, \mathsf{substrates} \,$
- Free of isocyanates, solvents, silicones and plasticiser
- No shrinkage
- UV, water, weather and mould resistant
- $\bullet \, \mathsf{Mirrors} \, \mathsf{should} \, \mathsf{be} \, \mathsf{mechanically} \, \mathsf{supported} \, \mathsf{while} \, \mathsf{the} \, \mathsf{adhesive} \, \mathsf{is} \, \mathsf{curing}$
- 290 ml cartridge
- 12 per case

GN100E

Tan Colour

CRL Gunther Ultra/Bond Mastic

- Fast permanent bond
- Will compress to 0.8 mm for mirror overlays
- Can build up to 19 mm for uneven surfaces
- 299 ml cartridge



GN4

CRL Gunther Seal-Kwik Mirror Edge Sealant

- Protects mirror edges from "black edge"
- Easy application with sponge-dauber top
- Built-in applicator top
- Dries clear, and will not yellow or crack with age
- 118 ml cartridge



Mirror Mounting Sets ▼



CAT. NO.

P19ED08

0.8 m² Mirror Surface

P19ED16

1.6 m² Mirror Surface

P19ED26

2.6 m² Mirror Surface


DESCRIPTION


CRL ED Series Mirror Mounting Set

- Press button mirror mounting set including eccentric discs, press buttons, mirror plates, self-adhesive pads, screws, and wall plugs
- Easy installation
- Fixings hidden from sight
- Suitable for mirror surfaces up to 0.8 m², 1.6 m², and 2.6 m²
- Suitable for wet rooms

Each set includes: P19ED08/P19ED16: 2 each eccentric discs, 2 each press buttons, 2 each mirror plates. P19ED26: 3 each eccentric discs, 2 each press buttons, 3 each mirror plates.







P19EM08

0.8 m² Mirror Surface

P19EM16

1.6 m² Mirror Surface


P19EM26


2.6 m² Mirror Surface


CRL EM Series Mirror Mounting Set

- Magnet mirror mounting set including eccentric discs, mirror-adhesive magnets, mirror plates, self-adhesive pads, screws, and wall plugs
- Easy installation
- Fixings hidden from sight
- \bullet Suitable for mirror surfaces up to 0.8 m^2 , 1.6 m^2 , and 2.6 m^2
- $\hbox{-}\, {\sf Suitable}\, {\sf for}\, {\sf wet}\, {\sf rooms}$

Each set includes: P19EM08/P19EM16: 2 each eccentric discs, 2 each mirror-adhesive magnets, 2 each mirror plates. P19EM26: 3 each eccentric discs, 2 each mirror-adhesive magnets, 3 each mirror plates.







P19EM08 F

Freephone: 00 800 0421 6144

t: +44 (0) 1706 863 600

e: crl@crlaurence.co.uk

w: crlaurence.co.uk

CAT. NO.

P19LD08

0.8 m² Mirror Surface

P19LD16

1.6 m² Mirror Surface

P19LD26

2.6 m² Mirror Surface

DESCRIPTION

CRL LD Series Mirror Mounting Set

- Simple mirror mounting bracket set including press buttons, mounting brackets, mirror plates, self-adhesive pads, screws, washers, and wall plugs
- Easy installation
- Fixings hidden from sight
- \bullet Suitable for mirror surfaces up to 0.8 m^2 , 1.6 m^2 , and 2.6 m^2
- Suitable for wet rooms

Each set includes: P19LD08/P19LD16: 2 each mounting brackets, 2 each mirror plates, 2 each press buttons. P19LD26: 3 each mounting brackets, 3 each mirror plates, 2 each press buttons.









2MT24 610 mm

2MT36

915 mm

2MT48 1,220 mm

CRL White Woven Category II Mirror Backing

- Keeps glass fragments together should mirror accidentally break reducing the chance of personal injury
- Ready to use and easy-to-apply



100 m Roll

21051A 200 mm **21051** 300 mm

21052 450 mm

21053 604 mm

250 m Roll

21056A 770 mm

21058B 650 mm

21058A 914 mm

21060A 1,220 mm

CRL Mirabac Polypropylene Mirror Backing

- Keeps glass fragments together should mirror accidentally break reducing the chance of personal injury
- Ready to use and easy-to-apply
- Tested to BS EN 12600
- 60 Micron

Tested to BS EN 12600



2108600

600 mm x 45 m Standard - 30 Micron

2108600A

600 mm x 45 m Premium - 40 Micron

2108750

750 mm x 45 m Premium - 40 Micron

CRL Aluminium Tape with Liner

 \bullet Protects the back of the mirror against moisture ingress

CAT. NO.

71529MP 150 mm x 290 mm

73081MP 300 mm x 810 mm

• Made in Europe 74045MP 400 mm x 450 mm

75053MP 500 mm x 530 mm

73025MP 300 mm x 250 mm

75077MP 500 mm x 770 mm

750105MP 500 mm x 1,050 mm

750149MP 500 mm x 1,490 mm

76029MP 600 mm x 290 mm

77089MP 700 mm x 890 mm

77097MP 700 mm x 970 mm

770105MP 700 mm x 1,050 mm

770109MP 700 mm x 1,090 mm

770121MP 700mm x 1,210 mm

770129MP 700 mm x 1,290 mm

770141MP 700 mm x 1,410 mm

770149MP 700 mm x 1,490 mm

770161MP 700 mm x 1.610 mm

770169MP 700 mm x 1,690 mm

770181MP 700 mm x 1,810 mm

770193MP 700 mm x 1,930 mm

770197MP 700 mm x 1,970 mm

770213MP 700 mm x 2,130 mm

770225MP 700 mm x 2,250 mm

770233MP 700 mm x 2.330 mm

770237MP 700 mm x 2,370 mm

770249MP 700 mm x 2,490 mm

DESCRIPTION

CRL Heated Mirror Pads

- Prevents mirror misting
- Simple installation
- · Applied to back of mirror
- 240 Volts

MORE SIZES THAN EVER BEFORE



 ϵ

High Performance

With over 100,000 square foot of storage space we are able to despatch your orders quicker than ever.


Orders are shipped daily from the CRL Warehouse via our trusted carriers. Orders are generally received next day. See our service and shipping information on page 201 or at www.crlaurence.co.uk

Mirror Fixings ▼

MORE FINISHES AVAILABLE

CAT. NO.

DESCRIPTION



D645BA Bright Anodised

D645A Satin Anodised

D645P Polished

D645GA Gold Anodised

D645BGA Bright Gold Anodised

D645BL Black

D645BN Brushed Nickel


D645W White

D645BRZ Bronze

D645DBA Dipped Bright Anodised

CRL Deep Nose Aluminium J-Bar for Mirror

- Punched and slotted for easier installation
- 3.66 m stock lengths



D636BA Bright Anodised

D636A Satin Anodised

D636P Polished

D636GA Gold Anodised

D636BGA Bright Gold Anodised

D636BL Black

22 mm D636BN Brushed Nickel

D636W White

D636BRZ Bronze

D636DBA Dipped Bright Anodised

D636DBGA Dipped Bright Gold Anodised




S625A Satin Anodised

S625BGA Bright Gold Anodised S625BN Brushed Nickel

CRL Standard Aluminium J-Bar for Mirror

- Punched and slotted for easier installation
- 3.66 m stock lengths

CRL 16 mm Flat Face Mirror Edge Moulding S625BA Bright Anodised • 3.66 m stock lengths



D1627BA Bright Anodised **D1627A** Satin Anodised

D1627BGA Bright Gold Anodised

D1627BL Black

D1627BN Brushed Nickel

D1627BRZ Bronze

CRL 13 mm Aluminium Angle Extrusion

• 3.66 m stock lengths

19 mm


CAT. NO.

D1628BA Bright Anodised
D1628A Satin Anodised
D1628GA Gold Anodised
D1628BGA Bright Gold Anodised
D1628BN Brushed Nickel
D1628BRZ Bronze

DESCRIPTION

CRL 19 mm Aluminium Angle Extrusion

• 3.66 m stock lengths



D1634BA Bright Anodised
D1634A Satin Anodised
D1634BGA Bright Gold Anodised

D1634BGA Bright Gold Anodised
D1634BN Brushed Nickel

D1634BRZ Bronze

CRL 25 mm Aluminium Angle Extrusion

• 3.66 m stock lengths



DV2414BA Bright Anodised DV2414A Satin Anodised

CRL Aluminium Flat Bar Extrusion

• 3.66 m stock lengths






D901BA Bright Anodised
D901A Satin Anodised
D901P Polished
D901BGA Bright Gold Anodised
D901BRZ Bronze

CRL Aluminium Divider Bar


• 3.66 m stock lengths



L902BA Bright Anodised
L902A Satin Anodised
L902P Polished
L902BGA Bright Gold Anodised
L902BN Brushed Nickel
L902BRZ Bronze

CRL Deep Aluminium Face L-Bar Extrusion


• 3.66 m stock lengths



L502BA Bright Anodised
L502A Satin Anodised
L502P Polished
L502GA Gold Anodised
L502BGA Bright Gold Anodised
L502BN Brushed Nickel

CRL Aluminium Face L-Bar Extrusion

• 3.66 m stock lengths



H14A Satin Anodised **H14DU** Duranodic Bronze

L502BRZ Bronze

CRL H-Bar Channel

- For 6 mm thick glass
- 3.66 m stock lengths

CAT. NO.

DESCRIPTION

CRL213234 19 mm wide

CRL 0.8 mm Thick White All-Purpose Foam Mounting Tape

- · Highly adhesive and flexible
- Conforms to a wide variety of surfaces
- Just peel and apply
- Excellent for mirrors, glass, metals, plastics and other surfaces
- · Ideal for use in combination with mirror adhesive
- 66 m length



CRL211612 12.5 mm wide CRL211634 19 mm wide CRL21161 25 mm wide

CRL 1.6 mm Thick White All-Purpose Foam Mounting Tape

- $\hbox{\bf \cdot Highly adhesive and flexible}\\$
- \bullet Conforms to a wide variety of surfaces
- Just peel and apply
- \bullet Excellent for mirrors, glass, metals, plastics and other surfaces
- \bullet Ideal for use in combination with mirror adhesive
- · 33 m length



CRL210812 12.5 mm wide **CRL210834** 19 mm wide **CRL21081** 25 mm wide

${\bf CRL\,3\,mm\,Thick\,White\,All-Purpose\,Foam\,Mounting\,Tape}$

- · Highly adhesive and flexible
- Conforms to a wide variety of surfaces
- Just peel and apply
- Excellent for mirrors, glass, metals, plastics and other surfaces
- Ideal for use in combination with mirror adhesive
- •33 m length



AT0201436 Thickness: 0.5 mm AT0401436

Thickness:1mm

CRL Transparent Acrylic Hi-Bond Adhesive Tape

- ${\color{red} \bullet} \, \mathsf{Speciality} \, \mathsf{tapes} \, \mathsf{for} \, \mathsf{the} \, \mathsf{fabrication} \, \mathsf{of} \, \mathsf{shower} \, \mathsf{enclosures}$
- Excellent for use with clear polycarbonates, seals, and wipes
- $\bullet \ Instant \ pressure \ sensitive \ bonding; full \ strength \ in \ 72 \ hours$
- Transparent water clear colour choice
- 6 mm width, 11 m length
- 36 rolls per case



655 Set of 4 Clips 50655B Bulk carton of 50 sets

CRL E-Z Mount Mirror Clip Sets

- \bullet Our best-selling mirror clip sets are the fast and secure way to hang mirrors
- Made of nickel plated steel
- Upper clips have unique, spring loaded flanges. Just expand the clips during installation, it's quick and easy!
- Lower clips always remain stationary and have a 7.9 mm channel space. These clips are not spring-loaded, and are designed to carry the mirror's weight
- For 4 mm and 6 mm glass



1627A 4 mm - 10 Packs of 4 Clips **1627C** 4 mm - 10 Packs of 6 Clips **1627** 6 mm - 10 Packs of 4 Clips **1627B** 6 mm - 10 Packs of 6 Clips

CRL Chrome Clips for Mirrors

- Chrome material
- 1627 & 1627A include 2 Top and 2 Bottom Clips
- 1627B & 1627C include 2 Fixed 4 Sliding Clips
- 4 mm and 6 mm sizes available



350L38
For 10 mm mirrors
350L12
For 12 mm mirrors

CRL Felt-Lined Clip for Mirrors

- Felt lined to prevent chipping
- 20 gauage steel
- Nickel plated

	CAT. NO.	DESCRIPTION
	8W	CRL Felt-Lined Metal 'L' Clip for Mirrors • Felt lined to prevent chipping • 16 gauge steel • Length: 19 mm • Nickel plated
The same of the sa	MC02CH Chrome MC02BN Brushed Nickel	CRL Round Mirror Clip Set • Supplied with 8 mm x 32 mm wood screws and anchors • 19 mm diameter clips for use with 6 mm mirror • 4 clips per set
	16351	CRL Klick-Klack Clips • Superbly moulded, all plastic mirror fixing system • Supplied as a set of 4 clips, comprising 2 slide locking top clips and 2 strong base clips • For 3 mm to 6 mm glass
	EUFMZ	CRL European Flush Mount Bracket Interlocking brackets to create a lift off mounting 37 mm x 35 mm Zinc plated 100 per Pack (50 Pairs) Fixing screws not included
	SDB18 3 mm hole size SDB316 4.7 mm hole size SDB14 6 mm hole size SDB38 10 mm hole size	CRL Super Tip Drill Bit • Especially suited for drilling granite, marble, and tile • Designed for hammer or rotary drills only
	1414	CRL Vinyl Protective Sleeve for Screws Protects screw holes in mirror from damage Prevents mirror edges from chipping Black in colour
411120	1630 19 mm 1630A 25 mm 1631 32 mm 1631A 38 mm 1631A1 50 mm 1632 Grommet	CRL Chrome Plated Dome Heads No 8 Gauge Chrome finish, steel construction Sold per pack of 200 Mirror spacer grommet black rubber top hat type to take no. 8 Gauge screws
	PLXR13 330 mm diameter PLXR18 457 mm diameter PLXR26 660 mm diameter PLXR30 762 mm diameter PLXR36 915 mm diameter PLXR48 1,220 mm diameter	CRL Circular Heavy-Duty Clear Plexiglas Convex Mirror Improves safety and reduces accidents Discourages shoplifting For indoor or outdoor use Includes edge trim to protect mirror Go degree wide angle viewing Arm included





Cleaning and Surface Protection

CAT. NO.

DESCRIPTION



1702L

CRL Own Label Glass Cleaner

- An easy way to promote your company
- $\hbox{\small \bullet Non-smear, fast acting}$
- $\hbox{\bf \cdot} \, \mathsf{Spray-on} \, \mathsf{wipe-off}, \, \mathsf{brilliant} \, \mathsf{finish} \,$
- 660 ml can
- Call to discuss your requirements

PROMOTE YOUR BUSINESS-All we need is your company logo





1705

5 litres

1706

25 litres

1708 Dispenser bottle

CRL Glass-Brite Concentrated Liquid Glass Cleaner

• Glass-brite concentrated liquid glass cleaner for hand use or

CRL Hand Trigger Spray Dispenser Bottle

• The easiest and most economical way to use concentrated glass cleaner and other dispensable liquids



EUCRL7528

CRL Cleaner and Degreaser

- Contains no ozone depleting chemicals
- Evaporates quickly
- Cleans surfaces for UV adhesives
- · Removes all traces of grease and oils and leaves no residue
- · Big 660 ml cans



WSR1

CRL Bio-Clean Water Stain Remover

- Effectively removes water and mineral stains, lime scale, calcium, soap scum, oxidation, rust, tree sap, paint overspray, mould, tarnish, salt spray, and mildew from glass and other surfaces
- Works great on: shower doors, windows, glass surfaces, tile, fiberglass, windshields, chrome, porcelain, Corian®, anodised brass and aluminium, stainless steel, and hard vinyl
- · Removes stage one corrosion quickly



DB21

CRL Plastic Spray Dispenser Bottle

- · Ideal for applying CRL diamond tool coolant to drills to keep them cool
- Easy-pull trigger
- · High-volume output
- Lasts longer than regular sprayers
- · Adjustable flow nozzle

Cleaning and Surface Protection

CAT. NO.

BX15 1Box

1550 6 Boxes

Best Seller

DESCRIPTION

CRL Lint Free Glass Wipes

- Strong, four-ply white paper wipes are virtually lint-free
 Reinforced nylon scrim in both directions so they work great wet or dry
 Six of these pop-up boxes are in each case of 1550
- Convenient pop-up dispenser box



26503

CRL Papertowels, 2-ply, Blue

- Extremely absorbent and lint free
- 1,000 sheets per roll, 36 cm x 21.5 cm
- Pack of 2 rolls





1714A

CRL Monster Roll White 2-ply Industrial Wipes

- Sold per roll of 875 wipes
- 270 mm x 350 mm wipe size • Perforated for easy tear-off



MFW12

CRL Micro Fibre Wipes

- Streak free cleaning on windows and mirrors
- Washable up to 500 times
- 406 mm x 406 mm size
- Packed two per poly bag with a hanger hook so you can also offer them for resale to your customers




Z100 Extra Fine **Z200** Fine

Z300 Medium

Z400 Coarse

CRL Steel Wool

- Comes in four high quality grades from extra fine to coarse
- Also includes a handy chart to show which grade is best for every cleaning job
- Packed in economical packs of 16 pads per pack




Hydrophobic Surface Protection System for Glass

CRL brings to the market a new surface protection system specifically designed to protect both Glass and Stainless Steel. 6K by CRL is a two-step surface protection treatment with a 3 year protection lifespan.

Features

- Two Stage Process
- Nano-Technology
- 3 Year Protection Lifespan
- Non-Toxic

- UV Stable
- Conforms to EN 45001
- Abrasion Resistance
- Long Lasting Coverage



Treated with 6K

Ideal for Shower Screens

Cleaning and Surface Protection

Benefits of 6K



2 stage process



Non irritant



UV stable for long life



Large coverage



Abrasion resistant



Hydrophobic protection



Permanent bond

CAT. NO.



DESCRIPTION

CRL 6K Hydrophobic Surface Protection System for Glass and Stainless Steel

- · Stage one Pre-clean
- Non-irritant
- UV stable for long life
- Abrasion resistant
- Hydrophobic protection
- Recommended for use with Pre-Clean Cloth (red)



6K6010 100 ml 6K6025 250 ml 6K6050 500 ml 6K6100 1 Litre

CRL 6K Hydrophobic Surface Protection System for Glass and Stainless Steel

- · Stage two Protect
- Non-irritant
- UV stable for long life
- Abrasion resistant
- Hydrophobic protection
- Recommended for use with Protect Cloth (blue)



PCCLOTH Red - Pre clean

CRL Pre-Clean Cloth for the 6K Hydrophobic Surface Protection System

• To be used with CRL6K Pre-clean products



6KCLOTH Blue - Protect

CRL Protect Cloth for the 6K Hydrophobic Surface Protection System

 ${f \cdot}$ To be used with CRL6K Protect products



AC6050 500 ml

CRL 6K Aftercare Glass Cleaner

- Non-silicone based glass cleaner
- Leaves glass clear and smear-free
- Ideal for shower screens

Cleaning and Surface Protection

Benefits of Easi-Clean



2 stage process



Non irritant



UV stable for long life



Large coverage



Abrasion resistant



Hydrophobic protection



Permanent bond

CAT. NO.

DESCRIPTION



CRL Easi-Clean Deep Cleaner for Sandblasted Glass

- · Stage one Deep Clean
- Thoroughly cleans sandblasted glass for the protection stage
- · Ideal for sandblasted glass
- Recommended for use with the CRL Deep cleaning cloth (yellow)
- Dries streak-free



CRL Easi-Clean Glass Protector for Sandblasted Glass

- · Stage two Protect
- 3 year protection lifespan
- Ideal for sandblasted glass
- · Nano-technology
- · Long lasting wide coverage



ECSBDCCLOTH

Yellow - Deep clean

CRL Deep Clean Cloth for the Easi-Clean Surface **Protection System for Sandblasted Glass**

• To be used with ECSBDC660 Deep Clean



CRL Protect Cloth for the Easi-Clean Surface **Protection System for Sandblasted Glass**

• To be used with ECSBP100 & ECSBP050 Protect





Water does not "bead" on glass. Dirt sticks to water that dries on the glass and leaves stains.



TREATED GLASS Water "beads" up on sealed, polished glass and easily runs off, taking any dirt with it.

TPC16 475 ml

TPC5GL

18.93 litres

CRL TPC Surface Protector

- Transparent polymer coating
- · Water, soil, and stain repellent
- Protects glass and many other surfaces
- Clear coating guards against the adhesion and build-up of dirt, grime, mould, mildew, rust and mineral deposits
- Suitable for clear and sandblasted glass surfaces

Squeegees *

SQUEEGEES WORK BETTER WITH CRL 6K



CAT. NO.

DESCRIPTION



CRL Chrome Deluxe Shower Squeegee

- Includes vacuum cup hook that requires no drilling
- Chrome handle with 254 mm wide grey blade



SQWC1 White / Chrome **SQBC1** Black / Chrome

CRL Superior Squeegee with Chrome Cap

- Wipes water spots from glass, tile and marble surfaces
- 254 mm blade in a 203 mm handle



SP408 203 mm **SP412** 305 mm

CRL Rubber Squeegee

- Thick rubber blade
- Sturdy steel handle
- · Ideal for removing excess moisture and bubbles from window film



26573

CRL Replacement Wiper Blade

- Rubber blade
- \cdot 350 mm long blade



CCS1

CRL Crystal Clear Squeegee

- $\bullet \ {\it Crystal clear appearance blends beautifully with glass}$
- \bullet Helps prevent accumulation of mildew, and eliminates water spots when used after each shower
- Includes strong suction cup holder for handy storage
- Stainless steel blade holder with 254 mm rubber blade



At CRL, we offer over 50,000 products, our range of core glazing accessories provide excellent value for your business needs.

Our range includes putty knives, razor blades and cutting knives as well as a wide range of glazing accessories. We are the one-stop-shop for all your glazing tool needs.

Knives ▼

CAT. NO.

DESCRIPTION

HW033 38 mm flexible

HW034 51 mm flexible

HW035 76 mm flexible HW036 102 mm flexible **CRL Putty Knives** • Large soft-grip handle

- Flexible or stiff high carbon steel blade
- Several blade widths to choose from





HW048

CRL 8-In-1 Painter's Tool

- Multi purpose tool
- Comfort grip handle
- · 232 mm long



Lead Putty Knife

- Forged steel blade 210 mm long



23601

Stiff Putty Knife

- Stiff blade
- Continuous blade
- 205 mm long



2360328

Stiff Putty Knife

- Continuous blade
- 205 mm long

4203

CRL Red Devil® 38 mm Stiff Knife

- Solvent-resistant black nylon handle
- · High-carbon steel blade



	CAT. NO.	DESCRIPTION
	2CH114	CRL Russell® 32 mm Putty Chisel • Quality high grade steel chisel • Laminated wood handle
Aed Berd 🕏 🕗	4231	CRL Red Devil® 32 mm Putty Chisel • Precision beveled chisel edge • Heavy-duty steel blade
Rad Devol C	4243	CRL Red Devil® 32 mm Bent Knife • Solvent-resistant black nylon handle • High carbon steel blade
	0702	CRL Putty Knife • High quality putty knife • 110 mm long
	0704	CRL 3110 Putty Knife Chisel • Made from high-grade carbon steel for strength and longevity • 210 mm long
6 0 0	0705	CRL 3130 Hacking Knife • Extra-strong carbon steel blade • Heavy-duty triple rivet leather handle
0 0 0	40210	CRL Hyde Hacking Knife Carbon steel blade Comfortable oak leather handle

Cutting Knives ▼

CAT. NO.

DESCRIPTION

L2K

CRL Olfa® Heavy-Duty Retractable Blade Knife

- · All-purpose knife
- Comfortable rubber grip
- Locking thumb screw to adjust blade length
- Uses replacement blades LB10B, LB50B and LS0L

O COMPLET

H1K

CRL Olfa® Super Heavy-Duty Retractable Blade Knife

- Comfortable rubber grip
- · Large 25.4 mm wide blade



82L

CRL Heavy-Duty Retractable Blade Utility Knife

- Safety orange colour
- Industrial quality
- Supplied with three blades



99

${\bf CRL\ Stanley}^{\circ}\ {\bf Heavy-Duty\ Retractable\ Blade\ Utility\ Knife}$

- ${\color{red} \bullet \, } \text{Industrial quality}$
- Retractable blade
- Features a five-position slide and heavy-duty metal body



Replacement Cutting Knife Blades ▼

CAT. NO.

DESCRIPTION

14171

CRL Stanley® Type Utility Knife Blades

- Fits CRL heavy-duty rectractable blade knife 99
- · Sold per box of 100



1992C

CRL Heavy-Duty Utility Knife Blades

- Our best selling utility blades
- · Heavy-duty 0.6 mm thickness
- Handy slide-out dispenser of 100



LB50B

CRL Replacement Breakaway Blades

- Blades fit CRL Olfa® heavy-duty retractable blade knife L2K
- Width: 18 mm
- Pack quantity 50



HB5B

CRL Super Heavy-Duty Breakaway Blades

- \bullet Blades fit CRL retractable knives and other similar brands
- For use with H1K knife
- Large 25 mm wide blade
- 5 Blades per pack





There are even more products online...

At CRL we offer over 50,000 products, if you can't find what you're looking for in this brochure visit our website at **www.crlaurence.co.uk** or call us on **00 800 0421 6144**.

Razor Blades & Accessories >

CAT. NO.

DESCRIPTION

51S



CRL Single Edge Razor Blades

- Our most popular single edge blade
- Precision honed, surgical steel edges
- · Individually wrapped to protect the edge
- Multiple uses
- 100 per box

1409



Razor Blades

CRL Single Edge Razor Blades

- Compatible with 3223 holder and scraper
- Deliver durability along with an exact quality cut
- Each blade is individually wrapped to protect the edge
- 100 per box



117200

CRL Razor Blade Knife

- \bullet Compatible with our Cat. No. 51S & 1409 single edge razor blades
- Easy way to handle single edge razor blades



KKB12

Ideal for use with CAT. NO. 3223

CRL Heavy Duty Industrial Blades

- Compatible with our 3223 holder and scraper
- Single edge blades with side notches
- For use in paint scrapers and mat cutters
- •100 per box



3223

CRL Razor Blade Holder and Window Scraper

- \bullet Compatible with our Cat. No. 51S & 1409 single edge razor blades
- Safely holds all single edge metal razor blades
 Simple thumb slide to safely conceal blade when not in use

CAT. NO.

DESCRIPTION



RS65

CRL Razor Blade Holder and Scraper

- Compatible with 51S and KKB12 razor blades
- Safely holds single edge metal razor blades
- Comfortable handle for a sure grip



1419

CRL Red Devil Safety Scraper

• For use with 51S single edge razor blades

Push Points & Drivers ▼

CAT. NO.

DESCRIPTION

Retail display of

CRL Push Points

- Our most popular push points Packaged in convenient display boxes for over-the-counter sales
- Available in bulk, packages, or retail carded



PD9

CRL PD9 Diamond Point Driver

- ${\color{red} \bullet} \, \text{All metal design}$
- Drives 8 mm no.1 points
- Adjustable strike force



Pack of 5,000

Box of 45,000



CRL 8 mm Universal Diamond Points

- Stacked points are available in two package quantities
- Works with our PD9 driver

CAT. NO.

DESCRIPTION



FM075

CRL Fletcher Frame Master® Point Driver

- Quick loading reversible point magazine
- Uses 9.5 mm or 16 mm points
- · Adjustable strike force

FT898

9.5 mm

FT895 16 mm

For use with CAT. NO. FM075

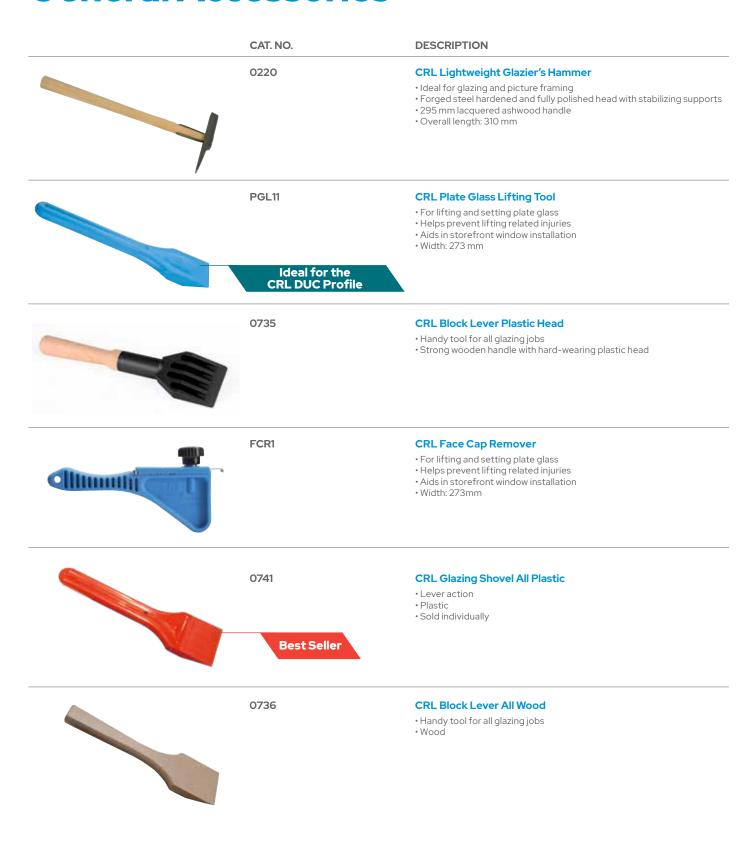
CRL Frame Master® Points

- Exclusively for the Frame Master® point driver
- Wax-free for a strong hold





General Accessories



CAT. NO.

KWX25 11.3 kg **KWX50** 22.7 kg **Best Seller**

DESCRIPTION

CRL Kwixset® Expanding Cement

- Suitable for exterior and interior applications Great for setting core mount stanchions for vertical posts
- Fast setting, will not shrink or crack when used as directed
- CRL recommends consulting with the glass fabricator prior to wet setting laminated tempered glass
- Easy to install



VR04 279 mm

VR17 432 mm

CRL Standard Vinyl Roller Tool

- Ideal for inserting all types of flat spline and roll-in gaskets
- Made from solid aluminium with a hard coat anodised finish
- Knurl diamond grip and a ball bearing wheel



VR10

CRL 280 mm Blue Handle Vinyl Roller Tool

- Aids in the insertion of glazing vinyls and gaskets in window assembles and heavy aluminium base shoe
- Knurl diamond grip and a ball bearing wheel



S5403

CRL Glass Cutter and Pencil Pouch

- Made from top-quality leather
- Handy accessory for everyday work
 Includes a strap for your tape measure or pliers



4050

CRL Scrape 'N' Pry Bar

- $\bullet \, \mathsf{Multi-purpose} \, \mathsf{tools} \, \mathsf{made} \, \mathsf{of} \, \mathsf{hardened}, \mathsf{tempered} \, \mathsf{steel} \,$
- Chisel ground edges



1M 1lb

2M 2lb

CRL Rubber Mallet

- Ideal for auto channel installations
- $\hbox{\bf \cdot} \ A vailable in 1 or 2 pound weights$



The easiest way to shop at CR Laurence

At criaurence.co.uk you have 24/7 access to thousands of quality products all just a few clicks away.

With instant access to pricing, stock availability and account information, ordering from CR Laurence has never been easier.

Our home page is regularly updated with the latest offers and newest products so you have the most up to date information at your fingertips.

It's easy to sign up for access to criaurence.co.uk but if you do need any assistance please call CRL Customer Services on 00 800 04216144.



Search our product database



Check pricing



Check stock availability



Order 24/7 at crlaurence.co.uk

Window Ventilators ▼

	CAT. NO.	DESCRIPTION	
Similar verification	1801	CRL Vent-A-Matic 121 mm Glass Aperture without Shutters 101 • Stormguard recommended Cat. No. 1801SG • Ideal for use in kitchens and bathrooms • Non electric window ventilator • Clear • No shutters • Aperture size 121 mm • Performance size 5,093 mm ²	
Same 13. Sample	1801SG	CRL Vent-A-Matic Stormguard SG5 • For use with Cat. No. 1801 & Cat. No. 1802 • Clear	
Simple VENTLAMATIC	1802	CRL Vent-A-Matic with Shutters • Ideal for use in kitchens and bathrooms • Non electric window ventilator • Clear • Control operated by a pull cord • Aperture size 121 mm • Performance size 5,093 mm ²	
Silmon Vanadagana	1802S	CRL Vent-a-Matic with Shutters and StormGuard C102S · Ideal for use in kitchens and bathrooms · Non electric window ventilator · Clear · Control operated by a pull cord · Aperture size 121 mm · Performance size 5,093 mm ²	
Sanari Vista Mark	1805	CRL Vent-A-Matic 162 mm Glass Aperture without Shutters 105 · Ideal for use in kitchens and bathrooms · Non electric window ventilator · Clear · No shutters · Aperture size 162 mm · Performance size 9,000 mm²	
Sanna Vertaura	1806	CRL Vent-A-Matic 162 mm Glass Aperture with Shutters 106 · Ideal for use in kitchens and bathrooms · Non electric window ventilator · Clear · Control operated by a pull cord · Aperture size 162 mm · Performance size 9,000 mm²	

-	1
Simon	- mac
1000	1

CAT. NO.

1806S

DESCRIPTION

CRL Vent-a-Matic 162 mm Glass Aperture with Shutters and StormGuard C106S

- $\bullet \, \text{This model comes complete with stormguard for exposed situations} \\$
- Ideal for use in kitchens and bathrooms
- · Non electric window ventilator
- Clear
- Control operated by a pull cord
- Aperture size 162 mm
- Performance size 9,000 mm²



1807L

CRL Vent-A-Matic Slimline 162 mm Glass Aperture with Shutters RXL

- Designed for sash or sliding windows
- · Non electric window ventilator
- Clear
- Control operated by a pull cord
- Aperture size 162 mm
- Performance size 9,000 mm²



1808

CRL Vent-A-Matic 162 mm Glass Aperture Static with StormGuard JG

- This model comes complete with stormguard for exposed situations
- Gas ventilator continuous air flow
- Square louvered design
- Clear
- Static ventilator
- Aperture size 162 mm
- Performance size 9,000 mm²



1809L

CRL Vent-A-Matic 219 mm Glass Aperture with Shutters SXL

- Stormguard recommended Cat. No. 1809SG
- Combats condensation
- \bullet For larger rooms; offices and hospitals
- Non electric window ventilator
- Clear
- Control operated by a pull cord
- Aperture size 219 mm
- Performance size 16,741 mm²



1809SG

CRL Vent-A-Matic Stormguard SG8

- For use with Cat. No. 1809L
- Clea



1810PBS

CRL Vent-A-Matic 159 mm Glass Aperture Static with Stormguard PBS

- $\bullet \, \text{This model comes complete with stormguard for exposed situations} \\$
- Gas ventilator
- Fits sash or sliding windows
- Non electric window ventilator
- Clear
- ${\color{red} \bullet} \, \mathsf{Static} \, \mathsf{ventilator}$
- Aperture size 159 mm
- Performance size 10,322 mm²

CAT. NO.

18110

DESCRIPTION

CRL Vent-A-Matic 159 mm Glass Aperture Static with Stormguard DGS/PBS

- This model comes complete with stormguard for exposed situations
- · Gas ventilator
- Fits any circular hole 160 mm to 200 mm
- Non electric window ventilator
- Clear
- Static ventilator
- Aperture size 159 mm
- Performance size 10,322 mm²

1812B



CRL Vent-A-Matic 162 mm Glass Aperture with StormGuard DGS106

- $\bullet \ This \ model \ comes \ complete \ with \ StormGuard \ for \ exposed \ situations$
- Controllable ventilator
- Hermetically sealed unit
- · Non electric window ventilator
- Clear
- Control operated by a pull cord
- Aperture size 162 mm
- Performance size 9,000 mm²

Suitable for double glazing up to 32 mm thick

1813B

CRL Vent-A-Matic 162 mm Glass Aperture Static with StormGuard DGS/JG

- $\bullet \, \text{This model comes complete with StormGuard for exposed situations} \\$
- · Controllable ventilator
- · Non electric window ventilator
- Clear
- Static ventilator
- Aperture size 162 mm
- Performance size 7,096 mm²

Suitable for double glazing up to 32 mm thick

1814



CRL Vent-A-Matic Aperture Adaptors

- \bullet CRL Vent-A-Matic aperture adaptors enable the Cat. No. 1805, Cat. No. 1806 and Cat. No. 1807L to be fitted into existing apertures of 180 mm-188 mm
- Clear

1810PB



- CRL Vent-A-Matic 164 mm glass aperture static PB
- Great value double louvered model
- Ideal for use in kitchens and bathrooms Non electric window ventilator
- Clear
- Static ventilator
- Aperture size 164 mm
- Performance size 9,677 mm²



CAT. NO.

S239AR

Glass fabrication: 254 mm Size:

L: 330 mm H: 330 mm Interior: 141 mm Exterior: 30 mm

DESCRIPTION

Smart Window Fan - White

- Loading and depressurising window fan
- For single and double glazing
- Quick and easy installation and maintenance
- Low noise through the ball bearing motor
- 220 240 Volts with a flow rate of 750 m³/h



V208M

Glass fabrication: 225 mm Size:

Size: L: 280 mm H: 280 mm Interior: 94 mm Exterior: 30 mm

Window Fan 20/8M - White

- Depressurising window fan ONLY
- \bullet For single and double glazing
- Quick and easy installation and maintenance
- 220 240 Volts with a manual flow rate of 450 m³/h





V208AR

Glass fabrication: 225 mm Size:

L: 330 mm H: 330 mm Interior: 94 mm Exterior: 30 mm

Window Fan 20/8AR - White

- · Loading and depressurising window fan
- For single and double glazing
- Quick and easy installation and maintenance
- 220 240 Volts with a manual flow rate of 450 m³/h





VENT10

Glass fabrication: 135 mm Size:

L: 154 mm H: 154 mm Interior: 77 mm Exterior: 29 mm



- ${\boldsymbol{\cdot}}$ Loading and depressurising window fan
- For single-and double glazing
- \cdot 220 240 Volts with flow rate of 100 m 3 /h
- For insulating glass, also order Cat. No. DG1012



VENT15

Glass fabrication: 195 mm Size:

L: 210 mm H: 210 mm Interior: 99 mm Exterior: 29 mm



- $\bullet \, \mathsf{Loading} \, \mathsf{and} \, \mathsf{depressurising} \, \mathsf{window} \, \mathsf{fan}$
- $\bullet \ \mathsf{For} \ \mathsf{single-and} \ \mathsf{double} \ \mathsf{glazing}$
- \cdot 220 240 Volts with a flow rate of 155 m 3 /h
- For insulating glass, also order Cat. No. DG1012



Measuring Equipment ▼

CAT. NO.

DESCRIPTION

54829

CRL Fractional/Metric Tape Measure

- Self-locking professional quality blade
- Tape reads in vertical orientation on back side of blade
- Carpenter's two-colour blade markings down to 0.8 mm
- Blade width: 25 mm
- Blade length: 4.8 m



0426

CRL Stanley® Tape Measure

- Metric and imperial
- Blade locking mechanism
 Blade width: 13 mm
 Blade length: 3 m



04275

CRL Stanley® Powerlock Metal Case Tape Measure

- Sturdy metal casing
- · Metric and imperial
- Blade width: 19 mm
- Blade length: 5 m

SBM5

CRL Stanley® FATMAX

- 3 rivet hook for accurate measurement
- Metric
- Blade width: 32 mm
- Blade length: 5 m



Glass Measuring and Detecting

CAT. NO.

DESCRIPTION



543TR1

1,300 mm x 2,400 mm

543ATR1

680 mm x 3,000 mm

CRL Corex Templating Sheets

- Inexpensive and durable, Corex sheets are ideal for templating,
- and are a fabricator's favourite
- · Minimum order 10 sheets
- Corex 400 g/M²
- 3 mm thickness

Practical, Lightweight, Durable



0471A

CRL Fleximeter

- For easy measuring of all types of door and window units
- Sturdy metal construction



0471B

CRL Glass Gauge Pro

- \bullet Measures single and double glazed units
- Easy read double-sided rule with 2 mm graduations
- Designed to fit around UPVC windows and doors
- \bullet Reflection device shows the thickness of each individual pane
- Specially designed ball-tip for maximum accuracy
- $\bullet\, \mathsf{Manufactured}\, \mathsf{from}\, \mathsf{engineering}\, \mathsf{grade}\, \mathsf{4}\, \mathsf{plastic}$



1GCALMM

CRL Metric Insulating Glass Caliper

- \bullet Measures I.G. Unit thickness in sliding windows and doors
- \cdot Quick and easy-to-use
- 101.6 mm scale on both sides
- \bullet Made of high impact resistant plastic for durability.
- \bullet An inexpensive way to measure insulating glass units or any other object where thickness dimensions are required



406065

CRL Electronic Level and Angle Locater with Digital Display

- Angle measurements in degrees
- Screen automatically inverts for overhead measurements Audible indicator for both 0 and 90 degrees
- Push button calibration

Electronic Glass Detectors

CAT. NO.

DESCRIPTION



CRL Glass-Chek Elite

- Identify glass, spacer and overall thickness of single, double, triple and quad pane windows
- Identify the type of Low-E coating in the window, as well as the surface location
- \bullet Identify and measure laminated glass, including glass and laminate inner-layer thickness
- Graphical display that draws a picture of the profile of the window, numbering each surface for easy identification
- · Stores most recent 30 measurements
- Specialty Operating Modes such as bullet-resistant, reflective/mirrored glass, and dark tinted glass
- Multiple languages offered



CD1 Single Glazed

CRL Conductive Coating Detector

- Red indicator lights up on contact with Low-E
- Edge stop restricts use to edge of glass, prevents scratching
- Small enough to fit in your shirt pocket

0480

CRL Merlin Lazer Glass Measuring Gauge

- No glass removal necessary
- Provides accurate measurement of single glass and air gap thickness in single, double, and triple glazed units
- All readings can be taken from one side without the need to remove the glass



With over 100,000 square foot of storage space we are able to despatch your orders quicker than ever.

Orders are shipped daily from the CRL Warehouse via our trusted carriers. Orders are generally received next day. See our service and shipping information on page 201 or at www.crlaurence.co.uk

Glass Measuring and Detecting

CAT. NO.

DESCRIPTION

0481

CRL Merlin Lazer Toughened Glass Indicator

• Quickly verify whether glass has been toughened



MG1500MM



Best Seller

CRL Metric Scale Glass Thickness Laser

- Measures from inside of the building- no glass
- removal is necessary
- · Calculates thicknesses of insulating glass, laminated, bullet-resistant, and single lite float glass
- Padded carrying case and batteries included
- Provides metric measurements
- Easy to read scale
- · Can be used in bright sunshine
- · Strong laser colour
- Can be used in every angle of view

SG2700



CRL Strengthened Glass Detector

- Identifies heat-strengthened glass
- · Indicates thickness of the first pane of glass
- Tests single or double panes

UVG4



CRL Tin Side Detector

- Battery powered UV lamp (batteries included) Identifies the tin side of float glass

Glass Measuring and Detecting

CAT. NO.

DESCRIPTION



TS2300

CRL Digital Tin Side Detector

- Digital technologyEasy-to-read meter
- UV lamp is not required
- Identifies the tin side of float glass

Best Seller



CRL Commercial Tin Side Detector

- The solution glass processors have been waiting for
- More rugged design
- Definitive test results
- Momentary power switch helps conserve energy
- Pulse the power on and off making it easier to identify the milky white glow when placed on the tin side of glass

WP4500

CRL Window Energy Profiler

- Tests windows in frame without removal
- Simultaneously displays percentage of allowable UV transmission, percentage of visible light, percentage of infrared light transmission, and solar heat gain co-efficient
- Completely portable with convenient handle for taking measurements
- Convenient carrying case included



Great Sales Tool



SP2065

CRL Solar Transmission and BTU Power Meter

- Demonstrate your products solar performance
- Displays solar transmission and BTU power readings
- Easily switches to BTU measurements



SP1065

CRL BTU Digital Solar Power Meter

- Solar power readings in BTUs/Hr-Ft²
- · Digital modern-day technology
- · Identify high performance windows



Shelf & Cabinet Hardware

CAT. NO.

32 mm 27 mm 47.5 mm

DL631CH Chrome
DL631BN Brushed Nickel
DL631SC Satin Chrome
DL631W White
DL631BR Brass

DL6310RB Oil Rubbed Bronze **DL631BL** Black

CRL Adjustable Shelf Bracket

- For glass or wood shelves 3 mm to 24 mm thick
- For shelves up to 254 mm deep (protrusion from wall)
- Maximum recommended weight by pair is 20 kg
- Includes: adjusting screw, mounting screw and foam gasket
- Material: zinc plated

DESCRIPTION

• Sold in pairs



Best Seller

16807 Polished Chrome

CRL Adjustable Shelf Grip

- For glass shelves 3 mm to 25 mm thick
- · Sold individually



Square - 28.6 mm wide x 25.4 mm deep

FA10CH Chrome

FA10BN Brushed Nickel

FA10PN Polished Nickel

FA10SC Satin Chrome

FA10BR Brass

FA10SB Satin Brass

FA100RB Oil Rubbed Bronze

Rectangular - 100 mm wide x 25.4 mm deep

FA11CH Chrome

FA11BN Brushed Nickel

FA11PN Polished Nickel

FA11BR Brass

FA11SB Satin Brass

FA110RB Oil Rubbed Bronze



Rounded - 49.2 mm wide x 25.4 mm deep

FA12CH Chrome

FA12BN Brushed Nickel

FA12SC Satin Chrome

FA12BR Brass

FA12SB Satin Brass

FA120RB Oil Rubbed Bronze

CRL Interior Shower Shelf Clamp

- \bullet For 6 mm to 10 mm thick glass
- For shelves up to 127 mm deep (protrusion from wall)
- No glass fabrication required
- · Material: solid brass



EH132 Chrome EH134 Brass

CRL Shower Shelf Clamp with Support Leg

- \bullet For 6 mm to 10 mm thick glass
- For shelves up to 127 mm deep (protrusion from wall)
- $\hbox{\bf \cdot} \ {\sf No} \ {\sf glass} \ {\sf fabrication} \ {\sf required}$
- Support leg for extra strength
- \cdot Square 40 mm wide x 30 mm deep

CAT. NO.

DESCRIPTION



1020CHR Chrome 1020GP Gold Plated

CRL No-Drill Glass Shelf Clamps for 10 mm Glass

- 20 mm diameter for 10 mm glass
- Solid brass with chrome or gold plated finishes
- Secure glass with set screws no drilling of glass required



1222CHR Chrome 1222GP Gold Plated

CRL No-Drill Glass Shelf Clamps for 12 mm Glass

- 24 mm diameter for 12 mm glass
- Solid brass with chrome or gold plated finishes
 Secure glass with set screw no drilling of glass required



1230CHR Chrome - 32 mm Long

CRL No-Drill Glass Shelf Clamps for 10 mm Glass

- Solid brass with chrome or gold plated finishes
- Secure glass with set screw no drilling of glass required



1430CHR Chrome - 32 mm Long 1470CHR Chrome - 70 mm Long

CRL No-Drill Glass Shelf Clamps for 12 mm Glass

- For 12 mm glass
- Solid brass with chrome or gold plated finishes
- Secure glass with set screw no drilling of glass required



EH30 Chrome EH31 **Brushed Nickel** EH32

CRL Set Screw Clamp

- For 6 mm to 8 mm thick glass
- No glass fabrication required
- Extremely versatile 16 mm wide x 27 mm deep



KV333

Brass

CRL Steel Shelf Support

- Fits into 6 mm hole
- Fully adjustable to any hole location
- Bright Zinc plated



CRL Aluminium Shelf Extrusions are designed to support glass shelves without a lot of visible metal. The cleat easily attaches to studs with screws, and can support a shelf with a maximum projection of 305 mm. Offered in 2.4 m long Extrusions, you are no longer limited to "standard size" shelves. The Extrusions may be easily cut to size, and by installing matching End Caps the shelves make for a beautiful presentation.

CAT. NO.

SE1418BA Bright Anodised SE1418BN Brushed Nickel SE1418BGA Bright Gold Anodised

SE1418W White

SE3818BA Bright Anodised SE3818BN Brushed Nickel SE3818BGA Bright Gold Anodised SE3818W White

DESCRIPTION

CRL Aluminium Shelving Extrusions for Glass 457 mm Length

- For 6 mm thick glass
- Designed to support glass shelves without a lot of visible metal
- Available in four lengths and finishes
- · Easy to install

CRL Aluminium Shelving Extrusions for Glass 457 mm Length

- For 10 mm thick glass
- Designed to support glass shelves without a lot of visible metal
- · Available in four lengths and finishes
- · Easy to install

SE1424BA Bright Anodised SE1424BN Brushed Nickel SE1424BGA Bright Gold Anodised SE1424W White

SE3824BA Bright Anodised

SE3824BN Brushed Nickel SE3824BGA Bright Gold Anodised SE3824W White

CRL Aluminium Shelving Extrusions for Glass 610 mm Length

- · For 6 mm thick glass
- · Designed to support glass shelves without a lot of visible metal
- · Available in four lengths and finishes
- · Easy to install

CRL Aluminium Shelving Extrusions for Glass 610 mm Length

- · For 10 mm thick glass
- Designed to support glass shelves without a lot of visible metal
- · Available in four lengths and finishes
- · Easy to install

SE1436BA Bright Anodised SE1436BN Brushed Nickel SE1436BGA Bright Gold Anodised SE1436W White

CRL Aluminium Shelving Extrusions for Glass 914 mm Length

- For 6 mm thick glass
- Designed to support glass shelves without a lot of visible metal
- Available in four lengths and finishes
- · Easy to install

SE3836BA Bright Anodised SE3836BN Brushed Nickel

SE3836W White

SE3836BGA Bright Gold Anodised

CRL Aluminium Shelving Extrusions for Glass 914 mm Length

- For 10 mm thick glass
- Designed to support glass shelves without a lot of visible metal
- · Available in four lengths and finishes
- Easy to install

SE1496BA Bright Anodised SE1496BN Brushed Nickel SE1496BGA Bright Gold Anodised

SE1496W White

SE3896BA Bright Anodised SE3896BN Brushed Nickel

SE3896BGA Bright Gold Anodised

SE3896W White

CRL Aluminium Shelving Extrusions for Glass 2.4 m Length

- · For 6 mm thick glass
- Designed to support glass shelves without a lot of visible metal
- · Available in four lengths and finishes

CRL Aluminium Shelving Extrusions for Glass 2.4 m Length

- · For 10 mm thick glass
- · Designed to support glass shelves without a lot of visible metal
- · Available in four lengths and finishes
- · Easy to install



END14BA

Bright Anodised (6 mm glass)

END14BN

Brushed Nickel (6 mm glass)

END38BA

Bright Anodised (10 mm glass)

END38BN

Brushed Nickel (10 mm glass)

CRL End Cap for Aluminium Shelving Extrusion

- Cover exposed edges of our aluminium shelving extrusions
- Formed and shaped to fit, ready to install
- End caps are made of injection molded plastic and can be easily installed with Cat. No. RTV408C clear silicone
- Sold in pairs

CAT. NO.

EH122

DESCRIPTION

CRL Chrome European Style Glass Door Hinge Mounting Plate

- Designed for easy installation Chrome



EH120

CRL Hinge Cover Plate

- Black plastic hinge cover plate snaps onto mounting arm of overlay or inset hinges
- One per package.



EH156 Chrome EH158 Brass

CRL European Style Glass Door Hinge Cover Plate

• Designed for easy installation





EH202

CRL European Style Glass Door Overlay Hinge

- 5 mm to 6 mm glass Opens a full 90 degrees
- For use with Cat. No. EH122 mounting plate





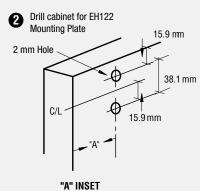
EH204

CRL European Style Glass Door Inset Hinge

- 5 mm to 6 mm glass
- Opens a full 90 degrees
- For use with Cat. No. EH122 mounting plate

Installation Instructions





Overlay Hinge = 36.9 mm Inset Hinge = 36.9 mm Plus Glass Thickness

Suggested Guideline for Hinge Installations

NO. OF HINGES REQUIRED	MAXIMUM DOOR WEIGHT
2	9.1 kg
3	14.5 kg
4	20.4 kg
5	23.1 kg
	PREQUIRED 2 3

CAT. NO.

DESCRIPTION



For 6 mm thickness

EG14BS Brushed Stainless

EG14CH Chrome

EG14BR Brass

EG14SC Satin Chrome

EG14MBL Matte Black

EG14GM Gun Metal

For 10 mm thickness

EG38BS Brushed Stainless

EG38CH Chrome

EG38BR Brass

EG38SC Satin Chrome

EG38MBL Matte Black

EG38GM Gun Metal

- **CRL Edge Grip**
- \bullet No drilling required in glass or panel materials
- Can be used on corners and edges of panels Supplied with a EGCS socket head cap screw



GDH11BL Black

CRL Magnetic Single Latch for Glass Doors

- Designed for use on single glass cabinet doors
- Use with one GDH7, GDH60 or GDH90 strike plate and GDHSC mounting screws
- Easy-to-install



GDH7CH Chrome GDH7BL Black **GDH7BR** Brass

CRL Rectangular Strike Plate

- \bullet Works with CRL Magnetic Latches to keep doors closed
- For 5 mm to 6 mm glass
- Easy-to-install
- Length 40.5 mm, height 23.8 mm



GDH90CH Chrome **GDH90BR** Brass

CRL Rounded Strike Plate

- \bullet Works with CRL Magnetic Latches to keep doors closed
- \cdot For 5 mm to 6 mm glass
- $\hbox{$^{\bullet}$ Easy-to-install}\\$
- Length 36.5 mm, height 19 mm



GDH60CH Chrome GDH60BL Black **GDH60BR** Brass

CRL Finger Grip Strike Plate

- Finger grip makes it easier to use with CRL Magnetic Latches
- For 5 mm to 6 mm glass
- Easy-to-install
- · Length 40.5 mm, height 21.4 mm

CAT. NO.

GDHSCCH Chrome GDHSCBL Black **GDHSCBR** Brass

DESCRIPTION

CRL Mounting Screw for Hinges and Magnetic Glass Door Latches

- 50 per package
- Finishes match hinges and latches



GDH5CH

Chrome

GDH5BL Black

GDH5BR Brass

CRL Standard Mount Glass Door Hinge

- Precision machined and quality finished hinges designed for 5 mm and 6 mm Glass
- Use monolithic tempered glass



EH224 Polished Chrome EH225 Brushed Nickel

EH226 Polished Brass

CRL Glass Door Pivot Hinges

- 6 mm to 8 mm glass
- No Holes or Cut-Outs Required
- Easy-to-install



FA55CH Chrome FA55BR Brass

FA55SC Satin Chrome

CRL Flush Mount Cabinet Pivot Hinges

- 6 mm to 8 mm glass
- Requires one hole and one cut-out
- \bullet One set top and bottom per package



FA50CH Chrome FA50BN Brushed Nickel FA50BR Brass

CRL Surface Mount Cabinet Pivot Hinges

- 6 mm to 8 mm glass
- Requires one hole and one cut-out
- \bullet One set top and bottom per package





EH262 Chrome EH260 Brass

CRL Single Wall-to-Glass Hinges

- 6 mm to 8 mm glass Requires one 12 mm hole
- Two per package





EH246 Chrome EH245 Brushed Nickel EH244 Brass

CRL Double Wall-to-Glass Hinges

- 6 mm to 8 mm glass
- Requires two 12 mm holes
- Two per package



CAT. NO.

EH84 Polished Chrome EH85 Brushed Nickel EH86 Polished Brass

DESCRIPTION

CRL Light Duty Frameless Shower Door Hinge -**Square Corner Style**

- 6 mm to 8 mm glass Requires one 14 mm hole
- Use monolithic tempered glass





FA044CH Chrome FA044BR Brass

CRL Free Swinging Offset Pivot Hinge

- 8 mm to 10 mm glass
- Requires two 16 mm holes
- Offset pivot point allows full 180 degree swing





EH242 Chrome EH240 Brass

CRL 180 Degree Glass-to-Glass Hinge

- 6 mm to 8 mm glass
- Requires four 12 mm holes
- Use monolithic tempered glass





EH254 Chrome EH253 Brushed Nickel EH252 Brass

CRL Double Glass-to-Glass 90 Degree Return Hinge

- \cdot 6 mm to 8 mm glass
- Requires four 12 mm holes
- Two per package





EH168 Chrome EH169 Brushed Nickel EH170 Brass

CRL Large Wall Mount Set Screw Hinge

- 5 mm to 8 mm glass
- No holes or cut-outs required
- Two per package
- Use monolithic tempered glass



76



EH192 Chrome EH194 Brass

CRL Large Glass-to-Glass Out-Swing Set Screw Hinge

- 6 mm to 8 mm glass
- No holes or cut-outs required
- Two per package
- Use monolithic tempered glass



19MKBN Brushed Nickel 19MKPN Polished Nickel

CRL Mini Bulb Style Single-Sided Door Knob

- For 6 mm to 12 mm glass
- Requires one 12 mm hole
- Solid brass material
- Use monolithic tempered glass

CAT. NO.

DESCRIPTION



SDK206CH Chrome SDK206BN Brushed Nickel

CRL Contemporary Style Single-Sided Shower Door Knob

- For 6 mm to 12 mm glass Requires one 12 mm hole
- Solid brass material
- Use monolithic tempered glass



SDK212CH Polished Chrome SDK212BN Brushed Nickel SDK212BR Brass SDK2120RB Oil Rubbed Bronze SDK212MBL Matte Black

CRL Cylinder Style Single-Sided Shower Door Knob

- For 6 mm to 12 mm glass
- Requires one 10 to 12 mm hole
- Single-sided knob without protective plastic sleeve
- Solid brass material
- Use monolithic tempered glass



Randomly Keyed LK38 Chrome LK40 Gold Plated Keved Alike

LK38KA Chrome LK40KA Gold Plated

CRL Cylinder Lock for 6 mm Glass

- Complete with matching finish plated keeper
- Installation requires drilling 25 mm diameter hole in glass



Randomly Keyed EH102 Chrome

EH100 Brass

Keyed Alike EH102KA Chrome

EH100KA Brass

CRL Square Plunger Lock with Strike

- For 6 mm to 10 mm thick glass
- Supplied with stop plate



Randomly Keyed

EH98 Chrome

EH96 Brass Keyed Alike

EH98KA Chrome

EH96KA Brass

CRL Cam Lock with Stop Plate

- For 6 mm to 10 mm thick glass
- Supplied with stop plate



Randomly Keyed

LK42 Chrome

LK43 Brushed Nickel

LK44 Gold Plated

Keyed Alike

LK42KA Chrome

LK43KA Brushed Nickel

LK44KA Gold Plated

CRL Lock for Cabinet Glass Door

- For glass up to 6 mm thick
- Installation requires no drilling
- Provides security and adds stylePlunger lock for sliding doors
- Supplied with two keys and strike plate

18 mm

CAT. NO.

16780 Length 2 m

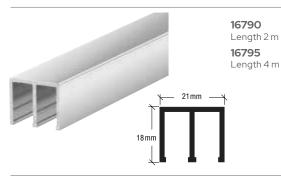
16785

Length 4 m

DESCRIPTION

CRL Rollertrack Bottom Track

- Designed for 6 mm toughened glass
- 21 mm Wide, 18 mm High
- Perfect for showcases and display cabinets
- Smooth operating nylon rollers are built into the lower track
- Simple 'lift and drop' glass installation
- Top channel can be used as side jambs or for a surround frame
- Polished aluminium finish



CRL Rollertrack Top Track

- Designed for 6 mm toughened glass
- 21 mm Wide, 18 mm High
- Perfect for showcases and display cabinets
- $\bullet \, \mathsf{Smooth} \, \mathsf{operating} \, \mathsf{nylon} \, \mathsf{rollers} \, \mathsf{are} \, \mathsf{built} \, \mathsf{into} \, \mathsf{the} \, \mathsf{lower} \, \mathsf{track}$
- Simple 'lift and drop' glass installation
- Top channel can be used as side jambs or for a surround frame
- Polished aluminium finish



FP88 Clear FP89 Black FP86 Silver FP90 Bronze

CRL Showcase Stick-On Finger Pull

- \cdot 19 mm wide x 70 mm long x 3.2 mm deep
- Available in four popular colours silver, transparent, black and bronze
- $\hbox{-} \, {\sf Easy-to-install}, just peel \, {\sf and} \, {\sf stick} \\$
- $\, \bullet \, 3$ mm thickness allows plenty of room for bypassing glass doors
- Suitable for sliding doors and glass cabinet doors

MFPC8

CRL Acrylic Mirror Stick-On Finger Pull

- •76 mm x 25 mm x 3 mm
- Ideal for sliding glass or mirror cabinet doors
- Stick-on application
- Blends with mirror doors
- Clea



KV836

CRL Anochrome Threaded Finger Pull for Glass Doors

- \bullet Easy to install in glass from 6 mm to 8 mm thick
- Designed for 'all glass' showcase and cabinet doors
- Requires drilling a 22 mm hole in glass



FP214BS

CRL Laguna Series Thru-Glass Pull

- For 10 mm to 12 mm Glass
- 57 mm diameter
- Low profile design allows for full door opening access
- Requires a 48 mm diameter hole in glass
- Brushed stainless finish



CAT. NO.

220CH

Randomly Keyed

220CHKA

Keyed Alike

DESCRIPTION

CRL Glass Showcase Lock

- \cdot Fits up to 8 mm thick glass doors
- \bullet Ratchet length 133.3 mm x ratchet width 10.3 mm
- Screw-on ratchet bar to hold lock onto glass
- $\hbox{-}\,\mathsf{Secure},\mathsf{double}\hbox{-}\mathsf{bit}\,\mathsf{key}$
- Chrome



1670P6

CRL Door Lock Plunger Type for 6 mm Glass

• Security lock for cabinet case



Randomly Keyed

LK50 Polished Chrome

LK50SA Satin Chrome

LK50DU Dark Bronze

LK52 Bronze

Keyed Alike

LK50KA Polished Chrome

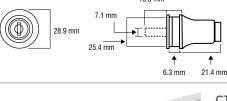
LK50SAKA Satin Chrome

LK50DUKA Dark Bronze

LK52KA Bronze



- Works in cabinets with bypassing doors up to 6 mm thick Installation requires drilling 25 mm diameter hole in glass
- Provides security and doubles as a knob to open doors
- Plunger lock for sliding doors



CTA36A

Length 914 mm

CTA48A

Length 1219 mm

CTA72A

Length 1829 mm



• For use with end cap DV148

• Maximum recommenced height 1,219 mm • Glass deduction = overall aperture height - 29 mm





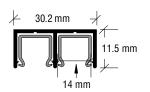
DV148SC Satin Chrome

DV148CH Chrome

CRL End Cap for Aluminium DV146 H-Bar

- Provides finished appearance to DV146 H-Bar
- The DV146 H bar is used with the CTA kits





CAT. NO.

D609A

Satin Anodised

D609BN

Brushed Nickel

D609BA

Bright Anodised

D609GA

Gold Anodised

D609BGA

Bright Gold Anodised

D609BL

D609DU

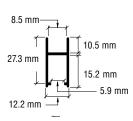
Duranodic Bronze

DESCRIPTION

CRL Aluminium Plastic Lined Double Upper Channel

- Made from highest quality no. 6063 alloy
- 3.66 m length





DV146A

Satin Anodised

DV146BA

Bright Anodised

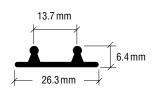
DV146BGA

Bright Gold Anodised

CRL Aluminium H-Bar Extrusion for Showcases

- For 5 mm and 6 mm glass
- Made from highest quality no. 6063 alloy 3.66 m length





D602A

Satin Anodised

D602BA

Bright Anodised

D602GA

Gold Anodised

D602BL

D602DU

Duranodic Bronze

CRL Aluminium Lower Channel for Deep Recess Installations

- Made from highest quality no. 6063 alloy
- · 3.66 m length



CRL Gray Vinyl for DV146 H-Bar

- Fits DV146 H-Bar
- 30.5 m roll



CAT. NO.

0681SC Randomly Keyed

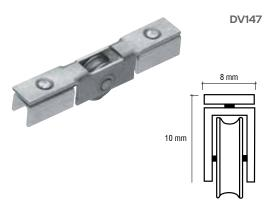
0681SCKA Keyed Alike

DESCRIPTION

CRL Satin Chrome End Cap Sliding Door Lock

- Fits into the cut end of the DV146 H-Bar to secure the bypassing panels when also using a Cat. No. 6306 Anti-Lift Clip
 Lock comes with two keys
 Lock provides desired security without having to drill glass

- Satin chrome



CRL Nylon Showcase Track Roller for "DV" Series Track

- Permits showcase doors to move effortlessly
- Nylon roller
- Steel housing
- 50 mm length

6306



CRL Anti-Lift Clip for Showcase Track

- Designed to prevent showcase doors from being removed when they are in the locked position
- Secured to the track assembly with two screws (not supplied)



8575SCH Satin Chrome 8575CH

Chrome

CRL End Cap Finger Pull for DV146 H-Bar

- Provides a clean, simple and attractive method of opening a sliding showcase door, as well as serving as an end cap
- Easy-to-Install
- · No Drilling Required

Glass Clamps ▼

Round



CAT. NO.

INTERNAL USE:

EUZFBZ

Raw Zinc

EUZFBCH

Chrome

EUZFBBN

Brushed Nickel

EUZFBBS304

304 Grade Brushed Stainless

EXTERNAL USE:

EUZFBPS

316 Grade Polished Stainless

FUZFBBS

316 Grade Brushed Stainless

INTERNAL USE:

EUZFBMBL

Matte Black

DESCRIPTION

CRL Large D Shape Flat Back Clamp

- For 8 mm to 12.76 mm toughened or laminated glass
- The ideal clamp for use on mezzanines, partitions, railings and windbreaks
- · Steel pin included for additional glass support
- Rubber gasket not included
- · Please order the following rubber gaskets to suit:

CAT.NO. EUZ8G for 8 mm glass CAT.NO. EUZ876G for 8.76 mm glass CAT.NO. EUZ10G for 10 mm glass CAT.NO. EUZ1076G for 10.76 mm glass CAT.NO. EUZ12G for 12 mm glass

CAT.NO. EUZ1276G for 12.76 mm glass















For 42.4 mm posts

INTERNAL USE:

EUZ42RBN

Brushed Nickel Zinc Body

EXTERNAL USE:

FU742RPS

316 Grade Polished Stainless

EUZ42RBS

316 Grade Brushed Stainless

For 48.3 mm posts

INTERNAL USE:

EUZ48RCH

Chrome

FU748RBN

Brushed Nickel Zinc Body

EUZ48RBS304

304 Grade Brushed Stainless

EXTERNAL USE:

EUZ48RPS

316 Grade Polished Stainless

FU748RBS

316 Grade Brushed Stainless

CRL Large D Shape Radius Back Clamp

- \bullet For 8 mm to 12.76 mm toughened or laminated glass
- \bullet The ideal clamp for use on mezzanines, partitions, railings and windbreaks
- · Steel pin included for additional glass support
- Rubber aasket not included
- Please order the following rubber gaskets to suit:

CAT.NO. EUZ8G for 8 mm glass CAT.NO. EUZ876G for 8.76 mm glass CAT.NO. EUZ10G for 10 mm glass CAT.NO. EUZ1076G for 10.76 mm glass CAT.NO. EUZ12G for 12 mm glass CAT.NO. EUZ1276G for 12.76 mm glass







Get pricing and stock information online

Our website offers instant access to prices and stock availability all from your personal account area. Don't have an account yet? Sign up online in just a few clicks or call our friendly operations team on 00 800 0421 6144.



CAT. NO.

INTERNAL USE:

Z406CH

Chrome

Z406BN

Brushed Nickel

Z406SC Satin Chrome

Z406BR

Brass

Z406GP Gold Plated

Z406W White

DESCRIPTION

CRL Z-Series Round Type Flat Base Zinc Clamp

- \bullet For 6 mm and 8 mm glass
- Replacement gaskets are available by ordering Cat. No. Z14RG
- $\bullet \ \, \text{The ideal clamp for use on mezzanines, partitions, railings and windbreaks}$
- Base metal: zinc casting
- Steel pin included for additional glass support
- Tested and engineered to meet and exceed code standards







INTERNAL USE:

Z410CH

Chrome

Z410BN

Brushed Nickel

Z410SC

Satin Chrome

Z410BR Brass

Z410GP

Gold Plated

Z410W White

CRL Z-Series Round Type Flat Base Zinc Clamp

- For 10 mm glass
- $\bullet \, \mathsf{Replacement} \, \mathsf{gaskets} \, \mathsf{are} \, \mathsf{available} \, \mathsf{by} \, \mathsf{ordering} \, \mathsf{Cat.} \, \mathsf{No.} \, \mathsf{Z38RG}$
- $\hbox{\small \bullet The ideal clamp for use on mezzanines, partitions, railings and windbreaks}$
- Base metal: zinc casting
- $\hbox{\bf \cdot}\, Steel\, pin\, included\, for\, additional\, glass\, support\,$
- Tested and engineered to meet and exceed code standards







INTERNAL USE:

Z210CH

Chrome **Z210BN**

Brushed Nickel

Z210SC

Satin Chrome

Z210BR

Brass

Z210GP

Gold Plated

Z210W White

CRL Z-Series Round Type 50.8 mm Radius Base Zinc Clamp

- For 10 mm glass
- $\bullet \ \mathsf{Replacement} \ \mathsf{gaskets} \ \mathsf{are} \ \mathsf{available} \ \mathsf{by} \ \mathsf{ordering} \ \mathsf{Cat.} \ \mathsf{No.} \ \mathsf{Z14RG}$
- The ideal clamp for use on mezzanines, partitions, railings and windbreaks
- Base metal: zinc casting
- Steel pin included for additional glass support
- \bullet Tested and engineered to meet and exceed code standards





27.7 mm

EXTERNAL USE:

Z510PS

Polished Stainless

Z510BS

Brushed Stainless

CRL Z-Series Round Type Flat Base Stainless Steel Clamp

- For 10 mm glass
- Replacement gaskets are available by ordering Cat. No. Z38RG
- $\bullet \ \, \text{The ideal clamp for use on mezzanines, partitions, railings and windbreaks}$
- · Base metal: stainless steel
- Steel pin included for additional glass support
- \bullet Tested and engineered to meet and exceed code standards





CAT. NO.

EXTERNAL USE:

Z310PS

Polished Stainless

Z310BS

Brushed Stainless

DESCRIPTION

CRL Z-Series Round Type 50.8 mm Radius Base Stainless Steel Clamp

- For 10 mm glass
- \bullet Replacement gaskets are available by ordering Cat. No. Z14RG
- The ideal clamp for use on mezzanines, partitions, railings and windbreaks
- Base metal: stainless steel
- $\bullet \, \mathsf{Steel} \, \mathsf{pin} \, \mathsf{included} \, \mathsf{for} \, \mathsf{additional} \, \mathsf{glass} \, \mathsf{support} \,$
- \bullet Tested and engineered to meet and exceed code standards





31.2 mm

INTERNAL USE:

Z412CH

Chrome

Z412BN

Brushed Nickel

Z412SC

Satin Chrome

Z412BR

Brass

Z412GP

Gold Plated

Z412W White For 12 mm glass

• Replacement gaskets are available by ordering Cat. No. Z12RG

CRL Z-Series Round Type Flat Base Zinc Clamp

- The ideal clamp for use on mezzanines, partitions, railings and windbreaks
- Base metal: zinc casting
- Steel pin included for additional glass support
- \cdot Tested and engineered to meet and exceed code standards





EXTERNAL USE:

Z512PS

Polished Stainless

Z512BS

Brushed Stainless

CRL Z-Series Round Type Flat Base Stainless Steel Clamp

- For 12 mm glass
- Replacement gaskets are available by ordering Cat. No. Z12RG
- The ideal clamp for use on mezzanines, partitions, railings and windbreaks
- Base metal: stainless steel
- Steel pin included for additional glass support
- Tested and engineered to meet and exceed code standards



Square

55 mm



55 mm





EUZLSFBBSL

CAT. NO.

INTERNAL USE:

EUZLSFBZL

Raw Zinc

EXTERNAL USE:

Brushed Stainless

DESCRIPTION

CRL Square Type Flat Back Clamp

- For 6 mm to 12.76 mm toughened or laminated glass
- The ideal clamp for use on mezzanines, partitions, railings and windbreaks
- 316 grade stainless steel
- Steel pin included for additional glass support
- Supplied with side plates for use with laminated glass
- Rubber gasket not included
- Please order the following rubber gaskets to suit:

CAT. NO. EUZLS6GL for 6 mm glass CAT. NO. EUZLS676GL for 6.76 mm glass CAT. NO. EUZLS8GL for 8 mm glass CAT. NO. EUZLS876GL for 8.76 mm glass CAT. NO. EUZLS10GL for 10 mm glass CAT. NO. EUZLS1076GL for 10.76 mm glass CAT. NO. EUZLS12GL for 12 mm glass CAT. NO. EUZLS1276GL for 12.76 mm glass







35 mm





35 mm



For 42.4 mm posts INTERNAL USE:

EUZLS42RZL

Raw Zinc

EXTERNAL USE:

EUZLS42RBSL

316 Grade Brushed Stainless

For 48.3 mm posts

INTERNAL USE:

EUZLS48RZL

Raw Zinc

EXTERNAL USE:

EUZLS48RBSL

316 Grade Brushed Stainless

CRL Square Type Radius Back Clamp

- \bullet For 6 mm to 12.76 mm toughened or laminated glass
- The ideal clamp for use on mezzanines, partitions, railings and windbreaks
- Steel pin included for additional glass support
- Side plates for use with laminated glass included Rubber gasket not included
- Please order the following rubber gaskets to suit:

CAT. NO. EUZLS6GL for 6 mm glass CAT. NO. EUZLS676GL for 6.76 mm glass CAT. NO. EUZLS8GL for 8 mm glass CAT. NO. EUZLS876GL for 8.76 mm glass CAT. NO. EUZLS10GL for 10 mm glass CAT. NO. EUZLS1076GL for 10.76 mm glass

CAT NO FUZI S12GL for 12 mm glass CAT. NO. EUZLS1276GL for 12.76 mm glass













27.7 mm

INTERNAL USE:

EUZSFBZ

Raw Zinc

EUZSFBCH

Chrome

FUZSEBBN

Brushed Nickel

EXTERNAL USE:

EUZSFBPS

316 Grade Polished Stainless

EUZSFBBS

316 Grade Brushed Stainless

CRL Square Type Flat Back Clamp

- For 8 mm to 10.76 mm glass
- The ideal clamp for use on mezzanines, partitions, railings and windbreaks
- · Steel pin not included
- · Rubber gasket not included
- Please order the following rubber gaskets to suit:

CAT.NO. EUZS8G for 8 mm glass

CAT.NO. EUZS876G for 8.76 mm laminated glass

CAT.NO. EUZS10G for 10 mm glass

CAT.NO. EUZS1076G for 10.76 mm laminated glass





45 mm

CAT. NO.

INTERNAL USE:

EUZSFBZL

Raw Zinc

EXTERNAL USE:

EUZSFBBSL

316 Grade Brushed Stainless

DESCRIPTION


CRL Square Type Flat Back Clamp

- For 6 mm to 12.76 mm glass
- $\bullet \ \ \text{The ideal clamp for use on mezzanines, partitions, railings and windbreaks}$
- Steel pin included for additional glass support
- Rubber gasket not included
- Please order the following rubber gaskets to suit:

CAT.NO. EUZS6GL for 6 mm glass CAT.NO. EUZS676GL for 6.76 mm glass CAT.NO. EUZS8GL for 8 mm glass CAT.NO. EUZS876GL for 8.76 mm glass CAT.NO. EUZS10GL for 10 mm glass CAT.NO. EUZS1076GL for 10.76 mm glass CAT.NO. EUZS12GL for 12 mm glass CAT.NO. EUZS1276GL for 12.76 mm glass









31.2 mm

INTERNAL USE:

Z812CH

Chrome

Z812BN

Brushed Nickel

Z812SC

Satin Chrome

Z812BR

Brass

Z812GP

Gold Plated


Z812W

White

CRL Z-Series Square Type Flat Base Zinc Clamp

- For 12 mm glass
- The ideal clamp for use on mezzanines, partitions, railings and windbreaks
- Replacement gaskets are available Cat. No. Z12SGSteel pin included for additional glass support
- Tested and engineered to meet and exceed code standards







INTERNAL USE:

Z810CH

Chrome

Z810BN

Brushed Nickel

Z810SC

Satin Chrome

Z810BR

Brass Z810GP

Gold Plated Z810W

White

CRL Z-Series Square Type Flat Base Zinc Clamp

- For 10 mm glass
- The ideal clamp for use on mezzanines, partitions, railings and windbreaks
- · Base metal: zinc casting
- Steel pin included for additional glass support
- Tested and engineered to meet and exceed code standards



58.1 mm

CAT. NO.

INTERNAL USE:

Z610CH

Chrome

Z610BN

Brushed Nickel

Z610SC

Satin Chrome

Z610BR

Brass

Z610GP

Gold Plated

Z610W


White

DESCRIPTION

CRL Z-Series Square Type Radius Base Zinc Clamp

- For 10 mm glass
- The ideal clamp for use on mezzanines, partitions, railings and windbreaks
- Replacement gaskets are available Cat. No. Z38SG
- Base metal: zinc casting
- Steel pin included for additional glass support
- Tested and engineered to meet and exceed code standards





EXTERNAL USE:

Z910PS

Polished Stainless

Z910BS

Brushed Stainless

CRL Z-Series Square Type Flat Base Stainless Steel Clamp

- For 10 mm glass
- The ideal clamp for use on mezzanines, partitions, railings and windbreaks
- Replacement gaskets are available Cat. No. Z38SG
- 316 grade stainless steel
- Steel pin included for additional glass support
- Tested and engineered to meet and exceed code standards





27.7 mm

27.7 mm

EXTERNAL USE:

Z710PS

Polished Stainless

Z710BS

Brushed Stainless

CRL Z-Series Square Type Radius Base Stainless Steel Clamp

- For 10 mm glass
- The ideal clamp for use on mezzanines, partitions, railings and windbreaks
- Replacement gaskets are available CRL Cat. No. Z38SG
- Base metal: stainless steel
- Steel pin included for additional glass support
- 316 grade stainless steel
- Tested and engineered to meet and exceed code standards





ZBOLT

8 mm diameter 25.4 mm length 5/16″-18 thread

ZLAG

8 mm diameter 51 mm length 5/16" thread

CRL Z-Clamp Bolt

- For securing Z-Series clamps to tubing
- Simplifies Z-Clamp installation
- For metal attachments
- Minimum order quantity 10

CRL Z-Clamp Lag Bolt

- \bullet Stainless screws for use with CRL's Z-Series clamps
- Simplifies Z-Clamp installation
- For wood attachments
- Minimum order quantity 10

CAT. NO.

EUZ8G

For 8 mm Glass

EUZ876G

For 8.76 mm Glass

EUZ10G

For 10 mm Glass

EUZ1076G

For 10.76 mm Glass

EUZ12G

For 12 mm Glass

EUZ1276G

For 12.76 mm Glass

DESCRIPTION

CRL Rubber gasket for EUZFB/EUZ42/EUZ48 Series Clamps

- For use with toughened or laminated glass
- Sold by the pair
- Black



EUZS6G

For 6 mm Glass

EUZS8G

For 8 mm Glass

EUZS876G

For 8.76 mm Glass

EUZS10G

For 10 mm Glass

EUZS1076G

For 10.76 mm Glass

CRL Rubber gasket for EUZSF Series Clamps

- 45 mm x 45 mm
- For use with toughened or laminated glass
- \cdot Sold by the pair
- Black



EUZLS6GL

For 6 mm Glass

EUZLS676GL

For 6.76 mm Glass

EUZLS8GL

For 8 mm Glass

EUZLS876GL

For 8.76 mm Glass

EUZLS10GL

For 10 mm Glass

EUZLS1076GL

For 10.76 mm Glass

EUZLS12GL For 12 mm Glass

EUZLS1276GL For 12.76 mm Glass

CRL Rubber gasket for EUZLSF/EUZLS42/EUZLS48 **Series Clamps**

- 55 mm x 55 mm
- For use with toughened or laminated glass
- Sold by the pair
- Black



EUZCOV

Replacement Screw cover caps

• Replacement screw cover caps for EUZ series clamps



88

Post Railing System ▼

316 GRADE STAINLESS STEEL

CAT. NO.

DESCRIPTION

CAT. NO.

DESCRIPTION



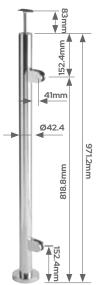
EUPR4242BBS **Brushed Stainless**

EUPR4242BPS Polished Stainless

CRL 1,100 mm Post

- 42.4 mm posts
- 316 grade stainless steel
- · Sold as a complete post kit
- For 8.76 mm, 10 mm, 10.76 mm and 12 mm glass
- Available in brushed and polished stainless steel
- No clamps provided
- 2.5 mm material





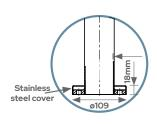
EUPR4242EBS **Brushed Stainless**

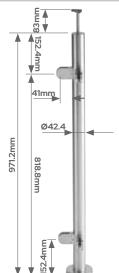
EUPR4242EPS Polished Stainless

- 42.4 mm posts
- 316 grade stainless steel
- Sold as a complete post kit
- For 8.76 mm, 10 mm, 10.76 mm and 12 mm glass

CRL 1,100 mm End Post Kit

- · Available in brushed and polished stainless steel
- · 2.5 mm material thickness





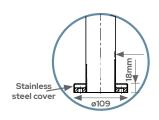
EUPR4242LBS **Brushed Stainless**


EUPR4242LPS Polished Stainless

- 42.4 mm posts
- 316 grade stainless steel
- Sold as a complete post kit • For 8.76 mm, 10 mm, 10.76 mm and 12 mm glass

CRL 1,100 mm 90° Post Kit

- · Available in brushed and polished stainless steel
- 2.5 mm material thickness





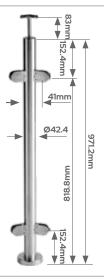
EUPR4242CBS **Brushed Stainless**

EUPR4242CPS Polished Stainless

- 42.4 mm posts
 - 316 grade stainless steel
 - · Sold as a complete post kit • For 8.76 mm, 10 mm, 10.76 mm and 12 mm glass

CRL 1,100 mm Centre Post Kit

- · Available in brushed and polished stainless steel
- 2.5 mm material thickness



EUPR4242ABS **Brushed Stainless**

EUPR4242APS Polished Stainless

• 42.4 mm posts

- 316 grade stainless steel • Sold as a complete post kit
- For 8.76 mm, 10 mm, 10.76 mm and 12 mm glass

CRL 1,100 mm 135° Post Kit

- · Available in brushed and polished stainless steel
- 2.5 mm material thickness

83 mm

CAT. NO.

DESCRIPTION


CAT. NO. **DESCRIPTION**

EUPR42BBS

CRL 1,100 mm Post

- Brushed Stainless $\, \cdot \, 50.8 \, \text{mm} \, \text{post kits} \,$

 - 316 grade stainless steelSold as a complete post kitFor 10 mm and 12 mm glass
 - 1,100 mm high
 - No clamps provided
 - 2.5 mm material thickness

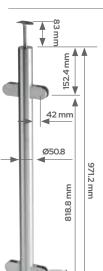


EUPR42EBS Brushed Stainless

EUPR42EPS Polished Stainless

CRL 1,100 mm End Post Kit

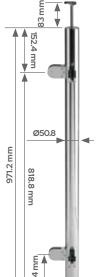
- 50.8 mm post kits
- 316 grade stainless steel
- · Sold as a complete post kit
- For 10 mm and 12 mm glass
- 2.5 mm material thickness



EUPR42CBS **Brushed Stainless EUPR42CPS**

Polished Stainless

- 50.8 mm post kits316 grade stainless steelSold as a complete post kit

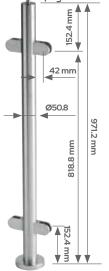


EUPR42LBS **Brushed Stainless**

EUPR42LPS Polished Stainless

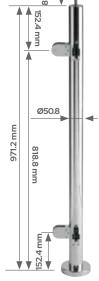
CRL 1,100 mm 90° Post Kit


- 50.8 mm post kits
- 316 grade stainless steel
- Sold as a complete post kit For 10 mm and 12 mm glass
- 2.5 mm material thickness



CRL 1,100 mm Centre Post Kit

- For 10 mm and 12 mm glass
- 2.5 mm material thickness





90

EUPR42ABS

Brushed Stainless

EUPR42APS

Polished Stainless

CRL 1,100 mm 135° Post Kit

- 50.8 mm post kits
- 316 grade stainless steel • Sold as a complete post kit
- For 8.76 mm, 10 mm, 10.76 mm and 12 mm glass
- Available in brushed and polished stainless steel
- 2.5 mm material thickness



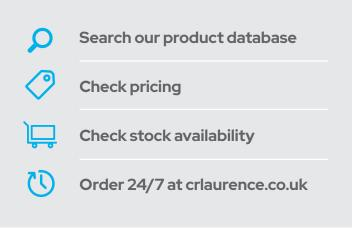
The easiest way to shop at CR Laurence

At criaurence.co.uk you have 24/7 access to thousands of quality products all just a few clicks away.

With instant access to pricing, stock availability and account information, ordering from CR Laurence has never been easier.

Our home page is regularly updated with the latest offers and newest products so you have the most up to date information at your fingertips.

It's easy to sign up for access to criaurence.co.uk but if you do need any assistance please call CRL Customer Services on 00 800 04216144.



Ideal clamps for pre-assembled postkits



63 mm



CAT. NO.

FU751012PS

Polished Stainless

EUZ51012BS

Brushed Stainless

DESCRIPTION

CRL Flat Back Glass Clamp

- For 10 mm and 12 mm glass
- The ideal clamp for use on mezzanines, partitions, railings and windbreaks
- 316 grade stainless steel
- $\bullet \, {\sf Comes} \, {\sf complete} \, {\sf with} \, {\sf gaskets} \, {\sf for} \, {\sf monolithic,} \, {\sf toughened} \, {\sf glass} \,$
- For laminated glass use the EUZ5GASK107 joints
- For support plates order EUZ5SUPPORT









63 mm

EUZ51012RPSPolished Stainless

EUZ51012RBS

Brushed Stainless

CRL Radius Back Glass Clamp

- Clamp for 50.8 mm Ø tubing
- For 10 mm and 12 mm glass
- The ideal clamp for use on mezzanines, partitions, railings and windbreaks
- 316 grade stainless steel
- $\bullet \hbox{Comes complete with gaskets for monolithic toughened glass} \\$
- For laminated glass use the EUZ5GASK107 joints
- For support plates order EUZ5SUPPORT







EUZ5GASK107

For 10.7 mm Glass

EUZ5GASK87

For 8.7 mm Glass

Gasket For EUZ5 Clamps

- Gaskets to be used with EUZ51012 clamps
- Suitable for laminated glass (tempered laminated)

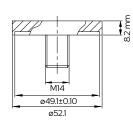


EUZ5SUPPORT

Support Plate For EUZ5 Clamps

- Bottom supporting plate to be used with EUZ51012 clamps
- $\bullet \, \text{Suitable when laminated glass (tempered laminated) is installed} \\$
- This supporting plate prevents the clamp from applying too much pressure on the surfaces of the glass





For 50.8 mm post kits

EUPR42CAPBSBrushed Stainless

Brusned Stainle

EUPR42CAPPS

Polished Stainless

For 42.4 mm post kits

EUPR4242CAPBS

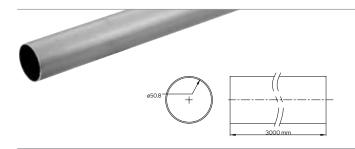
Brushed Stainless

EUPR4242CAPPS

Polished Stainless

CRL 1,100 mm Post Flat Plate Cap

- For 50.8 mm post kits
- Sold individually
- Used with European post kits
- 316 grade stainless steel



CAT. NO.

EUHR20BS Brushed Stainless

EUHR20PS

Polished Stainless

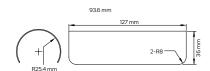
DESCRIPTION

CRL 3 m Hand Rail Tubing

- For 50.8 mm post kits
- Sold per 3 metre length
- Used with European post kits • 1.2 mm material thickness







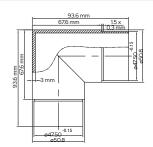
EUHR20CSS

Brushed Stainless

CRL Internal Connector

- For 50.8 mm post kits
- Used with handrail tubing
- 316 grade stainless steel





EUHR20HBS

Brushed Stainless

EUHR20HPS

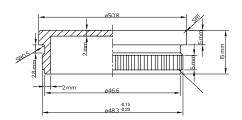
Polished Stainless

CRL 90° Corner

- For 50.8 mm post kits
- Sold individually
- Used with European post kits316 grade stainless steel







EUHR20SECBS

Brushed Stainless

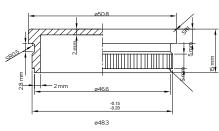
EUHR20SECPS

Polished Stainless

CRL Securing End Cap

- For 50.8 mm post kits
- Sold individually
- · Used with handrail tubing
- · 316 grade stainless steel





EUHR20ECBS Brushed Stainless

EUHR20ECPS

Polished Stainless

CRL End Cap

- For 50.8 mm post kits
- Sold individually
- · Used with handrail tubing · 316 grade stainless steel



EUHR20YBS

Brushed Stainless

EUHR20YPS

Polished Stainless

CRL Full Flange

- For 50.8 mm post kits
- · Ready-to-install
- 316 grade stainless steel

Glass Standoffs ▼

12 mm Diameter

6 mm 12 mm 19 mm 25 mm 32 mm 38 mm

CAT. NO.

Polished Stainless SOB1214PS 6 mm SOB1212PS 12 mm SOB1234PS 19 mm SOB121PS 25 mm SOB12114PS 32 mm SOB12112PS 38 mm Brushed Stainless **SOB1214BS** 6 mm **SOB1212BS** 12 mm **SOB1234BS** 19 mm **SOB121BS** 25 mm **SOB12114BS** 32 mm **SOB12112BS** 38 mm

DESCRIPTION

CRL 12 mm Diameter Standoff Base

- Made from 316 grade stainless steel and available in two finishes
- Accomplish your design objective by selecting any of six different lengths
- No internal threads
- · Use monolithic tempered glass

NOTE: please ONLY use CRL Hanger bolts

CAP12PS

Polished Stainless


CAP12BS

Brushed Stainless

CRL 12 mm Diameter Standoff Cap Assembly

- · Available in two finishes
- · Standard cap
- Made from 316 grade stainless steel

19 mm Diameter



Polished Stainless

SOB3414PS 6 mm SOB3412PS 12 mm SOB3434PS 19 mm SOB341PS 25 mm SOB34112PS 38 mm SOB342PS 50 mm SOB344PS 100 mm SOB346PS 150 mm

Brushed Stainless SOB3414BS 6 mm SOB3412BS 12 mm SOB3434BS 19 mm

SOB3434BS 19 mm SOB341BS 25 mm SOB34112BS 38 mm SOB342BS 50 mm

S0B344BS 100 mm **S0B346BS** 150 mm

Chrome

SOB3434CH 19 mm SOB341CH 25 mm SOB34112CH 38 mm SOB342CH 50 mm SOB344CH 100 mm SOB346CH 150 mm

Satin Chrome

S0B3434SC 19 mm S0B341SC 25 mm S0B34112SC 38 mm S0B342SC 50 mm S0B344SC 100 mm S0B346SC 150 mm

Brass

SOB3434BR 19 mm SOB341BR 25 mm SOB34112BR 38 mm SOB342BR 50 mm SOB344BR 100 mm SOB346BR 150 mm

Matte Black

SOB3434MBL 19 mm **SOB341MBL** 25 mm **SOB342MBL** 50 mm **SOB344MBL** 100 mm **SOB346MBL** 150 mm

Gun Metal

SOB3434GM 19 mm SOB341GM 25 mm SOB34112GM 38 mm SOB342GM 50 mm SOB344GM 100 mm SOB346GM 150 mm

CRL 19 mm Diameter Standoff Base

- Accomplish your design objective by choosing one of up to eight different lengths
- 316 grade stainless steel can be used indoors or outdoors

NOTE: please ONLY use CRL Hanger bolts



CAT. NO.

CAP34PS

Polished Stainless

CAP34BS
Brushed Stainless

CAP34CH Chrome

CAP34SC Satin Chrome CAP34BR Brass

CAP34MBL Matte Black

CAP34GM Gun Metal

DESCRIPTION

CRL 19 mm Diameter Standoff Cap Assembly

- Choice of two styles available in several popular finishes
- Standard cap
- Made from 316 grade stainless steel

25 mm Diameter





Polished Stainless SOB1014PS 6 mm SOB1012PS 12 mm SOB1034PS 19 mm SOB101PS 25 mm SOB10112PS 38 mm SOB102PS 50 mm SOB104PS 100 mm

S0B106PS 150 mm

Brushed Stainless SOB1014BS 6 mm SOB1012BS 12 mm SOB1034BS 19 mm SOB101BS 25 mm SOB10112BS 38 mm SOB102BS 50 mm SOB104BS 100 mm SOB106BS 150 mm

CRL 25 mm Diameter Standoff Base

- Accomplish your design objective by choosing one of eight different lengths
- 316 grade stainless steel can be used indoors or outdoors



CAP1PS

Polished Stainless

CAP1BS

Brushed Stainless

CRL 25 mm Diameter Standoff Cap Assembly

- Available in two finishes
- · Standard cap
- Made from 316 grade stainless steel



For more information about our product ranges take a look at our other brochures;

- Frameless Shower Door Hardware
- Adjustable Glass Balustrade Systems
- Door Hardware and Office Partition Systems
- Architectural Glass Fixings
- Oil Dynamic Hinges

For your copy call **00 800 0421 6144** email **crl@crlaurence.co.uk** or download the complete range at **crlaurence.co.uk**

32 mm Diameter

6 mm 12 mm 19 mm 25 mm

38 mm 50 mm 100 mm 150 mm

CAT. NO.

Polished Stainless **SOB11414PS** 6 mm **SOB11412PS** 12 mm **SOB11434PS** 19 mm **SOB1141PS** 25 mm **SOB114112PS** 38 mm **SOB1142PS** 50 mm **SOB1144PS** 100 mm **SOB1146PS** 150 mm

Brushed Stainless
SOB11414BS 6 mm
SOB11412BS 12 mm
SOB11434BS 19 mm
SOB1141BS 25 mm
SOB114112BS 38 mm
SOB1142BS 50 mm
SOB1144BS 100 mm
SOB1144BS 150 mm

Chrome
SOB11414CH 6 mm
SOB11412CH 12 mm
SOB11434CH 19 mm
SOB1141CH 25 mm
SOB11411CH 38 mm
SOB11412CH 50 mm
SOB1144CH 100 mm
SOB1144CH 100 mm
SOB1144CH 100 mm

Satin Chrome

SOB11414SC 6 mm

SOB11412SC 12 mm

SOB11434SC 19 mm

SOB1141SC 25 mm

SOB114112SC 38 mm

SOB1142SC 50 mm

SOB1144SC 100 mm

SOB1146SC 150 mm

Brass

SOB11414BR 6 mm SOB11412BR 12 mm SOB11434BR 19 mm SOB1141BR 25 mm SOB114112BR 38 mm SOB1142BR 50 mm SOB1144BR 100 mm SOB1146BR 150 mm

Matte Black SOB11414N

SOB11414MBL 6 mm SOB11412MBL 12 mm SOB11434MBL 19 mm SOB1141MBL 25 mm SOB1142MBL 50 mm SOB1144MBL 100 mm SOB1146MBL 150 mm

Gun Metal SOB11414GM 6 mm SOB11412GM 12 mm SOB11434GM 19 mm SOB1141GM 25 mm SOB114112GM 38 mm SOB1142GM 50 mm SOB1144GM 100 mm SOB1144GM 150 mm

DESCRIPTION

CRL 32 mm Diameter Standoff Base

- Accomplish your design objective by choosing one of up to eight different lengths
- 316 grade stainless steel can be used indoors or outdoors


NOTE: please ONLY use CRL Hanger bolts



CAP114PS Polished Stainless CAP114BS Brushed Stainless CAP114CH Chrome CAP114SC Satin Chrome CAP114BR Brass CAP114MBL Matte Black CAP114GM Gun Metal CAPF114BS Flush Cap

CRL 32 mm Diameter Standoff Cap Assembly

- Available in several popular finishes
- Flush cap also available
- Made from 316 grade stainless steel



Polished Stainless
SOB11212PS 12 mm
SOB11234PS 19 mm
SOB1121PS 25 mm
SOB112112PS 38 mm
SOB1122PS 50 mm
SOB1124PS 100 mm
Brushed Stainless
SOB11212BS 12 mm

SOB11212BS 12 mm SOB11234BS 19 mm SOB1121BS 25 mm SOB112112BS 38 mm SOB1122BS 50 mm SOB1124BS 100 mm

CRL 38 mm Diameter Standoff Base

- Infinite design options including signage, furniture and retail display
- Accomplish your design objective by choosing one of six different lengths
- Made from 316 grade stainless steel and available in two finishes
- Threaded completely through

NOTE: please ONLY use CRL Hanger bolts



CAT. NO.

CAP112PS

Polished Stainless

CAP112BS

Brushed Stainless

CAPF112BS

Flush Cap

DESCRIPTION

CRL 38 mm Diameter Standoff Cap Assembly

- Available in two finishes
- Flush cap also available
- Made from 316 grade stainless steel
- Secured with 9.5 mm x 16 mm threaded stud
- Custom sizes and finishes are also available

50 mm Diameter

Polished Stainless SOB212PS 12 mm SOB234PS 19 mm SOB21PS 25 mm SOB2112PS 38 mm SOB22PS 50 mm SOB24PS 100 mm

Brushed Stainless SOB212BS 12 mm SOB234BS 19 mm SOB21BS 25 mm SOB2112BS 38 mm SOB22BS 50 mm SOB24BS 100 mm

CRL 50 mm Diameter Standoff Base

- $\bullet \ \, \text{Inifinite design options including signage, furniture and retail display}$
- Made from 316 grade stainless steel and available in two finishes
- Threaded 25.4 mm on each end
- \bullet Accomplish your design objective by choosing one of six different lengths

NOTE: please ONLY use CRL Hanger bolts



25 mm

38 mm

50 mm

19 mm

CAP2PS

Polished Stainless

CAP2BS

Brushed Stainless

CAP2MBL

Matte Black

LPC2BS

Low Profile Cap

CRL 50 mm Diameter Standoff Cap Assembly

- Available in several popular finishes
- Made from 316 grade stainless steel
- \cdot Secured with 9.5 mm x 16 mm threaded stud
- Custom sizes and finishes are also available



TS1CH

Chrome

TS1SC

Satin Chrome

CRL 25 mm Diameter Tube Style Standoffs

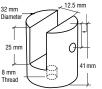
• Convenient compact design includes base, cap, stud, and washers





Square Standoffs Also Available Visit crlaurence.co.uk for more details.







SM38BS/CH

CAT. NO.

Brushed Stainless SM14BS 6 mm glass SM38BS 10 mm glass SM12BS 12 mm glass

Chrome

SM14CH 6 mm glass SM38CH 10 mm glass SM12CH 12 mm glass

Satin Chrome SM14SC 6 mm glass SM38SC 10 mm glass SM12SC 12 mm glass

Brass

SM14BR 6 mm glass SM38BR 10 mm glass SM12BR 12 mm glass

Matte Black **SM14MBL** 6 mm glass **SM38MBL** 10 mm glass **SM12MBL** 12 mm glass

Gun Metal **SM14GM** 6 mm glass **SM38GM** 10 mm glass **SM12GM** 12 mm glass

DESCRIPTION

CRL Slot Mount Standoffs

- Designed to hold 6 mm, 10 mm or 12 mm thick panels
- No drilling required for installation



RS0BA45BS

Diameter Ø 45 mm

RSOBA60BS

Diameter Ø 60 mm

CRL Langle Adjustable Standoffs

- Tested to DIN 18003-3
- \bullet Salt spray tested to DIN EN ISO 4628-2 and 4628-3
- 304 Grade Brushed Stainless Steel
- Max load: 100 kg
- $\bullet \ {\sf Consisting} \ {\sf of} :$
 - -1flat cap
 - -1spacer
 - 1 fixing disc
 - 2 EPDM washers, 2 EPDM sleeves, 2 stud bolts M10 (application depending on glass thickness)

CAT. NO.	Diameter	Wall-Glass	Stud Bolt	Glass Thickness	Cut Out
RSOBA45BS	Ø 45 mm	25 mm - 35 mm	M10x30 M10x35	16 mm - 20 mm 24 mm	Ø 22 mm Ø 22 mm
RSOBA60BS	Ø 60 mm	25 mm - 35 mm	M10x30 M10x35	16 mm - 20 mm 24 mm	Ø 26 mm Ø 26 mm



RS0B45BS

Diameter Ø 45 mm

RSOB60BS

Diameter Ø 60 mm

CRL Langle Fix Standoffs

- Tested to DIN 18003-3
- · Salt Spray tested to DIN EN ISO 4628-2 and 4628-3
- 304 Grade Brushed Stainless Steel
- Max load: 100 kg
- Consisting of:
 - -1 flat cap
 - -1spacer
 - 2 EPDM
 - -1EPDM

CAT. NO.	Diameter	Wall-Glass	Stud Bolt	Glass Thickness	Cut Out
RS0B45BS	Ø 45 mm	30 mm	M10x70	8 mm - 20 mm	Ø 22 mm
RS0B60BS	Ø 60 mm	30 mm	M10x70	10 mm - 24 mm	Ø 26 mm

CAT. NO.

RS0B2134PS Polished Stainless RS0B2134BS

Brushed Stainless

DESCRIPTION

CRL Glass Rail Standoff Base And Cap

- For use with 12 mm and 19 mm monolithic toughened glass or 13.5 mm and 21.5 mm laminated toughened glass using DuPont™ SentryGlas® Interlayers
 • Designed for steel, wood and concrete substrates
- One 19 mm diameter hole per fitting
- 51 mm diameter caps
- 316 grade stainless finish



SW2S

For 51 mm Standoffs

CRL Clear Vinyl Replacement Washer

 \bullet Protects the glass from making contact with the metal base and cap



CWK112

For 38 mm Standoffs

CWK2

For 51 mm Standoffs

CRL Replacement Washers

 \bullet Protects the glass from making contact with the metal base and cap



ACN3816S

Stainless Steel

CRL Acorn Cap Nut

- For 38 mm and 50 mm diameter standoffs
- \bullet For use with the 3/8"-16 size Allen screw or threaded rod accessories
- $\bullet \, \text{Protects threads during installation of Allen screws or threaded rod} \\$
- Improves quality of standoff installation
- 304 stainless finish



10-24 Thread Size

HN1024S

Stainless Steel

1/4"-20 Thread Size

HN1420S

Stainless Steel

HN1420Z

Zinc

5/16"-18 Thread Size

HN51618S

Stainless Steel

HN51618Z

3/8"-16 Thread Size

HN3816S

Stainless Steel

HN3816Z

Zinc

CRL Hex Nut

- For 12 mm diameter standoffs
- For 19 mm diameter standoffs
- For 32 mm diameter standoffs
- For 38 mm diameter standoffs

CRL Hanger Bolts ▼

	CAT. NO.	DESCRIPTION
	HB10241Z 25 mm - Zinc HB1024112Z 38 mm - Zinc HB10242Z 51 mm - Zinc HB1024212Z 64 mm - Zinc	CRL Hanger Bolt for 12 mm Standoffs • 10-24 UNC thread size works with all 12 mm standoff bases
	HB14112S 38 mm - Stainless HB14212S 64 mm - Stainless HB14112Z 38 mm - Zinc HB14212Z 64 mm - Zinc	CRL Hanger Bolt for 19 mm Standoffs • 1/4"- 20 UNC thread size works with all 19 mm standoff bases
	HB516112S 38 mm - Stainless HB516212S 64 mm - Stainless HB516112Z 38 mm - Zinc HB516212Z 64 mm - Zinc	CRL Hanger Bolt for 32 mm Standoffs • 5/16"- 18 UNC thread size works with all 32 mm standoff bases
	HB381125 38 mm - Stainless HB382125 64 mm - Stainless HB38112Z 38 mm - Zinc HB38212Z 64 mm - Zinc	CRL Hanger Bolt for 38 and 50 mm Ø Standoffs • 3/8" - 16 UNC thread size works with all 38 mm standoff bases
Carrage and the second second	TR3816X36S Stainless TR3816X36Z Zinc	CRL Hanger Bolt for 38 and 50 mm Ø Standoffs • 3/8" - 16 UNC thread size works with all 32 mm standoff bases • 914 mm rods can be cut to desired size for custom installations
	AS38112 38 mm AS38134 44.4 mm	CRL Allen Screw for 38 and 50 mm Ø Standoffs • Stainless finish

Further products available please visit crlaurence.co.uk

CAT. NO.

165HB416 1/4"-20 UNC

165HB1024 10-24 UNC

165HB516

5/16" UNC 165HB616 3/8" UNC

DESCRIPTION

CRL Hanger Bolt Driver

- Used to drive hanger bolt into wall easily
- For hand or electric screw driver



sow

19 mm to 32 mm

SSW12

38 mm to 50 mm

CRL Spanner Wrench for Round Standoff Cap Assembly

• Easily permits standoff cap assemblies to be tightened or loosened



EUCA300 Resin

EUCANOZZLE

EUCAPUMP


Pump

EUCASLEEVE

Sleeve

CRL Chemical Anchor System

- The strongest way to fit standoffs
- Odour free
- Sets harder than concrete
- Suitable for all substrates



Got a product query?

Contact our experienced Technical Team on 00 800 0421 6144 or email crl_uk@crlaurence.co.uk

U-Channels ▼

7.8 mm 9.9 mm

CAT. NO.

D631BA Bright Anodised **D631BN** Brushed Nickel

D631A Satin Anodised

D6310RB Oil Rubbed Bronze

D631GA Gold Anodised

D631BGA Bright Gold Anodised


D631BL Black

D631DU Duranodic Bronze

DESCRIPTION

CRL 6 mm Single Aluminium Channel

- Available in 3.66 m lengths
- Extruded aluminium U-Channel in finishes to match our sculptured series posts
- Wet glazed with clear silicone to secure glass



SDCD516BA Bright Anodised SDCD516BN Brushed Nickel SDCD516A Satin Anodised SDCD5160RB Oil Rubbed Bronze SDCD516BGA Bright Gold Anodised SDCD516MBL Matte Black

CRL Aluminium Deep U-Channel for 8 mm Glass

- · Available in 2.41 m lengths
- Deep pocket does excellent job of securing fixed panels of glass
- · Wet glazed with clear silicone to secure glass
- End caps offered to conceal ends of channel

You may also need Cat. No. EURTV408

· Use monolithic toughened glass



SDCD38BA Bright Anodised SDCD38BN Brushed Nickel

SDCD38PN Polished Nickel

SDCD380RB Oil Rubbed Bronze

SDCD38BGA Bright Gold Anodised

SDCD38MBL Matte Black

SDCD38BL Black

SDCD38BBRZ Brushed Bronze

SDCD38W White

SDCD38ABCO Antique Brushed Copper

SDCD38ABN Antique Brushed Nickel

SDCD38ABRS Antique Brass

SDCD38SB Satin Brass

SDCD38BS Brushed Stainless

SDCD38PS Polished Stainless

SDCD38PC0 Polished Copper

SDCD38GM Gun Metal

3.65 m Length

SDCD3812BA Bright Anodised

SDCD3812BN Brushed Nickel

SDCD3812A Satin Anodised SDCD3812BGA Bright Gold Anodised

SDCD3812MBL Matte Black

CRL Aluminium Deep U-channel for 10 and 12 mm glass

- · Available in 2.41 m and 3.65 m lengths
- Deep pocket does excellent job of securing fixed panels of glass
- · Wet glazed with clear silicone to secure glass
- End caps offered to conceal ends of channel
- Use monolithic toughened glass

CRL offers the biggest range of shower hardware. Call technical sales to request your SDFD04 sample pack.



Finishes



























CAT. NO.

2.41 m Lenath

SDCD12BA Bright Anodised

SDCD12BN Brushed Nickel

SDCD12A Satin Anodised

SDCD12AB Brushed Anodised

SDCD12PN Polished Nickel

SDCD12SN Satin Nickel

SDCD120RB Oil Rubbed Bronze

SDCD12BGA Bright Gold Anodised

SDCD12MBL Matte Black

SDCD12BL Black

SDCD12BBRZ Brushed Bronze

SDCD12W White

SDCD12ABCO Antique Brushed Copper

SDCD12ABN Antique Brushed Nickel

SDCD12ABRS Antique Brass

SDCD12SB Satin Brass

SDCD12BS Brushed Stainless

SDCD12PS Polished Stainless

SDCD12PCO Polished Copper

SDCD38GM Gun Metal

3.65 m Length

SDCD1212BA Bright Anodised

SDCD1212BN Brushed Nickel

SDCD1212A Satin Anodised

SDCD1212BGA Bright Gold Anodised

SDCD1212MBL Matte Black



For 10 mm Deep U-Channel (SDCD38) CRL End Cap

SDCEC38CH Chrome

SDCEC380RB Oil Rubbed Bronze

SDCEC38BR Polished Brass

SDCEC38MBL Matte Black

SDCEC38SC Satin Chrome

For 12 mm Deep U-channel (SDCD12)

SDCEC12CH Chrome

SDCEC12BN Brushed Nickel

SDCEC120RB Oil Rubbed Bronze

SDCEC12BR Polished Brass

SDCEC12MBL Matte Black

DESCRIPTION

CRL Aluminium Deep U-Channel for 12 mm Glass

- Available in 2.41 m and 3.65 m lengths
- Deep pocket does excellent job of securing fixed panels of glass Wet glazed with clear silicone to secure glass
- End caps offered to conceal ends of channel
- · Use monolithic toughened glass

• Covers open end of SDCD and DUC Series U-Channels

SDCEC38BN Brushed Nickel

SDCEC12SC Satin Chrome

SDCR38BA Bright Anodised

SDCR38BN Brushed Nickel

SDCR38MBL Matte Black

SDCR380RB Oil Rubbed Bronze


CRL Aluminium Regular U-Channel for 10 mm Glass

• Available in 2.41 m lengths

• Easy-to-install

- · Wet glazed with clear silicone to secure fixed panels of glass
- · Lower profile allows maximum glass exposure
- SDCR38BGA Bright Gold Anodised $\hbox{\bf \cdot} \, \text{Use monolithic toughened glass}$

You may also need Cat. No. EURTV408



































CAT. NO.

SDCR12BA Bright Anodised SDCR12BN Brushed Nickel SDCR12ORB Oil Rubbed Bronze

SDCR12BGA Bright Gold Anodised SDCR12MBL Matte Black

DESCRIPTION

CRL Aluminium Regular U-Channel for 12 mm Glass

- Available in 2.41 m lengths
- Wet glazed with clear silicone to secure fixed panels of glass
- · Lower profile allows maximum glass exposure
- · Use monolithic toughened glass



SDCF38BA

9.5 mm

For 8 mm to 10 mm Glass Bright Anodised

SDCF38BN

For 8 mm to 10 mm Glass Brushed Nickel

SDCF12BA

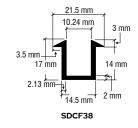
For 12 mm Glass Bright Anodised

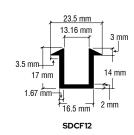
SDCF12BN

For 12 mm Glass Brushed Nickel

CRL Aluminium Recessed U-Channel for 8 to 12 mm Glass

- · Available in 2.49 m lengths
- Ideal for recessing glass and creating the "all-glass" appearance
- Top of channel angled to assist with water deflection
- Top lip helps cover edge of tile

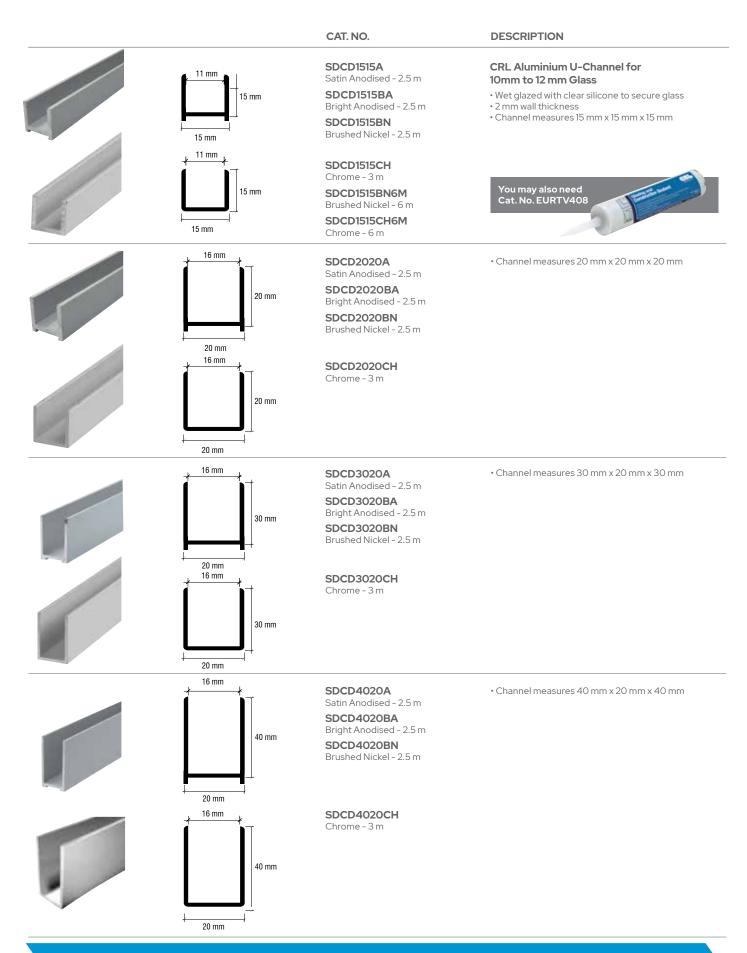




C.R. Laurence is a full service provider of architectural metals, glass fittings, and professionalgrade glazing supplies.

- Over 50,000 products available
- With over 100,000 square foot of storage space we are able to despatch your orders quicker than ever
- Specialist advice from our in-house technical team
- CRL's guarantee of quality products across our range





CAT. NO.

DESCRIPTION



SDCEC1515A Satin Anodised 15 mm x 15 mm

SDCEC1515BA Bright Anodised 15 mm x 15 mm

SDCEC1515BN Brushed Nickel 15 mm x 15 mm

SDCEC2020A Satin Anodised 20 mm x 20 mm

SDCEC2020BA Bright Anodised 20 mm x 20 mm

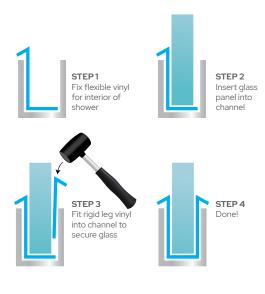
SDCEC2020BN Brushed Nickel 20 mm x 20 mm


SDCEC3020BA Bright Anodised 30 mm x 20 mm

SDCEC4020BA Bright Anodised 40 mm x 20 mm

CRL End Cap for SDCD1515/SDCD2020/ SDCD3020/SDCD4020 U-Channels







DUC516BA

Bright Anodised - 8 mm

DUC516BN

Brushed Nickel - 8 mm

DUC38BA

Bright Anodised - 10 mm

DUC38BN

Brushed Nickel - 10 mm


DUC380RB

Oil Rubbed Bronze - 10 mm

CRL Dry Glaze U-Channel With Vinyl for 8 mm and 10 mm Glass

- Available in 2.41 m lengths
- Recess in bottom channel hides caulk line
- Clear vinyl's secure glass in channel and eliminate the need for messy silicone
- Use monolithic toughened glass

Glass Hardware





CAT. NO.

WU3SASL Satin Anodised - 3 m

WU3BSASL Brushed Stainless Anodised - 3 m

WU3BASL Bright Anodised - 3 m

WU3BBASL Bright Brushed Anodised - 3 m

WU3BLSL Black - 3 m

WU3DUSL Black Bronze - 3 m

WU3PORBSL Oil Rubbed Bronze - 3 m

WU3SA240 Satin Anodised - 6 m

WU3BSA240 Brushed Stainless Anodised - 6 m

WU3BA240 Bright Anodised - 6 m

WU3BBA240 Bright Brushed Anodised - 6 m

WU3BL240 Black - 6 m

WU3ECSA Satin Anodised

WU3DU240 Black Bronze - 6 m

CRL End Caps for WU3 Shallow 25 mm U-Channel

CRL Aluminium Shallow 25 mm Wet/Dry Glaze

• Typically used at the bottom of glass panels

• Use with silicone (wet) or glazing gasket (dry) for 10 mm and

- Fits WU3 shallow 25 mm wet/dry glaze U-Channels
- · Easy-to-install with silicone sealant
- Finishes off exposed ends
- Custom finishes available

DESCRIPTION

U-Channel

12 mm glass

· Available in 3 m or 6 m lengths

• Matching end caps sold separately



WU3ECBS Brushed Stainless WU3ECBSA Brushed Stainless Anodised

WU3ECPS Polished Stainless

WU3ECBA Bright Anodised

WU3ECBBA Bright Brushed Anodised

WU3ECSB Satin Brass

WU3ECPB Polished Brass

WU3ECBL Black

WU3ECDU Black Bronze



WU1BBASL Bright Brushed Anodised - 3 m WU1BLSL Black - 3 m

WU1DUSL Black Bronze - 3 m

WU1PORBSL Oil Rubbed Bronze - 3 m

WU1WSL White - 3 m

WU1SA240 Satin Anodised - 6 m

WU1BSA240 Brushed Stainless Anodised - 6 m

WU1BA240 Bright Anodised - 6 m

WU2BBA240 Bright Brushed Anodised - 6 m

WU1BL240 Black - 6 m

WU1DU240 Black Bronze - 6 m

CRL Aluminium Deep 38 mm Wet/Dry Glaze

- Available in 3 m or 6 m lengths
- Typically used at the top of glass panels
- Use with silicone (wet) or glazing gasket (dry) for 10 mm and 12 mm glass
- Typically used at the bottom of glass panels
- Matching end caps sold separately



WU1ECSA Satin Anodised

WU1ECBS Brushed Stainless

WU1ECBSA Brushed Stainless Anodised

WU1ECPS Polished Stainless

WU1ECBA Bright Anodised

WU1ECBBA Bright Brushed Anodised

WU1ECSB Satin Brass

WU1ECPB Polished Brass

WU1ECBL Black

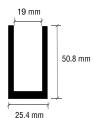
WU1ECDU Black Bronze

CRL End Caps for WU1 Deep 38 mm U-Channel

- Fits WU1 deep 38 mm wet/dry glaze U-Channels
- · Easy-to-install with silicone sealant
- Finishes off exposed ends

Glass Hardware





CAT. NO.

WU2SASL Satin Anodised - 3 m

 $\pmb{WU2BSASL} \ Brushed \ Stainless \ Anodised - 3 \ m$

WU2BASL Bright Anodised - 3 m

WU2BBASL Bright Brushed Anodised - 3 m

WU2BLSL Black - 3 m

WU2DUSL Black Bronze - 3 m

WU2SA240 Satin Anodised - 6 m

WU2BSA240 Brushed Stainless Anodised - 6 m

WU2BA240 Bright Anodised - 6 m

WU2BBA240 Bright Brushed Anodised - 6 m

WU2BL240 Black - 6 m

WU2DU240 Black Bronze - 6 m

DESCRIPTION

CRL Aluminium Deep 51 mm Wet/Dry Glaze U-Channel

- Available in 3 m or 6 m lengths
- Typically used at the top of glass panels
- Use with silicone (wet) or glazing gasket (dry) for 10 mm and 12 mm glass
- · Matching end caps sold separately

E 8005

WU2ECSA Satin Anodised

WU2ECBS Brushed Stainless

WU2ECBSA Brushed Stainless Anodised

WU2ECPS Polished Stainless

WU2ECBA Bright Anodised

WU2ECBBA Bright Brushed Anodised


WU2ECSB Satin Brass

WU2ECBL Black

WU2ECDU Black Bronze

CRL End Caps for WU2 Deep 51 mm U-Channel

- Fits WU2 deep 51 mm wet/dry glaze U-Channels
- · Easy-to-install with silicone sealant
- · Finishes off exposed ends



Black Finish

RG38100 10 mm Glass 30 m Length Roll

RG38500 10 mm Glass 152 m Length Roll

RG12100 12 mm Glass 30 m Length Roll

RG12500 12 mm Glass 152 m Length Roll

Grey Finish

RGG38100 10 mm Glass 30 m Length Roll

RGG12100 12 mm Glass 30 m Length Roll

CRL Roll-In Glazing Gasket

- Roll-in glazing gasket for 10 mm and 12 mm glass
- Eliminates the need for silicone
- Black colour material can be used with all finishes of our wet/dry U-Channel
- For use with WU1, WU2, WU3 channel



There are even more products online...

At CRL we offer over 50,000 products, if you can't find what you're looking for in this brochure visit our website at www.crlaurence.co.uk or call us on 00 800 0421 6144.

Glass Hardware



CAT. NO.

EZCC88 8.8 mm, Laminated Glass EZCC10 10 mm, Toughened Glass EZCC108 10.8 mm, Laminated Glass EZCC12 12 mm, Toughened Glass EZCC128 12.8 mm, Laminated Glass

DESCRIPTION



- Provides a clear slimline finish between two glass panels
- Excellent adhesion from pre-applied high bond tape
- 3 m lengths





EZCL10 10 mm, Toughened Glass **EZCL12** 12 mm, Toughened Glass **EZCL128** 12.8 mm, Laminated Glass

CRL Clear Glass Joint System 90° Corner Protection Strip

- $\bullet \ \mathsf{Provides} \ \mathsf{a} \ \mathsf{clear} \ \mathsf{slimline} \ \mathsf{finish} \ \mathsf{between} \ \mathsf{two} \ \mathsf{glass} \ \mathsf{panels}$
- Excellent adhesion from pre-applied high bond tape
- · 3 m lenaths





EZCT10 10 mm, Toughened Glass **EZCT108** 10.8 mm, Laminated Glass **EZCT12** 12 mm, Toughened Glass

CRL Clear Glass Joint System 3-Way Partition Strip

- Provides a clear slimline finish between two glass panels
- Excellent adhesion from pre-applied high bond tape
- 3 m lengths





EZCE10 10 mm, Toughened Glass EZCE108 10.8 mm, Laminated Glass EZCE12 12 mm, Toughened Glass EZCE128 12.8 mm, Laminated Glass

CRL Clear Glass Joint System Abutment Strip

- $\bullet \ \mathsf{Provides} \ \mathsf{a} \ \mathsf{clear} \ \mathsf{slimline} \ \mathsf{finish} \ \mathsf{between} \ \mathsf{two} \ \mathsf{glass} \ \mathsf{panels}$
- Excellent adhesion from pre-applied high bond tape
- \cdot 3 m lengths

CAT. NO.



DESCRIPTION

CRL Clear Glass Joint System 180° In-Line 2-Way Partition Strip

- Clips over the glass joint
- 3 m lengths
- Does not feature clear high bond tape





CLON210 10 mm, Toughened Glass CLON2108 10.8 mm, Laminated Glass CLON212 12 mm, Toughened Glass CLON2128 12.8 mm, Laminated Glass

CRL Clear Glass Joint System 90° 2-Way Partition Strip

- · Clips over the glass joint
- Excellent adhesion from pre-applied clear high bond tape
- 3 m lengths





CLON310 10 mm, Toughened Glass CLON3108 10.8 mm, Laminated Glass CLON312 12 mm, Toughened Glass CLON3128 12.8 mm, Laminated Glass

CRL Clear Glass Joint System 90° 3-Way Partition Strip

- Clips over the glass joint
- Excellent adhesion from pre-applied clear high bond tape
- 3 m lengths

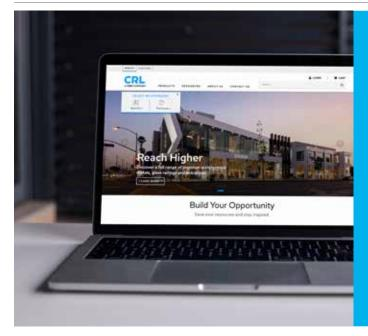




CLON410 10 mm, Toughened Glass CLON4108 10.8 mm, Laminated Glass CLON412 12 mm, Toughened Glass CLON4128 12.8 mm, Laminated Glass

CRL Clear Glass Joint System 135° 2-Way Partition Strip

- Clips over the glass joint
- Excellent adhesion from pre-applied clear high bond tape
- 3 m lengths



At criaurence.co.uk there are thousands of quality products just a few clicks away. With instant access to the latest pricing and availability you have all the information you need at the click of a mouse.

Our home page is regularly updated with all of the latest products and offers so you have the most up to date information at your fingertips.



From portable partition screens to floor mounted moveable screens, our range of protective screen fittings make it simple to create a hygiene barrier that still enables colleagues, staff and customers to interact.

Fittings for both interior and exterior environments are included and can be chosen in a range of finishes so as to blend in with the environment.

CAT. NO.

Me

PPS600MBL

Matte Black - Up to Max 600 mm Screen Height

PPS600BS

Brushed Stainless - Up to Max 600 mm Screen Height

PPS800MBL

Matte Black - Up to Max 800 mm Screen Height

PPS800BS

Brushed Stainless - Up to Max 800 mm Screen Height

PPS1000MBL

Matte Black - Up to Max 1000 mm Screen Height

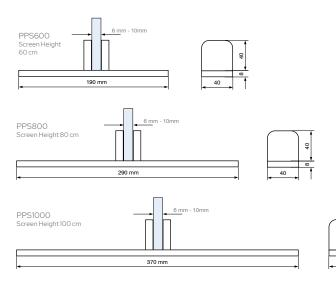
PPS1000BS

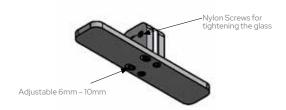
Brushed Stainless - Up to Max 1000 mm Screen Height

DESCRIPTION

Portable Partition Screen Fitting

- Support for tempered or laminated glass or acrylic screen
- Adjustable thickness 6 mm 10 mm
- Anti-slip base
- Recommended: 2 Fittings / metre, 3 Fittings / 1.5 metre







Got a product query?

Contact our experienced Technical Team on **00 800 0421 6144** or email **crl@crlaurence.co.uk**

CAT. NO.

D990A12E

Satin Anodised - End Part

D990BL12E

Matte Black - End Part

D990A12C

Satin Anodised - Centre Part

D990BL12C

Matte Black - Centre Part

D990A12CR

Satin Anodised - Corner Part

D990BL12CR

Matte Black - Corner Part

D990A123W

Satin Anodised - 3 Way Part

D990BL123W

Matte Black - 3 Way Part

D990A124W

Satin Anodised - 4 Way Part

D990BL124W

Matte Black - 4 Way Part

DESCRIPTION

Aluminium Partition Posts - 12"

- 5 standard configurations end, centre, corner, 3-way, 4-way
- $\hbox{\bf \cdot} \ {\sf Aluminum\ tubing\ with\ full\ length\ channels\ for}$ 6 mm thick glass
- ${\boldsymbol{\cdot}}$ Top cap and mounting base included
- Use Monolithic Toughened Glass















- 5 standard configurations end, centre, corner, 3-way, 4-way
- · Aluminum tubing with full length channels for 6 mm thick glass
- Top cap and mounting base included
- Use Monolithic Toughened Glass



D990A18E

Satin Anodised - End Part

D990BL18E

Matte Black - End Part

D990A18C

Satin Anodised - Centre Part

D990BL18C

Matte Black - Centre Part

D990A18CR

Satin Anodised - Corner Part

D990BL18CR

Matte Black - Corner Part

D990A183W

Satin Anodised - 3 Way Part

D990BL183W

Matte Black - 3 Way Part D990A184W

Satin Anodised - 4 Way Part D990BL184W

Matte Black - 4 Way Part

CAT. NO.

D990A24E

Satin Anodised - End Part

D990BL24E

Matte Black - End Part

D990A24C

Satin Anodised - Centre Part

D990BL24C

Matte Black - Centre Part

D990A24CR

Satin Anodised - Corner Part

D990BL24CR

Matte Black - Corner Part

D990A243W

Satin Anodised - 3 Way Part

D990BL243W

Matte Black - 3 Way Part

D990A244W

Satin Anodised - 4 Way Part

D990BL244W

Matte Black - 4 Way Part

Aluminium Partition Posts - 30"

DESCRIPTION

6 mm thick glass

Aluminium Partition Posts - 24"

Top cap and mounting base included

• Use Monolithic Toughened Glass

• Aluminum tubing with full length channels for

• 5 standard configurations – end, centre, corner, 3-way, 4-way

- 5 standard configurations end, centre, corner, 3-way, 4-way
- Aluminum tubing with full length channels for 6 mm thick glass
- Top cap and mounting base includedUse Monolithic Toughened Glass

D990A30E

Satin Anodised - End Part

D990BL30E

Matte Black - End Part

D990A30C

Satin Anodised - Centre Part

D990BL30C

Matte Black - Centre Part

D990A30CR

Satin Anodised - Corner Part

D990BL30CR

Matte Black - Corner Part

D990A303W

Satin Anodised - 3 Way Part

D990BL303W Matte Black - 3 Way Part

D990A304W

Satin Anodised - 4 Way Part

D990BL304W

Matte Black - 4 Way Part



Centre

6406412

114



6406512



Corner

6406412

Satin Anodised - Centre Post

6409312

Matte Black - Centre Post

6406512

Satin Anodised - End Post

6409412

Matte Black - End Post

6406312

Satin Anodised - Corner Post

6409512

Matte Black - Corner Post

Aluminium Partition Posts - 12"

- For use with 6 mm glazing
- · Available in satin anodised, buffed brite anodised, duranodic bronze
- Use Monolithic Toughened Glass



Freephone: 00 800 0421 6144

6406418 6406518

CAT. NO.

6406418

Satin Anodised - Centre Post

6409418

Matte Black - Centre Post

6406518

Satin Anodised - End Post

6409518

Matte Black - End Post

6406318

Satin Anodised - Corner Post

6409318

Matte Black - Corner Post

DESCRIPTION

Aluminium Partition Posts - 18"

- For use with 6 mm glazing
- · Available in satin anodised, buffed brite anodised, duranodic bronze
- Use Monolithic Toughened Glass







6406524



Corner

6406318

6406324

6406424

Satin Anodised - Centre Post

6409424

Matte Black - Centre Post

6406524

Satin Anodised - End Post

6409524

Matte Black - End Post

6406324

Satin Anodised - Corner Post

6409324

Matte Black - Corner Post

Aluminium Partition Posts - 24"


- For use with 6 mm glazing
- · Available in satin anodised, buffed brite anodised, duranodic bronze
- Use Monolithic Toughened Glass





With over 100,000 square foot of storage space we are able to despatch your orders quicker than ever.

Orders are shipped daily from the CRL Warehouse via our trusted carriers. Orders are generally received next day. See our service and shipping information on page 201 or at www.crlaurence.co.uk



CAT. NO.

DDSPROF1LESA

Satin Anodised - DDS profile, 3 m

DDSLSA

Satin Anodised - DDS 90 deg. profile, 3 m $\,$

DDSFFSA

Satin Anodised - DDS base fixed flange, with top cap

DDSFSBSA

Satin Anodised - DDS free standing base plate, with top cap

DDS2G

DDS 2 mm thickness gasket, 3 m

DDS4G

DDS 4 mm thickness gasket, 3 m $\,$

DDS6G

DDS 6 mm thickness gasket, 3 m $\,$

DDSICB

DDS internal corner bracket

DDSEC

DDS End caps (set of 2)

DDSPS6

DDS Plastic support, for 6 mm glass

DDSPS8

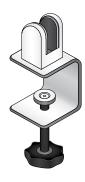
DDS Plastic support, for 8 mm glass

DESCRIPTION

Desktop Design System

- A new and innovative range of desktop and countertop designs from CRL
- Using a modular system the installer can create glass screens of varying heights for either fixed or freestanding solutions
- A base profile with corner connectors provides one useful solution or the same profile can be used as post supports to be fixed back to the surface or to free standing feet





MDSCLAMP

Moveable Desktop Screen Clamp

- This new innovative clamp from CRL allows screens to be temporarily installed either parallel or perpendicular to the surface edge without damaging the desk or work surface
- This solution provides space saving benefits allowing the glass screen to be fixed close to the edge of the surface
- CRL square or D shaped glass clamps to be ordered separately to be fixed to the moveable desktop screen clamp. Call Technical Sales for further assistance



Brushed Stainless Steel

CRL Glass Clamp

- For a glass thickness of 6 mm to 10 mm
- · 316 grade stainless steel
- \bullet Maximum holding capacity 8 kg per clamp based on 4 clamps being used
- (L) 55 mm, (H) 55 mm, (Y) 17 mm

63 mm 30 mm

CAT. NO.

EUZFBBN

Brushed Nickel

EUZFBCH

Chrome

EUZFBBS

Brushed Stainless

EUZFBPS

Polished Stainless

DESCRIPTION

CRL Large D Shape Flat Back Clamp

- \bullet For 8 mm to 12.76 mm toughened or laminated glass
- The ideal clamp for use on mezzanines, partitions, railings and windbreaks
- Steel pin included for additional glass support
- Rubber gasket not included
- Please order the following rubber gaskets to suit: CAT.NO. EUZ8G for 8 mm glass

CAT.NO. EUZ876G for 8.76 mm glass

CAT.NO. EUZ10G for 10 mm glass

CAT.NO. EUZ1076G for 10.76 mm glass CAT.NO. EUZ12G for 12 mm glass

CAT.NO. EUZ1276G for 12.76 mm glass



EUZSFBBN

Brushed Nickel

EUZFSBCH

Chrome

EUZSFBBS

Brushed Stainless

EUZSFBPS

Polished Stainless

CRL Square Type Flat Back Clamp

- For 6 mm to 10.76 mm glass
- The ideal clamp for use on mezzanines, partitions, railings and windbreaks
- Steel pin not included
- Rubber gasket not included
- Please order the following rubber gaskets to suit:

CAT.NO. EUZS6G for 6 mm glass

CAT.NO. EUZS8G for 8 mm glass

CAT.NO. EUZS876G for 8.76 mm glass

CAT.NO. EUZS10G for 10 mm glass

CAT.NO. EUZS1076G for 10.76 mm glass



E214A

Two-Way Aluminium 90 Degree Glass Connector

3-Way 90 Degree Aluminium Glass Connector

E414A

Anodised Aluminium 4-Way 90 Degree Glass Connector

E180A

Anodised Aluminium Two-Way 180 Degree Glass Connector

Glass Corner Connectors

- Chrome finish
- · Lightweight, Strong, and Durable
- Connectors for 5 to 6 mm Glass
- Ideally suited for "High Tech" looking modular display systems
- Two-Way 90 degree Connectors are used for connecting vertical and horizontal corners of display
- The infill panels are secured with nylon tipped screws; no drilling of the glass or other material is required



SGC90TCH

Polished Chrome

SGC90TBN

Brushed Nickel

CRL Top Mount Clamps - Square 90 Degree Glass-to-Glass T-Junction Clamp

- · A nice option to more traditional u-channel, in that the clamps help the appearance of an 'all-glass' look
- Glass fabrication required to accommodate clamps
- Use monolithic tempered glass
- For 10 to 12 mm glass
- Solid brass

CAT. NO.

SGC90CH Polished Chrome

SGC90BN

Brushed Nickel

DESCRIPTION

CRL Top Mount Clamps - Square 90 Degree Glassto-Glass T-Junction Clamp

- · A nice option to more traditional u-channel, in that the clamps help the appearance of an 'all-glass' look
- Glass fabrication required to accommodate clamps
- Use monolithic tempered glass
- For 10 to 12 mm glass
- Solid brass



SGC037CH Polished Chrome

SGC037BN

Brushed Nickel

CRL Top Mount Clamps - Fixed Panel Square Clamp With Small Leg

- Made of duplex 2205 stainless steel
- Does not require holes in the glass
- Perfect for bracing glass partitions, windscreens, sound walls, and pool fencing panels
- For 10 to 12 mm glass



SGC039CH

Polished Chrome

SGC039BN

Brushed Nickel

CRL Top Mount Clamps - Fixed Panel Square Clamp With Large Leg

- Larger leg covers more wall surface
- Use monolithic toughened glass
- Requires 19 mm hole in glass
- · Clamps contribute to 'all-glass' appearance
- For 10 to 12 mm glass



SOGC90CH


Polished Chrome

SOGC90BN

Brushed Nickel

CRL Top Mount Clamps - Sleeve Over Glass Clamp 90 Degree

- Use monolithic tempered glass
- For 8 to 12 mm thick glass
- Assists with shear forces
- · Holds glass panels in position while sealant cures
- · Solid brass



SOGCT90CH

Polished Chrome


SOGCT90MBL

Matte Black

SOGCT90BN Brushed Nickel

CRL Top Mount Clamps - 90 Degree "Sleeve Over" **T-Junction Glass Clamp**

- · Assists with shear forces
- Holds glass panels in position while sealant cures
- Use monolithic tempered glass
- For 8 to 12 mm thick glass
- · Solid brass



8 mm glass DUC516BA

Bright Anodised

DUC516BN **Brushed Nickel**

10 mm glass

DUC38BA

Bright Anodised

DUC38BN Brushed Nickel

CRL Dry Glaze U-Channel With Vinyl for 8 and 10 mm glass

- · Clear vinyls secure glass in channel and eliminate the need for messy silicone
- · Recess in bottom channel hides caulk line
- DUC38 can be used with 8mm glass where RV8DUC rigid vinyl is used (available separately)
- Individually packaged
- · 2.49 m length
- Solid brass

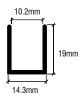
NOTE: glass is not included

SDCD516XX











CAT. NO.

8 mm glass

SDCD516BA

Bright Anodised

SDCD516BN

Brushed Nickel

SDCD516MBL Matte Black

10 mm glass

SDCD38BA Bright Anodised

SDCD38BN

Brushed Nickel

SDCD38MBL

Matte Black

12 mm glass SDCD12BA

Bright Anodised

SDCD12BN

Brushed Nickel SDCD12MBL

Matte Black

DESCRIPTION

CRL Aluminium U Channels for 8, 10 and 12 mm glass

- Available in 2.49 m lengths
- Wet glaze with clear silicone
- Extremely versatile extrusion in up to 5 popular finishes see crlaurence.co.uk



EUMB8SA

Satin Anodised - 8 mm Glass

EUMB8BN

Brushed Nickel - 8 mm Glass

EUMB10SA

Satin Anodised - 10 mm Glass

EUMB10BN Brushed Nickel - 10 mm Glass

EUMB12SA

Satin Anodised - 12 mm Glass

EUMB12BN

Brushed Nickel - 12 mm Glass

CRL Clamping Profile

- Sold per 4 metre length
- Includes L shaped channel, cladding, gaskets and glass spacers









To secure 12mm glass, order gasket RG12100

WU3SASL

Satin Anodised - 25.4 mm Depth

WU3BSASL

Brushed Satin Anodised - 25.4 mm Depth

WU3BASL

Bright Anodised - $25.4\,\mathrm{mm}$ Depth

WU1SASL

Satin Anodised - 38 mm Depth

WU1BSASL Brushed Satin Anodised - 38 mm Depth

WU1BASL

Bright Anodised - 38 mm Depth

WU2SASL

Satin Anodised - 51 mm Depth

WU2BSASL

Brushed Satin Anodised - $51\,\mathrm{mm}$ Depth

WU2BASL

Bright Anodised - $51\,\mathrm{mm}$ Depth

RG38100

Gasket - Used with 10 mm glass

RG12100

Gasket - Used with 12 mm glass

CRL Wet/Dry Glaze U-Channel

- Typically used at the bottom of glass panels
- Use with silicone (wet) or glazing gasket (dry) for 10 and 12 mm toughened glass
- 3 m stock lengths
- Also available in 6 m stock length





CAT. NO.

SST5

127 mm Diameter

SST7

178 mm Diameter

DESCRIPTION

CRL Brushed Stainless Steel Speak-Thru

- Designed to eliminate drafts
- Provides natural voice transmission
- \bullet Offset slots in front and rear prevent tampering from the outside
- Two sets of screws accommodate glazing from 6 to 32 mm thick



N666

153 mm Diameter

N777

178 mm Diameter

CRL Bullet Resistant Speak-Thru

- Louvers spaced to deflect projectiles
- $\bullet \, \mathsf{Made} \, \mathsf{of} \, \mathsf{heavy} \, \mathsf{stainless} \, \mathsf{steel} \, \mathsf{with} \, \mathsf{brushed} \, \mathsf{finish} \,$
- Designed for use with bullet resistant glass, acrylic or polycarbonate
- Accommodates glazing thicknesses from 30 to 48 mm
- Optional spacer rings available for use with glazing materials less than 30 mm thick



834A

127 mm Diameter - Satin Anodised

834DU

127 mm Diameter - Duranodic Bronze Aluminum

CRL Aluminum No-Draft Speak-Thru

- · Eliminates drafts
- · Theft-proof locking device
- Easy-to-install
- Designed to allow audible transmission of voice requests at ticket windows, box offices, and more
- Prevent tampering from the outside, and stop drafts to the interior
- Each unit is individually boxed with gaskets and mounting screws for installation on glass from 6 mm to 12 mm thick



425A 405DU

405A

102 mm Diameter - Satin Anodised

405DU

102 mm Diameter - Duranodic Bronze

425A

152 mm Diameter - Satin Anodised

425DU

152 mm Diameter - Dark Bronze

CRL Covered Speak-Thru - Metal Cover

- Screened opening for insect free environment
- 102 and 152 mm models available in two finishes



410A

102 mm Diameter - Satin Anodised

410DU

102 mm Diameter - Dark Bronze

430A

152 mm Diameter - Satin Anodised

430DU

152 mm Diameter - Dark Bronze

CRL Covered Speak-Thru - Lucite Cover

- Screened opening for insect free environment
- 102 And 152 mm models available in two finishes

120

CRL Posiglaze Adjustable Glass Screen System





For a standard 3 m surface mount installation, the following components will be required:

1x3 m Surface Mount Base Shoe 2 x 3 m Top Clip 1x Clamp kit to suit specified glass thickness 1x Spanner

EPGDSV

Brushed Stainless Steel Anodised finish

EPGDBL

Black Anodised finish

DESCRIPTION

CRL Surface Mount Base Shoe

- For use with 12 to 21.52 mm glass
- \cdot Predrilled first hole from edge of base shoe: 100 mm
- Predrilled centre-to-centre hole distance: 200 mm
- \bullet Hole suited to 12 mm fixing bolt and counter bored to sink the bolt head
- 3 m length



EPGTSBL

Black Plastic

EPGTSSV

Silver

CRL Top Clip

- Holds the gasket
- Pressed onto the channel at the end of the installation
- \bullet Covers the clamps from and prevents debris from entering the channel
- · 3 m length



EPG12SET 12 mm Glass

EPG15SET 15 mm Glass

EPG19SET 19 mm Glass

EPG13SET 13.52 mm Glass

EPG17SET 17.52 mm Glass

EPG21SET 21.52 mm Glass

CRL Clamp Kits

- Includes components for a 3 m length of base shoe
- Glass clamps have a ±1 mm tolerance to accommodate varying interlayer thicknesses in the glass
- Includes the clamp bars which sit into the top mould of the clamps and the clamp bolts which screw into the bars and are then undone to hold the glass in place. These are undone and tightened each side allowing the glass alignment
- Includes 6 m gasket to suit glass thickness

CRL Spig-Lite Pro Adjustable Glass Screen System





CAT. NO.

ESP1G

Spig-Lite Pro Spigot

ESP1GSAMPLE

Spig-Lite Pro Sample

For a standard 1 m glass balustrade, the following components will be required:

2 x Spigots

2 x Clamps

4 x Top Clips

1x1m length Gasket

1x Spanner

DESCRIPTION

CRL Spigot

- For use with 12 to 21.52 mm glass
- Pre-drilled in the centre
 Pre-finished Graphite Grey



ESP1GTCL

12 and 15 mm Glass

ESP1GTCS

17.52 and 21.52 mm Glass

CRL Top Clip

- Holds the gasket
- Pressed onto the channel at the end of the installation
- Pre-finished Graphite Grey



ESP1G12C 12 mm Glass

ESP1G15C 15 mm Glass

ESP1G17C 17 mm Glass

ESP1G21C 21.52 mm Glass

CRL Clamp Kits

- \bullet Glass clamps have a $\pm\,1\,\text{mm}$ tolerance to accommodate varying interlayer thicknesses in the glass
- \bullet Includes the clamp bars which sit into the top mould of the clamps and the clamp bolts which screw into the bars and are then undone to hold the glass in place. These are undone and tightened each side allowing the glass alignment



ESP1GGL 12, 17.52 and 21.52 mm Glass ESP1GGS 15 mm Glass

CRL Gasket

•1m length



Your safety is our prime concern, and our wide range of industry leading Personal Protective Equipment will ensure you stay safe on the job.

From gloves to goggles, we are the one-stop shop



CAT. NO.

0601 152 mm

06012 203 mm

Best Seller

DESCRIPTION

CRL Cut Resistant Level 5 Wrist Guard

- Our best value Wrist Guard
- · Hook & Loop fastening
- Sold by the pair
- ·BSEN 388 3-5-4-4
- Can be worn on either arm
- Durable and Comfortable

Tested to BS EN 388 3-5-4-4



4X2259M 229 mm

4X2257M

178 mm

Nylon Wrist Protectors

- Lightweight and flexible
- Available in two lengths
- ANSI Level 2 cut protection
- Sold only by the pair
- · Not certified to BS EN 388 Classed as minimal risk
- Can be worn on either arm
- Durable and Comfortable



063710

254 mm

063714 356 mm

063718 457 mm

CRL Marigold Sleeves

•BS EN 3881-3-4-X

Tested to BS EN 388 1-3-4-X

CAT. NO.

DESCRIPTION

0606

CRL Gristle Gloves

- $\hbox{\bf \cdot} \ Lightweight cotton gloves with knitted wrists$
- $\bullet \ {\sf Fully} \ {\sf dipped} \ {\sf polyurethane} \ {\sf coating} \ {\sf for} \ {\sf improved} \ {\sf grip}$
- Not certified to BS EN 388
- Classed as minimal risk
- One size



06062

Blue Textured Latex Gloves

- Medium weight crinkle natural rubber coating
- 100% cotton jersey liner
- · BS EN 388 1-1-3-1

Tested to BS EN 388 1-1-3-1



0626 Medium

0627 Large

CRL Powerflex + Performance Glove

- Excellent cut resistance and grip
- Protects against cuts, punctures and slashes
- Cut level 4
- Sold in pairs
- ·BSEN 388 3-4-4-4

Tested to BS EN 388 3-4-4-4



300KVS Small

300KVM Medium

300KVL Large

300KVXL Extra Large

CRL Atlas® Cut-Resistant Gloves

- The perfect glove for glass fabricators
- Ergonomic fit as well as an outstanding grip
- ANSI cut resistance: 3
- Comes in 4 sizes



0630 Medium

0630A Large

Easyflex Light Nitrile Gloves

• BS EN 388 2-1-1-1





06375

0637M Medium

0637L Large

0637XL Extra Large

CRL Mariflex Industrial Gloves

- Protects against cuts, punctures and slashes
- · Sold in pairs
- BS EN 388 3-1-4-3

Tested to BS EN 388 3-1-4-3



962FDS

962FDM

Medium 962FDL

Large

962FDXL Extra Large

CRL Fuzzy Duck® PVC Gloves

- Breathable PVC coating keeps hands cool
- Two-piece jersey liner for comfort
- Excellent gripping properties on glass
- Four sizes to assure a perfect fit
- BS EN 388 3-1-2-1

Tested to BS EN 388 3-1-2-1

	CAT. NO.	DESCRIPTION
	10	CRL Knit Wrist Smooth Palm Gloves • For handling glass and sheet metal • Smooth rubber coating for glass use • Fleece-like lined interior
মূল ক্ষা	12W	CRL Gauntlet Cuff Wrinkle Finish Natural Rubber Palm Gloves • For handling glass and sheet metal • Wrinkled to prevent slippage • Fleece-like lined interior • Flexible natural rubber coating
	GRIPL Large GRIPXL Extra Large GRIP2X Extra Extra Large	CRL GripPro Impact Performance Gloves • Shock absorbing Impact-X™ padding • Heavy-Duty Elastic Hook & Loop closure • Lightweight and Durable RhinoTex™ synthetic leather palm • Not certified to BS EN 388 - Classed as minimal risk
	8K	CRL Knit Wrist Cotton Gloves • White 100% cotton for light duty work • Washable • Knitted wrist bands
	0624	Cutter's Apron Green heavy duty apron Lined reinforced front and pocket Tested BS EN 388 4-5-4-2 Tested to BS EN 388 4-5-4-2
	0602B	Leather Apron Without Bib Chrome leather Not Certified to BS EN 388 - classed as minimal risk
	2235	Plastic Apron • Full splash protection • Comfortable, lightweight and washable • General purpose apron for use in wet conditions • 1,092 mm long

CAT. NO.

993898MD Medium

993898LG Large

993898XL Extra Large

DESCRIPTION

CRL Cut Protection Polo Shirt

- Dark blue with grey sleeves
- · Maximum cut and puncture resistance
- $\bullet\, \mathsf{Offers}\, \mathsf{both}\, \mathsf{style}\, \mathsf{and}\, \mathsf{comfort}$
- Cordura® material reinforcement in the belly area
- \bullet Tested to EN 388 Cut Level five and a puncture rating of four



PKJ153MD Medium

PKJ153LG Large

PKJ153XL Extra Large

CRL Cut Protection Jacket

- Provides maximum protection
- Heavy-duty and durable
- Provides cut resistance to level five for the arms and shoulders and a puncture rating of three
- The exterior design features a snap closure front and two front flap pockets, while the inside has a comfortable poly-cotton liner



0604

Handling Lap Without Thumb Hole

• Soft rubber for extra grip



HG245

CRL Glass Hand Pad

- Heavy-duty rubber holds glass firmly
- 124 mm x 172 mm hand pad
- 25 mm diameter thumb hole



CL0210 Clear Lens

CRL Radians® Vector™ Safety Glasses

- Great protection
- Classic design
- 100% polycarbonate lens that meets the ANSI Z87.1-1989 Standard
- Distortion-free with fog and scratch resistance built in



0607

CRL Safety Goggles

- Strong lightweight goggles with good clear vision and ventilated sides to prevent misting
- They offer comfort and protection against flying particles, dust and splash
- ${}^{\raisebox{-3pt}{\text{\circle*{1.5}}}}$ Tested to BS EN 166 type F and GGF approved



0608

CRL Lightweight Visitor Spectacles

- Distortion free, anti-glare clear lenses
- Can be worn with or without prescription glasses
- $\bullet \ \mathsf{Feature} \ \mathsf{exclusive} \ \mathsf{wrap}\text{-}\mathsf{around} \ \mathsf{side} \ \mathsf{shields}, \mathsf{and} \ \mathsf{an} \ \mathsf{anti}\text{-}\mathsf{glare} \ \mathsf{brow} \ \mathsf{guard}$
- $\bullet \, \mathsf{Impact} \, \mathsf{resistant} \, \mathsf{polycarbonate} \, \mathsf{spectacles}$

CAT. NO.

DESCRIPTION

CRLMASK

CRL Disposable Face Mask

• Pack of 50



ES986

CRL Disposable Foam Ear Plugs

- Economical ear protection
- 200 wrapped pairs per box



347

CRL Armadillo Knee Pads

- $\bullet \, \mathsf{Flexible} \, \mathsf{air} \, \mathsf{cushion} \, \mathsf{for} \, \mathsf{added} \, \mathsf{protection}$
- One size fits all



0614



CRL Safety Helmet

- Made from an improved, injection-moulded, high density polyethylene that offers superior protection against impact, penetration, and shock
 Good resistance to chemicals and voltage, yet it weighs less than 340 g,
- making it comfortable to wear

 Four point integral suspension has head gripping, extra contoured nape strap for better fits of all head sizes
- Certified to BS EN 397 and GGF approved

Tested to BS EN 397

CAT. NO.

DESCRIPTION



CRL 80% Alcohol Surface Sanitiser Spray • Fast application

- Covers large areas quickly and easily




• 400 ml

OB1HS

CRL 70% Alcohol Hand Sanitiser Gel

- Protective against harmful virus and bacteria
- Fast drying
- Provides prolonged protection to hands and skin
- Proven hand hygiene aid for instant protection and safety
 Contains an emollient to protect skin
- 500 ml






The easiest way to shop at CR Laurence

At criaurence.co.uk you have 24/7 access to thousands of quality products all just a few clicks away.

With instant access to pricing, stock availability and account information, ordering from CR Laurence has never been easier.

Our home page is regularly updated with the latest offers and newest products so you have the most up to date information at your fingertips.

It's easy to sign up for access to criaurence.co.uk but if you do need any assistance please call CRL Customer Services on 00 800 04216144.





TOYO is a world leading brand of glass cutting tools. CRL is proud to be an exclusive European distributor of the prestigious brand. The brand TOYO is synonymous with quality and highly developed designs.

We offer a comprehensive range of Glass Cutting Hardware including cutters, replacement cutting heads and axles, cutting oil and much more.



EXCLUSIVE EUROPEAN DISTRIBUTOR

Glass Cutters ▼

TOYO® has developed a cutting system called 'Tap Wheel™'. This is TOYO®'s patented product and provides the following features...

- The wheel itself vibrates when rolling due to the special design inside the wheel, which provides a non-slip and stable score line and even deeper cut into the glass to enable an easy and clean square break-out.
- 2. There is no rolling defect of the wheel with glass chippings, which can be seen with conventional wheels, assuring a smooth and consistent cutting quality with further improvement in durability.

Best Seller



CAT. NO.

TC17B

Standard cutting wheel

TC17VVB

TOYO® Tap Wheel™ technology

TC17H

Replacement head for TC17B

TC17VVH

Replacement head for TC17VVB





TC17H

TC17VVH

DESCRIPTION

CRL TOYO® Supercutter® Brass Handle Straight Head Oil Cutter

- Precise grinding technology improves cutting
- Cemented carbide wheel and axle gives improved cutting and long wheel life
- Brass straight end handles
- 140 degree hone angle

For Cutting 4-8 mm Glass



TC17P

Standard cutting wheel

TC17VVP

TOYO® Tap Wheel™ technology

TC17H

Replacement head for TC17P

TC17VVH

Replacement head for TC17VVP

CRL TOYO® Supercutter® Plastic Handle Straight Head Oil Cutter

- Precise grinding technology improves cutting
- Cemented carbide wheel and axle gives improved cutting and long wheel life
- Plastic straight end handles
- 140 degree hone angle

For Cutting 4-8 mm Glass

♦ TOYO® Cutters

EXCLUSIVE EUROPEAN DISTRIBUTOR

TC17H

TC17VVH

CAT. NO.

TC10P

Cutter

TC10H

Replacement head

For Cutting 3-6 mm Glass

DESCRIPTION

CRL TOYO® Original Supercutter® Plastic Handle Pattern Head Oil Cutter

- · Straight end handles
- · Cut type pattern
- Plastic straight end handles
- 140 degree hone angle
- · Carbide wheels premium



TC10B

Cutter

TC10H

Replacement head

For Cutting 3-6 mm Glass

CRL TOYO® Original Supercutter® **Brass Handle Pattern Head Oil Cutter**

- Straight end handles
- Cut type pattern
- Brass straight end handles
- 140 degree hone angle
- Carbide wheels premium



TC70S

Cutter

TC70HS

Replacement head

For Cutting 4-8 mm Glass

CRL TOYO® Plastic Handle Notch Wheel Straight Head Supercutter®

- Straight head
- Easy cut with light hand pressure
- Excellent glass edge quality
- · Longer wheel life
- Superior score with non-slip cut at the start
- · Ideal for scoring large format glass



TC70P

TC70HP

Replacement head

For Cutting 4-8 mm Glass

CRL TOYO® Plastic Handle Notch Wheel Pattern Head Supercutter®

- Patterned head
- Easy cut with light hand pressure
- Excellent glass edge quality
- · Longer wheel life
- Superior score with non-slip cut at the start
- Ideal for scoring large format glass
- Carbide wheels premium



TC20

Cutter

TC20H

Replacement head

For Cutting 4-6 mm Glass

CRL TOYO® Straight "Dry Wheel" Supercutter®

- Black handle and wide straight head
- Moulded handle for positive grip
 Long-lasting TOYO® carbide wheels
- 140 degree cutting angle



TC1P

· Self-oiling



For Cutting

EU12401L 1 Litre **EU12405L** 5 Litres EU124025L 25 Litres

You May Also Need

CRL TOYO® Comfort-Grip Supercutter® With Pattern Head · Straight end handle

- Premium quality



- For use with hand cutters and automatic tables
- Blended from stocks of highly refined base oils complying with both the British and European Pharmacopoeia Monographs
- 3 years of shelf life (unopened) from date of manufacture
- · Ideal for thick glass

For our full range of cutting oils visit page 140



EXCLUSIVE EUROPEAN DISTRIBUTOR

CAT. NO. **DESCRIPTION** TC1PR CRL TOYO® Comfort-Grip Rainbow Colour Supercutter® With Pattern Head • Straight end handle Self-oiling Premium quality For Cutting 3-6 mm Glass TC1S CRL TOYO® Comfort-Grip Supercutter® With Wide Head • Straight end handle · Self-oiling • Premium quality For Cutting 4-6 mm Glass TC1SR **CRL TOYO® Comfort-Grip Rainbow Colour Supercutter®** With Wide Head • Straight end handle · Self-oiling Premium quality For Cutting 4-6 mm Glass TC21PR CRL TOYO° Comfort-Grip Rainbow Colour Supercutter° Cutter with Pattern Head TC21HPR • Straight end handle with 140 degree carbide wheel Replacement • Self-oiling Head • Premium quality • Range of coloured handles For Cutting 4-6 mm Glass TC21PVR **CRL TOYO® Custom-Grip Supercutter®** Adjustable Grip **Custom Grip with Pattern Head** Cutter • Tap Wheel[™] technology provides a superior cut TC21HPV • Custom-Grip Supercutter® with pattern head Replacement • Adjustable grip head · Improved oil control For Cutting 3-5 mm Glass TC21SVR **CRL TOYO® Custom-Grip Supercutter®** Adjustable Grip **Custom Grip with Straight Head** • Tap Wheel™ technology provides a superior cut TC21HSV • Custom-Grip Supercutter® with straight head $Replacement\, straight$ • Adjustable grip cutting head · Improved oil control TC21HSVR For Cutting 3-5 mm Replacement 153 degree hone angle head Glass TC21HSVR TC21HSV TC22 CRL TOYO® Pattern "Dry Wheel" Supercutter® Cutter • Black handle and pattern head • Interchangeable heads TC22H · Long-lasting TOYO® Carbide Wheels Replacement head **For Cutting** 4-6 mm Glass

♦ TOYO® Cutters

CAT. NO.

TC50

DESCRIPTION

CRL TOYO° Cutter TC50 Shape 360°

- Mounted on a miniature bearing to allow 360 degree rotation
- Ideal for shapes and curves down to fine radii

For Cutting 3-5 mm Glass



TC600PR

CRL TOYO® Pistol-Grip Supercutter® with 140 Degree

- Rainbow coloured handle
- \bullet 140 degree hone angle with pattern head
- Designed for hours of fatigue-free cutting
- \bullet Self-lubricating head fed by an oil reservoir in the handle

For Cutting 3-5 mm Glass



TC600S Cutter

TC600HS

Replacement head

CRL TOYO® Pistol-Grip Supercutter® Straight Head Glass Cutter

- Clear polycarbonate handle
- 140 degree hone angle straight head
- Designed for hours of fatigue-free cutting
- Self-lubricating head fed by an oil reservoir in the handle

For Cutting 4-6 mm Glass



TC600SVB

Cutter

TC600HSV

Replacement head

CRL TOYO® Tap Wheel™ Thick Glass Supercutter®

- Standard wide head or optional pattern head
- Automatic self-oiling action

For Cutting 8-19 mm Glass

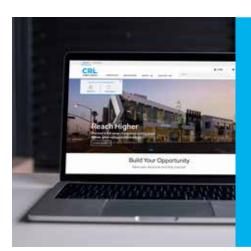


TC90

CRL TOYO® TC90 Hand Oil Filled Cutter

• Self-lubricating, swivelling head glass scorer-cutter

For Cutting 3-5 mm Glass



Get pricing and stock information online

Our website offers instant access to prices and stock availability all from your personal account area.

Don't have an account yet? Sign up online in just a few clicks or call our friendly operations team on **00 800 0421 6144**.



EXCLUSIVE EUROPEAN DISTRIBUTOR

TC9PR **Ideal for Art Glass**

CAT. NO.

DESCRIPTION

CRL TOYO® Thomas-Grip Supercutter® With Pattern Head

- Pattern head model
- · Self-oiling
- Unique grip with ergonomically designed handle Range of coloured handles

For Cutting 3-6 mm Glass



G100

CRL Heavy-Duty 6 Wheel Glass Cutter

- Best selling glass cutter in Europe
 Popular 6 wheel design for extended use life
- 12 per box

For Cutting 3-10 mm Glass



511CC

63.5 mm to 610 mm

512CC

63.5 mm to 813 mm

514CC

63.5 mm to 1,220 mm

516CC

63.5 mm to 1,981 mm

CRL Precision Circle Cutter

- Our most popular circle cutter
- Precision action cutting wheels
- Vacuum cup base
- Models for diameters up to 1,981 mm



PSC200 610 mm

PSC400 1,220 mm

PSC600

1.829 mm

Ideal for Repeat Cuts

CRL Production Speed Cutter

- Constructed of lightweight anodised extruded aluminium Rides on adjustable rollers, for a left or right-handed person

T101



CRL 6 Wheel Replacement Cutter Turret

- Knurled thumbscrew adjusts and removes for replacement purposes
 Six 134 degree tungsten Carbide Wheels
 For use with G100, Speedcutter

♦ TOYO® Cutters

136

CAT. NO.

DESCRIPTION

GLS1

CRL Glass Slicker

- \bullet Deposits thin film of lubricant on glass
- Achieves cleaner, smoother cuts and breaks





OCS671

CRL Cutter Oiling Stand

- Vacuum cup base holds firm to glass
- Keeps cutter wheel oiled between cuts
- Use to store cutter in between cuts to keep wheel lubricated





CRL Glass Chip Brush

- Mechanical roller brush collects glass splinters
- A safe and effective way to protect your hands
- Effective way to clean up glass chips and splinters



With over 100,000 square foot of storage space we are able to despatch your orders quicker than ever.

Orders are shipped daily from the CRL Warehouse via our trusted carriers. Orders are generally received next day. See our service and shipping information on page 201 or at www.crlaurence.co.uk

CRL Carbide Wheel 'PUSH FIT' Unit ▼ with Lugs



Each of CRL's wheel units include:

- One carbide cutting wheel and one carbide axle.
- The axle maximises cutting wheel life by providing a durable support for the wheel.
- Our units fit Bottero and Grenzebach glass cutting equipment

CAT. NO.	DESCRIPTION	COLOUR	WHEEL ANGLE	GLASSTHICKNESS
PC215055135RG	CRL Carbide Wheel Unit - 5.5 mm Wheel Diameter	White	135°	2 mm to 5 mm
PC215055140RG	CRL Carbide Wheel Unit - 5 mm Wheel Diameter	Grey	140°	4 mm to 6 mm
PC215055145RG	CRL Carbide Wheel Unit - 5.5 mm Wheel Diameter	Black	145°	6 mm to 8 mm
PC215055150RG	CRL Carbide Wheel Unit - 5 mm Wheel Diameter	Green	150°	10 mm to 12 mm
PC215055155RG	CRL Carbide Wheel Unit - 5.5 mm Wheel Diameter	Red	155°	15 mm to 19 mm

Wheel Inserts ▼



- $\bullet \, \mathsf{Made} \, \mathsf{from} \, \mathsf{hardened} \, \mathsf{steel}, \mathsf{they} \, \mathsf{are} \, \mathsf{easy} \, \mathsf{to} \, \mathsf{remove} \, \mathsf{and} \, \mathsf{replace}, \mathsf{yet} \, \mathsf{extremely} \, \mathsf{durable}$
- $\bullet \, {\sf Special} \, {\sf design} \, {\sf applications} \, {\sf can} \, {\sf also} \, {\sf be} \, {\sf accommodated}$
- Our wheel inserts feature a bayonet stem that makes it easy and quick to mount into a pillar post

CAT. NO.	DESCRIPTION	FOR USE WITH AXLE
125004001	CRL M1 Insert for C221 / C228 Range Cutting Wheels	AC1054180
125004002	CRL M1 Insert for C175 / C215 / C245 Range Cutting Wheels	AC1054180
125002800	CRL ATF Insert for W245 Range Cutting Wheels	AC1062370

CRL Carbide Wheel 'PUSH FIT' Unit ▼ without Lugs



CAT. NO.	COLOUR	OUTSIDE DIAMETER	WHEEL ANGLE	GLASSTHICKNESS	MATERIAL
0170CT*	White	5.5 mm	135°	3 mm to 5 mm	Tantalix
0170DT*	Black	5.5 mm	145°	6 mm to 10 mm	Tantalix
0170C	White	5 mm	135°	2 mm to 4 mm	Carbide
0170D	Black	5 mm	145°	4 mm to 6 mm	Carbide
0170E	Red	5 mm	155°	6 mm+	Carbide

^{*}Long Life/Tantalix Best Quality for Coated Glass and Shape Cutting

Fletcher-Terry Carbide Cutting Wheels for Automatic Tables ▼



CAT. NO.	OUTSIDE DIAMETER	INSIDE HOLE DIAMETER	WHEEL ANGLE	FOR USE WITH WHEEL INSERT	FOR USE WITH AXLE	GLASS THICKNESS SUITABILITY
C228055140R	5.79 mm	1.4 mm	140°	125004001	AC1054180	5 mm to 8 mm
C228055144R	5.79 mm	1.4 mm	144°	125004001	AC1054180	8 mm to 10 mm
C228055155RG	5.79 mm	1.4 mm	155°	125004001	AC1054180	8 mm to 19 mm
C175055154RG	4.4 mm	1.4 mm	154°	125004002	AC1054180	10 mm to 12 mm
C175055160RG	4.4 mm	1.4 mm	160°	125004002	AC1054180	16 mm to 19 mm
C196051135CR	5.0 mm	1.3 mm	135°	N/A	AC1049165 OR AC1049315	2 mm to 3 mm
C196051140CR	5.0 mm	1.3 mm	140°	N/A	AC1049165 OR AC1049315	2 mm to 3 mm
C196051145CR	5.0 mm	1.3 mm	145°	N/A	AC1049165 OR AC1049315	3 mm to 5 mm
C196051150CR	5.0 mm	1.3 mm	150°	N/A	AC1049165 OR AC1049315	5 mm
C196051155CR	5.0 mm	1.3 mm	155°	N/A	AC1049165 OR AC1049315	6 mm
C221055135RG	5.6 mm	1.4 mm	135°	125004001	AC1054180	5 mm to 6 mm
C221055140RG	5.6 mm	1.4 mm	140°	125004001	AC1054180	5 mm to 8 mm
C221055145RG	5.6 mm	1.4 mm	145°	125004001	AC1054180	8 mm to 10 mm
C221055150RG	5.6 mm	1.4 mm	150°	125004001	AC1054180	8 mm to 19 mm
C221055155RG	5.6 mm	1.4 mm	155°	125004001	AC1054180	8 mm to 19 mm
C221055158RG	5.6 mm	1.4 mm	158°	125004001	AC1054180	8 mm to 19 mm
W245062114P	6.22 mm	1.57 mm	114°	125002800	AC1062370	2 mm
W245062128R	6.22 mm	1.57 mm	128°	125002800	AC1062370	3 mm
W245062132D	6.22 mm	1.57 mm	132°	125002800	AC1062370	3 mm to 5 mm
W245062135D	6.22 mm	1.57 mm	135°	125002800	AC1062370	5 mm
W245062142D	6.22 mm	1.57 mm	142°	125002800	AC1062370	5 mm to 8 mm
W245062152D	6.22 mm	1.57 mm	152°	125002800	AC1062370	8 mm to 19 mm
W245062154D	6.22 mm	1.57 mm	154°	125002800	AC1062370	8 mm to 19 mm
V500118114P	12.7 mm	3mm	114°	N/A	AC1116375	10 mm to 19 mm

Cutting Wheels Axles ▼



Precision ground tungsten axles

CAT. NO.	DESCRIPTION	FOR USE WITH WHEEL INSERT
AC1116375	CRL Carbide Cutting Wheel Axle	*
AC1062250	CRL Carbide Cutting Wheel Axle	**
AC1062370	CRL Carbide Cutting Wheel Axle	125002800
AC1049165	CRL Carbide Cutting Wheel Axle	***
AC1049315	CRL Carbide Cutting Wheel Axle	***
AC1054180	CRL Carbide Cutting Wheel Axle	125004002

Cutting Oils ▼

CAT. NO.

DESCRIPTION



1241

CRL Aquasol Cutting Oil Fully Water Soluble

- Sold per litre
- Fully water soluble, for use in automatic tables where glass is undergoing a washing process



EU12401L 1Litre

EU12405L

5 Litres

EU124025L

25 Litres

CRL Non Evaporating Glass Cutting Oil

- \bullet For use with hand cutters and automatic tables
- 3 years shelf life (unopened) from date of manufacture
- Ideal for thick glass



EUW4101L

1Litre - Clear

EUW4105L

5 Litres - Clear

EUW41025L

25 Litres - Clear

CRL Evaporating Vapourmax Cutting Oil

- CRL Vapourmax Cutting Oil is an evaporating cutting oil, for use in automatic tables.
- Non ozone depleting
- · Low odour
- Virtually aromatic free
- Residue free finish



EUW9531L

1Litre

EUW9535L

5 Litres

EUW95325L

CRL Evaporating Vapourmax 53 Cutting Fluid

CRL Evaporating Vapourmax 60 Cutting Fluid

• Washable cutting fluid for shape cutting

- Fast evaporating cutting fluid for flat, soft-coated, automotive and mirrored glass
- For 2 mm to 15 mm thick glass and mirror
- Residue free finish

• Residue free finish





140

EUW9601L

1Litre

EUW9605L

5 Litres

EUW96025L

25 Litres

Recommended for shape cutting

Edge Deletion Wheels for Automatic Cutting Tables ▼

CAT. NO.

DESCRIPTION



76.2 mm bore
11ED2001076 10 mm Wide
11ED1251276 12 mm Wide
11ED2001276 12 mm Wide
11ED2002076 20 mm Wide
11ED2001076A 10 mm Wide
11ED2001276A 12 mm Wide
11ED2001576 15 mm Wide
11ED2002476 24 mm Wide

80 mm bore 11ED2001080 10 mm Wide 11ED2002080 20 mm Wide

CRL Edge Deletion Polishing Wheel

- 203 mm diameter (except for 11ED1251276 which is 125 mm)
- Used on glass cutting tables where a separate attachment takes this wheel to remove softcoat coating

Glass Cutting Accessories ▼

CAT. NO.

03171

DESCRIPTION



CRL T-Square Super 800 mm

- Sturdy, durable and accurate
- Made to exacting specifications to ensure the right angle time after time

03172

CRL T-Square Super 1,250 mm



• Made to exacting specifications to ensure the right angle time after time



CAT. NO.	DESCRIPTION
03173	CRL T-Square Super 1,350 mm • Sturdy, durable and accurate • Made to exacting specifications to ensure the right angle time after time
03174	CRL T-Square Super 1,550 mm • Sturdy, durable and accurate • Made to exacting specifications to ensure the right angle time after time
03251	CRL L-Square Braced 800 mm • Manufactured to be square • Single piece • The sturdy, durable and accurate design makes this the ideal tool for any glazier • Made to exacting specifications to ensure the right angle time after time
03352	CRL L-Square Unbraced 1,350 mm • Manufactured to be square • Single piece • The sturdy, durable and accurate design makes this the ideal tool for any glazier • Made to exacting specifications to ensure the right angle time after time
03252	CRL L-Square Braced 1,350 mm Solid braced design Manufactured to be square Single piece The sturdy, durable and accurate design makes this the ideal tool for any glazier Made to exacting specifications to ensure the right angle time after time
03253	CRL L-Square Braced 1,550 mm Solid braced design Manufactured to be square Single piece The sturdy, durable and accurate design makes this the ideal tool for any glazier Made to exacting specifications to ensure the right angle time after time
M00574	CRL 350 mm L-Square • Sturdy, durable and accurate • Made to exacting specifications to ensure the right angle time after time • Upright Length: Internal - 1,500 mm / External - 1,560 mm • Upright Thickness: 4 mm • Upright Width: 65 mm • Bottom Leg Length: Internal - 440 mm / External - 505 mm • Bottom Leg: 3-Ply Thickness - 12 mm / Width - 65 mm

Glass Cutting

 CAT. NO.	DESCRIPTION
M00553	CRL 600 mm Phenolic L-Square Unbraced • Sturdy, durable and accurate • Made to exacting specifications to ensure the right angle time after time • Upright Length: Internal - 600 mm / External - 640 mm • Upright Thickness: 4 mm • Upright Width: 55 mm • Bottom Leg Length: Internal - 165 mm / External - 220 mm • Bottom Leg: 3-Ply Thickness - 12 mm / Width - 55 mm
M00554	CRL 800 mm Phenolic L-Square Unbraced • Sturdy, durable and accurate • Made to exacting specifications to ensure the right angle time after time • Upright Length: Internal - 800 mm / External - 845 mm • Upright Thickness: 4 mm • Upright Width: 60 mm • Bottom Leg Length: Internal - 230 mm / External - 290 mm • Bottom Leg: 3-Ply Thickness - 12 mm / Width - 60 mm
M00555	CRL 1,050 mm Phenolic L-Square Unbraced • Sturdy, durable and accurate • Made to exacting specifications to ensure the right angle time after time • Upright Length: Internal - 1,050 mm / External - 1,100 mm • Upright Thickness: 4 mm • Upright Width: 65 mm • Bottom Leg Length: Internal - 315 mm / External - 380 mm • Bottom Leg: 3-Ply Thickness - 12 mm / Width - 65 mm
M00556	CRL 1,250 mm Phenolic L-Square Unbraced • Sturdy, durable and accurate • Made to exacting specifications to ensure the right angle time after time • Upright Length: Internal - 1,250 mm / External - 1,310 mm • Upright Thickness: 4 mm • Upright Width: 65 mm • Bottom Leg Length: Internal - 380 mm / External - 445 mm • Bottom Leg: 3-Ply Thickness - 12 mm / Width - 65 mm
M00557	CRL 1,500 mm Phenolic L-Square Unbraced • Sturdy, durable and accurate • Made to exacting specifications to ensure the right angle time after time • Upright Length: Internal - 1,500 mm / External - 1,560 mm • Upright Thickness: 4 mm • Upright Width: 65 mm • Bottom Leg Length: Internal - 440 mm / External - 505 mm • Bottom Leg: 3-Ply Thickness - 12 mm / Width - 65 mm
M00566	CRL 500 mm Sole Piece Square Braced • Sturdy, durable and accurate • Made to exacting specifications to ensure the right angle time after time • Upright Length: Internal - 500 mm / External - 620 mm • Upright Thickness: 4 mm • Upright Width: 50 mm • Bottom Leg Length: Internal - 165 mm / External - 220 mm • Bottom Leg: 3-Ply Thickness - 12 mm / Width - 50 mm
M00567	CRL 700 mm Sole Piece Square Braced • Sturdy, durable and accurate • Made to exacting specifications to ensure the right angle time after time • Upright Length: Internal - 700 mm / External - 750 mm • Upright Thickness: 4 mm • Upright Width: 50 mm • Bottom Leg Length: Internal - 210 mm / External - 260 mm • Bottom Leg: 3-Ply Thickness - 12 mm / Width - 50 mm

CAT. NO.

DESCRIPTION

M00568

CRL 900 mm Sole Piece Square Braced

- Sturdy, durable and accurate
- Made to exacting specifications to ensure the right angle time after time
 Upright Length: Internal 900 mm / External 940 mm
- Upright Thickness: 4 mm
- Upright Width: 50 mm
- Bottom Leg Length: Internal 270 mm / External 320 mm
- Bottom Leg: 3-Ply Thickness 12 mm / Width 50 mm



M00569

CRL 1,100 mm Sole Piece Square Braced

- Sturdy, durable and accurate
- ${}^{\textstyle \bullet}$ Made to exacting specifications to ensure the right angle time after time
- Upright Length: Internal 1,100 mm / External 1,160 mm
- Upright Thickness: 4 mm
- Upright Width: 60 mm
- Bottom Leg Length: Internal 325 mm / External 380 mm
- Bottom Leg: 3-Ply Thickness 12 mm/ Width 60 mm



CRL 1,250 mm Sole Piece Square Braced

- Sturdy, durable and accurate
- Made to exacting specifications to ensure the right angle time after time Upright Length: Internal 1,250 mm/ External 1,290 mm
- Upright Thickness: 4 mm
- Upright Width: 60 mm
- Bottom Leg Length: Internal 380 mm / External 440 mm
- Bottom Leg: 3-Ply Thickness 12 mm / Width 60 mm



03073

2,150 mm Length, 2 Suction Cups

03074

2,600 mm Length, 3 Suction Cups

03075

3,300 mm Length, 4 Suction Cups

CRL Suction Lathe

- 10 mm thick • 70 mm wide



VCR72

1,829 mm Length

VCR96

2,439 mm Length

CRL Phenolic Straight Edge

- 76 mm wide x 12.7 mm thick
- 3 suction cups
- Holds securely to glass

Glass Cutting

CAT. NO.

DESCRIPTION

1401B



CRL High Grade Bench Felt

- Black wool
- 1,829 mm wide x 9 mm thick
- Sold by the linear foot



Flotex Water Tolerant/Hard Wearing Table Top Cover

- Flotex water tolerant/hard wearing
- Sold by the linear metre



RD1932

CRL 216 mm Drop Jaw Glass Breaking Pliers

- Recommended glass thickness 12 mm
- One of the most popular glass tools
 Drop jaw design
 261 mm length
 Also suitable for VSG



CRL Flared Jaw Glass Pliers

- Recommended glass thickness 6 mm
- 15 mm (maximum) jaw opening
- 26 mm flared jaw
- Smooth grip
- 210 mm length Precision machined tips



1050

CRL Offset Glass Pliers

- Recommended glass thickness 3 mm to 6 mm
- Used to trim plate glass in hard to reach places
- · Lightweight and portable
- Very useful in storefront glazing
- All steel construction

Glass Cutting

CAT. NO.

GRP512

DESCRIPTION

CRL Glass Running Pliers

- Recommended glass thickness 3 mm to 10 mm Lightweight aluminium and portable
- $\hbox{$\, \bullet$ Easy to carry} \\$
- · Plastic jaws won't chip glass



PPG1

CRL PPG Glass Running Pliers

- Recommended glass thickness 3 mm to 12 mm
- Self-aligning "floating block" jaws stay parallel to glass

169

152 mm Pliers

203 mm Pliers

CRL Lightweight Glass Running and Nipping Pliers

- \bullet Recommended glass thickness 3 mm to 6 mm
- $\hbox{\bf \cdot} \, \mathsf{Made} \, \mathsf{from} \, \mathsf{strong}, \mathsf{lightweight} \, \mathsf{plastic}$
- Provides excellent leverage for clean breaks
- Replaceable jaws for running or nipping





169RJ

Running Jaw

CRL Replacement Jaws for 152 mm 169 Pliers

- Designed for easy replacement, just snap the old jaws out of their saddle and press these in



189NJ

Nipping Jaw

189RJ

Running Jaw

CRL Replacement Jaws for 203 mm 189 Pliers

- Two per set
- Designed for easy replacement, just snap the old jaws out of their saddle and press these in

CAT. NO.

DESCRIPTION

STT1



CRL Wood's™ Stowaway Tilt Table

The CRL Wood's[™] Stowaway Tilt Table transforms from a working full size 1,835 x 2,451 mm tilting glass cutting table, into it's compact 654 mm deep folded storage mode in only minutes. The 2,026 mm folded height of this table makes it ideal for transport and use on-the-job site, as it fits easily through doors and hallways. Crossed support legs ensure a stable, 889 mm high working surface with a 225 kg load capacity.

- Great space saver in the shop
- Great time saver on the job site
- From cutting to storage in minutes







At criaurence.co.uk there are thousands of quality products just a few clicks away. With instant access to the latest pricing and availability you have all the information you need at the click of a mouse.

Our home page is regularly updated with all of the latest products and offers so you have the most up to date information at your fingertips.

Glass Marking ▼

CAT. NO.

DESCRIPTION



0336 White

0337 Yellow

0339 Black

CRL Chinagraph Pencils

- Sold per box of 12
- Ideal for marking glass, plastic, etc.
 The pencil mark is impervious to water and dampness, yet is easily removed with a dry cloth.



GM44

CRL Yellow Glass Marking Pencil

- Our most popular marking pencil
- ${\color{red} \bullet } \, \mathsf{Long} \, \mathsf{lasting} \, \mathsf{points}$
- Bright, stand-out yellow colour
- $\bullet \ {\it Great for marking on glass, acrylics, marble, tile, etc.}$
- Sharpen to a precise point, and their bright yellow colour makes them ideal for all marking purposes



76P40 Red

76P46

Black

CRL Stabilo Glass Markers

- · Designed for marking on glass
- Quick drying permanent ink
- $\bullet\,\text{A truly handy marking pen for every glass shop}$

15075B Full kit

1507 Pistol

15060 Brass Stencils

1510 Stencil Holder

15105B Retaining Ring

1512A Grit

1511A Dust Bag

CRL Blast Pack Safety Marking Kit

- For sandblasting safety lettering onto glass
- Custom made stencils to own design
- Pneumatic
- Works at 60 PSI
- 8120 grit
- Kit comes complete with blast pistol, brass stencil, stencil holder, retaining ring, dust bags and blasting agent
- · Parts can also be ordered separately



Contact CRL for Stencil Options

Freephone: 00 800 0421 6144

148

t: +44 (0) 1706 863 600

e: crl@crlaurence.co.uk



glass processing tools and consumables

delivery throughout Europe.

for the glass merchant and processor.

Peripheral Wheels for Small SLE's & Upright Edgers >



CAT. NO.

0801AV05M 4 mm glass **0801AV06M** 5 mm glass **0801AV08M** 6 mm glass **0801AV12M** 10 mm glass

0801AV12M 10 mm glass **0801AW05M** 4 mm glass

0801AW05M 4 mm glass **0801AW06M** 5 mm glass **0801AW08M** 6 mm glass **0801AW12M** 10 mm glass

O801AX08M 6 mm glass

CRL Pencil Edge Diamond Wheel for Upright Edgers 38.1 mm bore

• 150 mm diameter wheel

DESCRIPTION

• 5 mm diamond depth

CRL Pencil Edge Diamond Wheel for Upright Edgers 50 mm bore

• 150 mm diameter wheel

• 5 mm diamond depth

CRL Pencil Edge Diamond Wheel for Upright Edgers 22 mm bore

• 150 mm diameter wheel

• 5 mm diamond depth



0802AV05M 4 mm glass **0802AV07M** 6 mm glass

0802AW05M 4 mm glass **0802AW07M** 6 mm glass **0802AW12M** 10 mm glass

0802AX07M 6 mm glass

CRL Flat/2 Arris Diamond Wheel 38.1 mm bore

- 150 mm diameter wheel
- Trapezoidal profile

CRL Flat/2 Arris Diamond Wheel 50 mm bore

- 150 mm diameter wheel
- $\hbox{\bf \cdot Trapezoidal profile}\\$

CRL Flat/2 Arris Diamond Wheel 22 mm bore

- 150 mm diameter wheel
- Trapezoidal profile



There are even more products online...

At CRL we offer over 50,000 products, if you can't find what you're looking for in this brochure visit our website at www.crlaurence.co.uk or call us on 00 800 0421 6144.

C

CAT. NO.

1101AA1 38.1 mm bore **1101AA2** 50 mm bore **1101AA4** 22 mm bore

DESCRIPTION

CRL Polish Wheel 15 mm wide 9R Grade

- For upright diamond edgers and small straight line edgers
- 150 mm diameter wheel



1101LA1 38.1 mm bore **1101LA2** 50 mm bore **1101LA3** 22 mm bore

CRL Polish Wheel 20 mm wide LUX6 Grade

- A peripheral polish wheel for upright diamond edgers and small straight line edgers
- 150 mm diameter wheel



1101MA1 38.1 mm bore **1101MA2** 50 mm bore **1101MA3** 22 mm bore

1101MA4 50 mm bore **1101MA5** 22 mm bore **1101MA7** 38.1 mm bore

CRL Polish Wheel 15 mm wide RR120 Grade

- A peripheral polish wheel for upright diamond edgers and small straight line edgers
- 150 mm diameter wheel

CRL Polish Wheel 20 mm wide RR120 Grade

- A peripheral polish wheel for upright diamond edgers and small straight line edgers
- 150 mm diameter wheel

Peripheral Wheels for Schiatti Machines **Tennament **Tenname

CAT. NO.

DESCRIPTION



0801SF10 Coarse 4 mm glass **0801SF12** Fine 4 mm glass **0801SF30H** Coarse 6 mm glass **0801SF32H** Fine 6 mm glass CRL Pencil Edge Diamond Wheel 25 mm bore for Schiatti Double Edger

• 175 mm diameter wheel



1101JP2 Grade SCR1 1101LG1 Grade LUX3 1101LG2 Grade LUX6 1101MG1 Grade RR80 1101MG2 Grade RR120 1101MG3 Grade RR180 CRL Polish Wheel 20 mm wide 90 mm bore

 \cdot 200 mm diameter wheel

CNC Tooling for Intermac, Denver, Bavelloni, Bimatech, Technometal ▼

CAT. NO.

DESCRIPTION



086447FRA

CRL Goldfinger Diamond Router

- · Used for various CNC work-centres
- 20 mm diameter
- 40 mm high
- 3 segments



086444FR 4 segments **086448FR** 5 segments

CRL Diamond Router Bit

- $\bullet \, \mathsf{Used} \, \mathsf{for} \, \mathsf{various} \, \mathsf{edging} \, \mathsf{machines} \,$
- 20 mm diameter
- 40 mm high



0864429FRA

10 mm diameter 27 mm high **0864433FRA**

0864433FRA 14 mm diameter

40 mm high

ADI Diamond Router

• Used for various CNC work-centres



0811B0B08 8 mm wide **0811B0B12** 12 mm wide **0811B0B14** 14 mm wide

0811B0B17 17 mm wide

0811B0B22 22 mm wide

086349PA 8 mm wide 086350PA 10 mm wide 086351PA 12 mm wide 086352PA 14 mm wide 086354PA 17 mm wide 086356PA 22 mm wide 086360PA 27 mm wide

CRL Diamond Wheel Flat Edge Segmented 22 mm bore

- Centre water feed holes
- Used for various CNC work-centres
- 100 mm diameter wheel

CRL Diamond Wheel Flat Edge Segmented 22 mm bore

- Used for various CNC work-centres
- 100 mm diameter wheel

CAT. NO.



086650TRA Medium 4 mm glass **086651TRA** Fine 4 mm glass **086652TRA** Medium 5 mm glass **086654TRA** Medium 6 mm glass **086655TRA** Fine 6 mm glass **086656TRA** Medium 8 mm glass **086657TRA** Fine 8 mm glass **086658TRA** Medium 10 mm glass **086659TRA** Fine 10 mm glass **086660TRA** Medium 12 mm glass O86661TRA Fine 12 mm glass **086662TRA** Medium 15 mm glass **086663TRA** Fine 15 mm glass $\textbf{086664TRA} \, \mathsf{Medium} \, \mathsf{19} \, \mathsf{mm} \, \mathsf{glass}$ **086665TRA** Fine 19 mm glass

DESCRIPTION

CRL Trapezoidal Diamond Wheel 22 mm bore

- Flat edge and arrisUsed for various CNC work-centres
- 100 mm diameter wheel



 $\textbf{0802B0B07F} \; \mathsf{Fine} \; \mathsf{6} \; \mathsf{mm} \; \mathsf{glass}$ **0802B0B07M** Medium 6 mm glass 0802B0B09F Fine 8 mm glass **0802B0B09M** Medium 8 mm glass 0802B0B11F Fine 10 mm glass 0802B0B11M Medium 10 mm glass **0802B0B14F** Fine 12 mm glass O802B0B14M Medium 12 mm glass 0802B0B17F Fine 15 mm glass 0802B0B17M Medium 15 mm glass 0802B0B21F Fine 19 mm glass 0802B0B21M Medium 19 mm glass

CRL Trapezoidal Diamond Wheel 22 mm bore

- Centre water feed holes
- Flat edge and arris
- Used for various CNC work-centres
- 100 mm diameter wheel



086008GA Medium 4 mm glass **086017GA** Medium 6 mm glass **086018GA** Fine 6 mm glass

CRL Pencil Edge Diamond Wheel 22 mm bore

- Used for various CNC work-centres
- 100 mm diameter wheel

CAT. NO.





086617TRA Medium 4 mm glass
086622TRA Medium 5 mm glass
086624TRA Medium 6 mm glass
086625TRA Fine 6 mm glass
086627TRA Medium 8 mm glass
086628TRA Fine 8 mm glass
086630TRA Medium 10 mm glass
086630TRA Fine 10 mm glass
086633TRA Fine 12 mm glass
086634TRA Fine 12 mm glass
086634TRA Fine 15 mm glass
086637TRA Medium 15 mm glass
086637TRA Fine 15 mm glass
086637TRA Medium 19 mm glass

CRL Trapezoidal Diamond Wheel 12 mm bore

- \cdot 25 mm diameter wheel
- Flat edge and arris
- $\hbox{-} \, {\sf Used} \, \bar{\sf for} \, {\sf various} \, {\sf CNC} \, {\sf work-centres} \,$
- · For internal cutouts and notches



086914A 4 mm glass 086915A 5 mm glass 086918A 6 mm glass 086924A 8 mm glass 086930A 10 mm glass 086936A 12 mm glass 086945A 15 mm glass 086957A 19 mm glass

CRL Trapezoidal Router Bit

- •15 mm diameter (apart from 086960A 18 mm)
- · Flat edge and arris
- Used for various CNC work-centres
- · For internal cutouts and notches



102505C 5 mm* 102522C 22 mm* 102506C 6 mm* 102523C 23 mm* 102507C 7 mm* 102524C 24 mm* 102508C 8 mm* 102525C 25 mm* **102510C** 10 mm* **102526C** 26 mm* 102527C 27 mm* 102511C 11 mm* **102512C** 12 mm* 102528C 28 mm* 102529C 29 mm* 102513C 13 mm* 102530C 30 mm* 102514C 14 mm* **102515C** 15 mm* 102532C 32 mm* 102516C 16 mm* 102534C 34 mm* **102517C** 17 mm* 102535C 35 mm* 102536C 36 mm* 102518C 18 mm* **102519C** 19 mm* 102538C 38 mm* 102520C 20 mm* 102540C 40 mm* 102521C 21 mm* *Hole Size

CRL Diamond Drill Vitrobor Master

- Continental fit
- 75 mm long
- Used for various CNC work-centres
- Designed particularly for use on CNC work-centres to minimize shelling caused by single sided drilling operation
- Has chamfered slotted end



10FA6 6 mm **10FA8** 8 mm **10FA10** 10 mm

CRL Triple Combination Tool

- 16 mm diameter core drill, 15 mm diameter milling router and 15 mm diameter seaming wheel in one tool.
- \bullet Available for monolithic glass from 6 mm to 12 mm thickness
- Designed for use on CNC machines

CAT. NO.

1120012 25 mm wide

DESCRIPTION

• 25 mm diameter wheel

· Used for various CNC work-centres

CRL Polishing Wheel 12 mm bore BD Grade

CRL Polishing Wheel 22 mm bore BD Grade

1120023 15 mm wide 1120024 20 mm wide

1120015 30 mm wide

1120025 25 mm wide 1120035 50 mm wide

- 100 mm diameter wheel
- Used for various CNC work-centres



1120115 15 mm wide **1120125** 25 mm wide

1120130 30 mm wide

CRL Polishing Wheel 22 mm bore B STAR Grade

- 100 mm diameter wheel
- Used for various CNC work-centres

1120204 4 mm glass 1120206 6 mm glass 1120208 8 mm glass **1120210** 10 mm glass **1120212** 12 mm glass

1120215 15 mm glass 1120219 19 mm glass • Preformed flat edge & arris profile • Used for various CNC work-centres

• 100 mm diameter wheel

CRL Trapezoidal Polishing Wheel 22 mm bore ONE Grade

Cup Wheels for Metral Straight Line Edgers >

CAT. NO.

DESCRIPTION

0805CP 170 grit **0805CR** D76 grit

0807CR 325 grit



- 150 mm diameter wheel

CRL Cup Diamond Wheel for Metral Straight Line Edger

- 130 mm diameter wheel
- Arris positions
- 30 mm bore



1104CR grade 9R80 1104CR1 grade 9R40 1104CR2 grade 9R120

CRL Cup Polish Wheel for Metral Straight Line Edger

- 150 mm diameter wheel
- •50 mm bore



1106CR grade N99 1106CR1 grade 9R60

CRL Cup Polish Wheel for Metral Straight Line Edger

- 130 mm diameter wheel
- •35 mm high
- •50 mm bore
- Arris positions

Cup Wheels for Bovone Straight Line Edgers

CAT NO

DESCRIPTION



0805EF1 70/80 grit ELB14

0805EL1 100/120 grit ELB10 position 1, ELB14 position 2

0805EL2 140/170 grit ELB10 position 2, ELB14 position 3 **0805ELB1A** 120/140 grit ELB17/45 position 7

- 150 mm diameter wheel
- Metal bond
- 22 mm bore



0805ELB1 50/60 grit ELB17/45

0805ELB2 70/80 grit ELB17/45 position 2

0805ELB3 140/170 grit ELB17/45 position 3

0805EM1 80/100 grit ELB10/45 position 1, ELB14/45 position 1

0805EM2 120/140 grit ELB10/45 position 2, ELB14/45 position 2&7

CRL Cup Diamond Wheel for Bovone Straight Line Edger

CRL Cup Diamond Wheel for Bovone Straight Line Edger

CRL Cup Diamond Wheel for Bovone Straight Line Edger

- Segmented rim
- 150 mm diameter wheel
- Metal bond
- 22 mm bore



0807EF1 ELB14 position 5&6

0807EF2 ELB14 position 9&10

0807EF2A ELB14 position 5&6

0807EL1 ELB10 position 4&6, ELB17/45 position 8&9

0807EM1 ELB10/45 position 7&9, ELB14/45 position 8&10

0809EL3 230/270 grit ELB10 position 3, ELB10/45 position 3, ELB14 position 4

0809EL4 325/400 grit ELB10 position 8, ELB10/45 position 4, ELB14 position 7, ELB17/45 position 4&10, ELB14/45 position 4&12

0809EL5 25 Micron Grit ELB10 position 9, ELB10/45 position 5, ELB14 position 8, ELB17/45 position 5&11, ELB14/45 position 5&13

• 150 mm diameter wheel • Resin bond (except 0807EF1)

• 22 mm bore



1106EM2

CRL Cup Polish Wheel for Bovone Straight Line Edger MB1 Grade

- 150 mm diameter wheel
- 22 mm bore
- Arris positions



1109EM 170 mm diameter **1109EN** 130 mm diameter for arris ELB14

CRL Felt Polish Wheel Spiral Wound for Bovone Straight Line Edger

- 25 mm wide
- 70 mm bore

Cup Wheels for Bottero Straight Line Edgers ▼

CAT. NO.

DESCRIPTION

0805FM2 120 grit **0805FM2A** 170 grit **0805FM3** 230 grit **0805FM4** 320 grit

Continuous rim150 mm diameter

0806FM1 120 grit **0806FM2** 120 grit **0806FM2A** 170 grit

•50 mm bore

CRL Cup Diamond Wheel for Bottero Straight Line Edger

CRL Cup Diamond Wheel for Bottero Straight Line Edger

- Segmented rim
- 150 mm diameter
- •50 mm bore



0809FN2B Position 2

0806FM3M 230 grit

CRL Cup Diamond Wheel for Bottero Straight Line Edger

- 150 mm diameter
- •50 mm bore
- •230 grit
- Resin bond



1104FM1 Grade 9R60 1104FM2 Grade 9R40 1104GM1 Grade 9RS60 1104GM2 Grade 9RS40 1104GM3 Grade 9RS80

CRL Cup Polish Wheel for Bottero Straight Line Edger

- 150 mm diameter
- •50 mm bore
- 40 mm deep



1104FM3 Grade X3000

CRL Cup Polish Wheel for Bottero Straight Line Edger

- High quality cerium wheel
- 150 mm diameter
- 50 mm bore
- · 40 mm deep



For more information about our product ranges take a look at our other brochures;

- Frameless Shower Door Hardware
- Adjustable Glass Balustrade Systems
- Door Hardware and Office Partition Systems
- Architectural Glass Fixings
- Oil Dynamic Hinges

For your copy call **00 800 0421 6144** email **crl@crlaurence.co.uk** or download the complete range at **crlaurence.co.uk**

Cup Wheels for Schiatti Straight Line Edgers ▼



CAT. NO.

DESCRIPTION

0805UA1 120 grit **0805VS1** 170 grit **0805UA2M** 230 grit

CRL Cup Diamond Wheel for Schiatti Straight Line Edger

- Continuous rim
- 150 mm diameter wheel
- 25 mm bore



0806UA1 120 grit **0806VS1** 170 grit **0806UA2** 230 grit

CRL Cup Diamond Wheel for Schiatti Straight Line Edger

- Segmented rim
- 150 mm diameter wheel
- 25 mm bore



0807UA 130 mm diameter

CRL Cup Diamond Wheel for Schiatti Straight Line Edger

- Arris positions
- •20 mm bore



1104AA6 150 mm diameter 9R40 grade

1104AA6A 155 mm diameter 9R40 grade

1104AA7 150 mm diameter 9R80 grade

1104AA7A 155 mm diameter 9R80 grade

1104AB1 150 mm diameter 9RS grade

1104AB1A 155 mm diameter 9RS grade

CRL Cup Polish Wheel for Schiatti Straight Line Edger

- 40 mm thick
- 22 mm bore

1104AB3 150 mm diameter 9RS40 grade

1104AB3A 155 mm diameter 9RS40 grade

1104AB3AWP 155 mm diameter 9RS40 grade

1104AB4 150 mm diameter 9RS80 grade

1104AB4A 155 mm diameter 9RS80 grade

1104AB4AWP 155 mm diameter 9RS80 grade

CRL Cup Polish Wheel for Schiatti Straight Line Edger

- 40 mm thick
- 68 mm bore



CAT. NO.

1104AF

22 mm bore X081 grade

1104AF1

68 mm bore X081 grade

1104AFS

22 mm bore X3000 grade

1104AFT

68 mm bore X3000 grade

DESCRIPTION

CRL Cup Polish Wheel for Schiatti Straight Line Edger

- $\bullet \, {\sf Cerium} \, {\sf impregnated} \, {\sf for} \, {\sf final} \, {\sf stage} \, {\sf polishing}$
- 150 mm diameter wheel
- 40 mm thick



1104SCH2240 Smart 40 grade

1104SCH2280

Smart 80 grade

CRL Cup Polish Wheel for Schiatti Straight Line Edger

- \bullet On solid backing plate for additional rigidity on machine \bullet 150 mm diameter wheel
- 40 mm thick
- 22 mm bore



1103AB1

CRL Cup Polish Wheel for Schiatti Straight Line Edger

- Arris positions
- 100 mm diameter wheel
- 25 mm thick
- 50 mm bore



1106AA2

10S grade

1106AA5

220N99 grade

CRL Cup Polish Wheel for Schiatti Straight Line Edger

- Arris positions
- 125 mm diameter wheel
- 35 mm thick
- 22 mm bore

1106AL 22 mm bore 10S grade

1106AM

68 mm bore 10S grade

CRL Cup Polish Wheel for Schiatti Straight Line Edger

- Arris positions
- 150 mm diameter wheel
- 40 mm thick



1111SC

CRL Felt Polish Wheel Spiral Wound for Schiatti Straight Line Edger

- 150 mm diameter wheel
- 25 mm thick
- 105 mm bore

Cup Polish Wheels for Bavelloni Straight Line Edgers ▼



CAT. NO.

DESCRIPTION

1104BA1

9RS40 grade

1104BA2 9RS60 grade

• 150 mm diameter wheel

- 40 mm thick
- 70 mm bore



1104PR2

X3000 grade

CRL Cup Polish Wheel for Bavelloni Straight Line Edger

CRL Cup Polish Wheel for Bavelloni Straight Line Edger

- · High quality cerium wheel
- 150 mm diameter wheel
- 30 mm thick
- 70 mm bore



1106MB1 MB1 grade

CRL Cup Polish Wheel for Bavelloni Straight Line Edger

- 150 mm diameter wheel
- 40 mm thick
- 70 mm bore

Cup Polish Wheel for Lattuada Straight Line Edgers

CAT. NO.

DESCRIPTION



160

1104LA1 grade 10S40 1104LA2 grade 10S60

1106LA grade MB1 Arris positions

CRL Cup Polish Wheel for Lattuada Straight Line Edger

- Suitable for various models of Lattuada straight line edgers
- 150 mm diameter (except 1106LA 100 mm diameter)
- · 30 mm deep
- 50 mm bore

Cup Wheels for Bavelloni Bevelling Machines ▼

CAT. NO.

DESCRIPTION



0808BM1 Max 60/80 position 1 **0808BM2** Max 60/80 position 2 **0808BV1** B73 position 1 **0808BV2** B73 position 2 CRL Cup Diamond Wheel for Bavelloni Bevelling Machine

- Metal bond
- 150 mm diameter
- 10 mm bore



0809BV3 B73 position 3 **0809BV4** B73 position 4 **0809BS3** Max 60/80 position 3 **0809BS4** Max 60/80 position 4 CRL Cup Diamond Wheel for Bavelloni Bevelling Machine

- Resin bond
- 150 mm diameter
- 10 mm bore



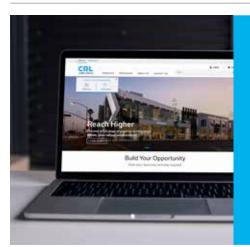
1106MX MB1 grade CRL Cup Polish Wheel for Bavelloni Bevelling Machine

- Arris positions
- 100 mm diameter wheel
- 40 mm thick
- 10 mm bore



1109BB 70 mm bore CRL Felt Polish Wheel Spiral Wound for Bavelloni Bevelling Machine

- 150 mm diameter wheel
- 40 mm thick



Get pricing and stock information online

Our website offers instant access to prices and stock availability all from your personal account area.

Don't have an account yet? Sign up online in just a few clicks or call our friendly operations team on **00 800 0421 6144**.

Cup Wheels for Bovone Bevelling Machines



CAT. NO.

DESCRIPTION

0808HP1

Position 1

0808HP2

Position 2

0808HP3 Position 3

CRL Cup Diamond Wheel for Bovone Bevelling Machine

- 150 mm diameter wheel
- 22 mm bore



0801GA

4 mm groove width

0801GA1

6 mm groove width

CRL Pencil Edge Diamond Wheel for Bovone Bevelling Machine

- 150 mm diameter wheel
- 22 mm bore



0809HP3R Position 3 **0809HP4** Position 4

0809HP5 Position 5

0809HP6 Position 6

0809HP7 Position 7

CRL Cup Diamond Wheel for Bovone Bevelling Machine

- Resin bond
- 150 mm diameter wheel
- 22 mm bore



0809AM3S Position 3 0809AM4S Position 4

0809AM5S Position 5 0809AM6S Position 6

CRL Cup Diamond Wheel for Bovone 471 Bevelling Machine

- Resin bond with 22 closed segments
- 150 mm diameter wheel
- 22 mm bore



1109FA

70 mm bore (Italian)

1109MM

40 mm bore

CRL Felt Polishing Wheel Spiral Wound for Bovone Bevelling Machine

- 150 mm diameter wheel
- 25 mm thick

1109FB

115 mm bore (Italian)

CRL Felt Polishing Wheel Spiral Wound for Bovone Bevelling Machine

- 185 mm diameter wheel
- 25 mm thick

Cup Wheels for Bottero Bevelling Machines ▼

CAT. NO.

0808NP1Position 1

DESCRIPTION

CRL Cup Diamond Wheel for Bottero Bevelling Machine

- For Bottero 910P Beveller
- Metal bond



0809NP6Position 6

CRL Cup Diamond Wheel for Bottero Bevelling Machine

- For Bottero 910P Beveller
- · Resin bond



1109FA (Italian)

CRL Felt Polishing Wheel Spiral Wound for Bottero Bevelling Machine

- 150 mm diameter wheel
- 25 mm thick
- 70 mm bore

Wheels for Intermac Brilliant Cutting Machines ▼

and the same of th

CAT. NO.

0814MV2 5 mm wide

0814MV3

6 mm wide **0814MV6** 10 mm wide DESCRIPTION

CRL Diamond Wheel Brilliant Cut for Intermac Machines

- 140 mm diameter
 - 22 mm bore

1114MA5 5 mm wide

1114MA6 6 mm wide

1114MA10 10 mm wide

CRL Polish Wheel Brilliant Cut for Intermac Machines

- 140 mm diamete
- 22 mm bore

Polishing Accessories

CAT. NO.

DESCRIPTION



C0301 454 g C0453 20 kg

CRL Cerium Oxide

- Recommended for a variety of glass polishing applications, including high polish edger and bevellers
- Fast stock removal
- Excellent suspension qualities
- Ideal for circulating slurry systems
- · For hand or machine polishing

1222 20 kg

CRL Polishing Cerium Oxide Hi-Grade

- Formula ensures a bright finish to all polished surfaces
- $\bullet \, \mathsf{Excellent} \, \mathsf{suspension} \, \mathsf{characteristics} \, \mathsf{and} \, \mathsf{non\text{-}stock} \, \mathsf{properties}$
- · Ideal for cleaning glass prior to silvering / coating
- · Pink/buff colour



1217

Complete kit

12172

Scale hydrometer (No Jar)

Jar only

12174

CRL Baume Gauge Kit

- \bullet Kit consists of a 390 mm tall glass phial/jar, plus a glass hydrometer with 50 graduations
- For testing Cerium Oxide in suspension



1323

CRL Polishing Bob

 \bullet Will remove light scratches and water deposits from glass using any electric drill or power tool with a standard chuck



5703

CRL Complete Polishing Head Assembly

- Used for light scratch removal
- Can be used with a cordless drill
- \bullet Consists of a 38.1 mm thick x 76 mm diameter wool felt wheel, aluminium adapter plate, and a 6 mm diameter shank

Diamond Blades for Putsch Meniconi Saw >

CAT NO

DESCRIPTION



0903PA 300 mm diameter

0903PD 350 mm diameter

- 5 mm thick
- 30 mm bore

Parallel Shank Electroplated Drills



CAT. NO.

100406P 6 mm hole size

100410P 10 mm hole size

100425P

25 mm hole size

DESCRIPTION

CRL Diamond Drill Parallel Shank

- Electroplated drill bit
- Suitable for use in standard drilling machines using a chuck key

CRL Diamond Saw Blade for Putsch Meniconi Saw

- Due to drill wall thickness we recommend that use is restricted to the drill stand, as any sideways movement during drilling can $\,$ easily break the drill bit
- Other diameters available

Spearpoint Drill Bits ▼

CAT. NO.

DESCRIPTION



216 3.17 mm (1/8") hole size 316 4.76 mm (3/16") hole size **416** 6.35 mm (1/4") hole size

516 7.93 mm (5/16") hole size **616** 9.52 mm (3/8") hole size

816 12.70 mm (1/2") hole size

CRL Spearpoint Glass Drill

- Suitable for use in standard drilling machines using a chuck key
- For use with low rpm drilling machines



Continental Fitting Sintered Drills 75 mm Long ▼

CAT. NO.

DESCRIPTION



100604C 4 mm* 100626C 26 mm* CRL Diamond Drill Continental Fit **100605C** 5 mm* **100627C** 27 mm* • European manufactured **100606C** 6 mm* **100628C** 28 mm* • Belgian type 1/2" gas shank sintered 100607C 7 mm* 100629C 29 mm* 100630C 30 mm* 100630C 30 mm* **100609C** 9 mm* **100632C** 32 mm* 100610C 10 mm* 100633C 33 mm* 100611C 11 mm* 100634C 34 mm* **100612C** 12 mm* **100635C** 35 mm* **100613C** 13 mm* **100636C** 36 mm* 100614C 14 mm* 100638C 38 mm* 100615C 15 mm* 100640C 40 mm* 100616C 16 mm* 100642C 42 mm* 100617C 17 mm* 100644C 44 mm* **100618C** 18 mm* **100645C** 45 mm* **100619C** 19 mm* **100646C** 46 mm* 100620C 20 mm* 100648C 48 mm* **100621C** 21 mm* **100650C** 50 mm* 100622C 22 mm* 100652C 52 mm* **100623C** 23 mm* **100655C** 55 mm* 100624C 24 mm* 100660C 60 mm* **100625C** 25 mm* **100675C** 75 mm*

Sintered Drills - Recommended Parameters

Ø	RPM
3-6	4,500
7 - 12	4,000
13 - 20	3,800
21 - 30	3,600
31 - 40	2,600
41 - 50	2,400
51 - 80	2,200
81 - 100	1,200
100 - 150	700
151 - 220	600

Product Code 1006xxx Product Code 1003xxx Product Code 1024xxx

PLEASE NOTE:

The indicated RPM's are the recommended ones in order to get the best free cutting and duration performances.

Relevant tolerance of such speed is +/- 5%

Continental Fitting Sintered Drills 95 mm Long for Forvet Machine ▼

CAT. NO.



102404C 4 mm*	102426C 26 mm*
102405C 5 mm*	102427C 27 mm*
102406C 6 mm*	102428C 28 mm*
102407C 7 mm*	102429C 29 mm*
102408C 8 mm*	102430C 30 mm*
102409C 9 mm*	102432C 32 mm*
102410C 10 mm*	102433C 33 mm*
102411C 11 mm*	102434C 34 mm*
102412C 12 mm*	102435C 35 mm*
102413C 13 mm*	102436C 36 mm*
102414C 14 mm*	102438C 38 mm*
102415C 15 mm*	102440C 40 mm*
102416C 16 mm*	102442C 42 mm*
102417C 17 mm*	102444C 44 mm*
102418C 18 mm*	102445C 45 mm*
102419C 19 mm*	102446C 46 mm*
102420C 20 mm*	102448C 48 mm*
102421C 21 mm*	102450C 50 mm*
102422C 22 mm*	102452C 52 mm*
102423C 23 mm*	102455C 55 mm*
102424C 24 mm*	102460C 60 mm*
102425C 25 mm*	102465C 65 mm*

*Hole Diameter

DESCRIPTION

CRL Diamond Drill Continental Fit

- European manufactured
- 20 mm across top of thread
- Belgian type 1/2" gas shank sintered
- For recommended parameters see table

Habit Fitting Diamond Drills 85 mm Long ▼



CAI. NO.		
100304H 4 mm*	100321H 21 mm*	100342H 42 mm ³
100305H 5 mm*	100322H 22 mm*	100344H 44 mm
100306H 6 mm*	100323H 23 mm*	100345H 45 mm
100307H7mm*	100324H 24 mm*	100346H 46 mm
100308H 8 mm*	100325H 25 mm*	100348H 48 mm
100309H 9 mm*	100326H 26 mm*	100350H 50 mm
100310H 10 mm*	100327H 27 mm*	100352H 52 mm*
100311H 11 mm*	100328H 28 mm*	100355H 55 mm ³
100312H 12 mm*	100329H 29 mm*	100360H 60 mm
100313H 13 mm*	100330H 30 mm*	100370H 70 mm
100314H 14 mm*	100332H 32 mm*	100375H 75 mm ³
100315H 15 mm*	100333H 33 mm*	*Hole Diameter
100316H 16 mm*	100334H 34 mm*	
100317H 17 mm*	100335H 35 mm*	
100318H 18 mm*	100336H 36 mm*	

100319H 19 mm **100338H** 38 mm* **100320H** 20 mm* **100340H** 40 mm*

DESCRIPTION

CRL Habit Fit Sintered Diamond Drill

 More robust but slower cutting than electroplated type of drill

Habit Fitting Diamond Drills 85 mm Long ▼

CAT. NO.

DESCRIPTION



100203H 3 mm*	100220H 20 mm*
100204H 4 mm*	100221H 21 mm*
100205H 5 mm*	100222H 22 mm*
100206H 6 mm*	100223H 23 mm*
100207H 7 mm*	100224H 24 mm*
100208H 8 mm*	100225H 25 mm*
100209H 9 mm*	100226H 26 mm*
100210H 10 mm*	100227H 27 mm*
100211H 11 mm*	100228H 28 mm*
100212H 12 mm*	100229H 29 mm*
100213H 13 mm*	100230H 30 mm*
100214H 14 mm*	100232H 32 mm*
100215H 15 mm*	100233H 33 mm*
100216H 16 mm*	100234H 34 mm*
100217H 17 mm*	100235H 35 mm*
100218H 18 mm*	100236H 36 mm*
100219H 19 mm*	100238H 38 mm*

CRL Habit Fit Electroplated Diamond Drill For fast cutting, high production runs Habit, tapered mount Long work life

100240H 40 mm*

100242H 42 mm* 100244H 44 mm*

100245H 45 mm*

100246H 46 mm* 100248H 48 mm* 100250H 50 mm* 100252H 52 mm* 100255H 55 mm* 100260H 60 mm* 100270H 70 mm* *Hole Diameter

Diamond drills are designed for use with a central coolant feed, preferably by means of water feed chuck. For best results the following points should be observed:

Run the tool as near as possible to the recommended speed below. These speeds are not intended to be rigidly adhered to, as in certain circumstances a variation will improve results, but they will prove satisfactory in

Diameter in millimeters

Up to 6 mm diameter = 4,000 rpm 7 mm to 25 mm diameter = 2,000 rpm 26 mm to 38 mm diameter = 1,500 rpm 39 mm to 50 mm diameter = 1,000 rpm Over 50 mm diameter = 500 rpm

- Water Feed: The drill chuck should be connected directly to the water main if possible and not a header tank. This is to ensure enough water pressure to eject the cores. 3 mm to 5 mm drills need maximum water pressure i.e. above 30lb per square inch for efficient core ejection.
- Where possible always drill over a hole in the machine table to ensure the core does not jam in the drill
- \bullet Never try to drill with a core stuck inside the drill.
- Allow the drill to do the cutting and do not try to force it through the work.
- Before drilling, ease off the return spring tension on the drilling machine to enable the operator to 'feel' the drill cutting.
- If the drill loses its cutting speed, this can be restored by drilling into a suitable piece of silicone carbide grinding disk of approximately 120/J grit.
- Where a hole is required with no shelling on the back surface, it is the usual practice to drill from both sides.



At crlaurence.co.uk there are thousands of quality products just a few clicks away. With instant access to the latest pricing and availability you have all the information you need at the click of a mouse.

Our home page is regularly updated with all of the latest products and offers so you have the most up to date information at your fingertips.

Countersink for Forvet Machine ▼

CAT. NO.

DESCRIPTION



10460435M 4 mm to 35 mm diameter **10463065M** 30 mm to 65 mm diameter

CRL Diamond Countersink for Forvet Machine

• Belgian type 1/2" gas shank sintered

Variable Diamond Drills

CAT. NO.

DESCRIPTION



1012UAC Continental fit 1012UAH Habit fit

CRL Variable Diamond Drill 90 mm to 140 mm Diameter

• Uses four separate sintered drill segments to produce holes from 90 mm to 140 mm diameter

Habit Fitting Combined Drill & Countersink ▼

CAT. NO.

DESCRIPTION



101406H 6 mm hole diameter 101410H 10 mm hole diameter 101426H

26 mm hole diameter **101430H** 30 mm hole diameter

CRL Combined Drill and Countersink Adjustable Sintered Habit Fit

- · High quality well engineered tool
- Other sizes also available

Continental Fit Diamond Countersinks ▼

CAT. NO.

DESCRIPTION



105115C 15 mm diameter 105125C 25 mm diameter 105138C 38 mm diameter 105150C 50 mm diameter 105160C 60 mm diameter

CRL Diamond Countersink Continental Fit

- Belgian type 1/2" gas shank sintered
- Centre water feed supply to diamond face

Parallel Shank Diamond Countersinks

CAT. NO.

DESCRIPTION



1060025 25 mm diameter 1060040 40 mm diameter 1060050 50 mm diameter 1060080 80 mm diameter

CRL Diamond Countersink Solid Parallel Shank Sintered

• Requires manual water feed to grinding point

Habit Fit Diamond Countersinks ▼

CAT. NO.

DESCRIPTION



1065015 15 mm diameter 1065025 25 mm diameter 1065038 38 mm diameter 1065050 50 mm diameter 1065060 60 mm diameter

CRL Diamond Countersink Slotted Habit Fit Sintered

• Centre water feed supply to diamond face

Drilling/Grinding Accessories

CAT. NO.	DESCRIPTION
1010	CRL Centre Water Feed Chuck Habit Fit JT33 used in conjunction with chuck arbor, Cat. No. 1011, please see below Water is fed into chuck via pipe fitted onto side, which then comes through core of drill bit during drilling operation
1011	CRL Chuck Arbor No. 2 Morse Taper/Jacobs 33 • For use with CRL centre water feed chuck, Cat. No. 1010, please see above
DRB14	CRL Pencil Edge Diamond Grinding Bit For glass edging of small areas 220 grit 6.35 mm x 19 mm straight shank



DSB14

CRL Seamed Edge Diamond Grinding Bit

- For glass edging
- 220 grit
- 6.35 mm x 19 mm straight shank

Dressing Blocks & Sticks ▼



CAT. NO. **DESCRIPTION** 1211 **CRL Pumice Dressing Block** • Used for dressing resin bond diamond wheels • 200 mm x 30 mm x 60 mm 1211B **CRL Carborundum Dressing Stick** 12 S 2 1 1 1 • Used for dressing metal bond diamond wheels • 12 mm diameter • 150 mm length 9 1205 **CRL Aluminium Oxide Dressing Stick** 13 mm square • Always remember to sharpen your drill regularly for a longer life 1205A • 150 mm length 25 mm square Coolants & Grinding Additives ▼ CAT. NO. DESCRIPTION EU1218025L CRL Vitrolube 4m Coolant Additive Semi-Synthetic for Use in Recirculating Tanks • Environmentally improved - does not contain sodium nitrate, phenols, triazene, PTBBA or chlorinated additives • Extended sump life compared to conventional fluids Optimum tool life • Good corrosion protection even at low concentrations EUDTC1271L CRL 25L Vitrolube 127 Diamond Tool Coolant 1 litre • Recommended for use with Cat. No. 5993 • Fully synthetic water-soluble grinding fluid EUDTC1275L • Used for edging and bevelling machines 5 litres EUDTC12725L 25 litres EUDTC801L **CRL Vitrolube Diamond Tool Coolant** 1 litre • Fully synthetic water-soluble grinding fluid • Used for edging and bevelling machines EUDTC805L

5 litres **EUDTC8025L**25 litres

• Reduces heat generated by the grinding process and improves wheel life

	CAT. NO.	DESCRIPTION
	1229	CRL RD Anti Foam Emulsion Used where water conditions cause foaming Sold per 5 kg
	1225	CRL Sof®-Set 500 for Tank Cleaning • Makes tank cleaning easy by soft-setting the glass powder • Dilution ratio 500 parts to 1 • Sold per 5 litre bottle
Clean 20 C	i710H	Glass Washing Machine Cleaner • Concentrated low foaming additive for hot and cold machines • Can be diluted 100:1 • Sold by 25 litre container
	CAT. NO.	DESCRIPTION
FROM A PA	5993 25 Litre	CRL Flocculent 7418 • Specifically developed to be used with flat glass • Fast-acting • Chloride-free • Used for the purification of process water • Use with clean 20 system
	59955L1TRE 5 Litre	Biozid • Anti-fungal additive for use with Clean 20



5994A Clean 10 machine 5994 Clean 20 machine

CRL Slurry Bag for Clean 10/20 Machine

 \bullet Filter bags for clean 10/20 water treatment system

CAT. NO.

5996

DESCRIPTION

pH Dipsticks

- pH test sticks used to maintain neutral water levels in Clean 20
- Test strips pH (litmus)
- Measurement: pH 1-14
- Indicator strips $\dot{6}$ mm x 85 mm for a rapid pH-measurement of the cleaned water.
- The high quality of the indicator dyes result in no pollution
- Packed per 100 strips in a plastic box

Trizact Discs

CAT. NO.

DESCRIPTION



TD335P A35 76 mm
TD320P A20 76 mm
TD310P A10 76 mm
TD35P A5 76 mm
TD35P Cerium 76 mm
TD535P A35 127 mm
TD520P A20 127 mm
TD510P A10 127 mm
TD55P A5 127 mm
TD55P A5 127 mm
TD55P Cerium 127 mm

CRL 3M[™] Trizact[™] A35 PSA Polishing Disc

- 3M™ Trizact™ films a cleaner, long lasting abrasive system for class scratch repair
- Material uses natural abrasive formed in the shape of small pyramids, and provides uniform layers of abrasive throughout the pyramid

Manual Hand Grinding Pads ▼

CAT. NO.

DESCRIPTION



DHP60 Green 60X grit
DHP120 Black 120X grit
DHP220 Red 220X grit
DHP400 Yellow 400X grit
DHPSET Set of above pads

CRL Diamond Hand Pads

- · Long-lasting diamond abrasive
- Works great on smooth or uneven surfaces
- Use wet or dry
- 57 mm x 95 mm pad size

1313H

CRL Red Diamond Coated Hand Files

• Sold per pack of 4, shapes No.1 to 4



1

2612251 Seamer

2612252Replacement stone

CRL Hand Glass Seamer

- For 3 mm to 12 mm thick glass
- Removes sharp edges
- Seams both edges of glass at once
- \bullet Quick and easy to use

Abrasive Belts ▼

Diamond Grinding Belts ▼

CAT. NO.

CRL1180X80DB 1,180 mm x 80 mm

Suitable for Lisec, KSL and KSR machines

CRL3350X100DB

 $3,350 \, mm \, x \, 100 \, mm$ Suitable for Ashton type grinding machines

DESCRIPTION

CRL Flexible Diamond Belt

- Consistent edge quality
- · Longer life than silicon carbide
- 200 grit




13A6465J3

1,180 mm x 80 mm Suitable for Lisec, KSL and KSR machines

CRL 3M Diamond Belt

- Consistent edge quality
- Longer life than silicon carbide200 grit



Got a product query?

Contact our experienced Technical Team on 00 800 0421 6144 or email crl@crlaurence.co.uk

For Ashton Belt Machines ▼



CAT. NO.

CRL4X13260X 60 grit CRL4X13280X 80 grit CRL4X132120X 120 grit CRL4X132220X 220 grit CRL4X132400X 400 grit CRL4X132C0RK Cork

DESCRIPTION

CRL Wet Abrasive Belts for Ashton Belt Machines

- •100 mm x 3 350 mm
- Fast-grinding 100% polyester backed belts
- \cdot 100% polyester backing so you can use them wet or dry
- All upright sander belts come five belts per box (CRL4X132CORK 2 per box)
- Sold per box

For Metral Belt Machines ▼



13094K 80 grit 13095BK 120 grit 13095K 180 grit 13095AK 220 grit 13096K 400 grit 13097K Cork

CRL Abrasive Belts for Metral Belt Machines

- 100 mm x 2,000 mm
- Polyester wet-dry backing
- Sold individually

For Bohle Belt Machines ▼



13317K 60 grit 1317BK 80 grit 1317DK 100 grit 1317B05K 120 grit 13320K 150 grit 1317B1K 180 grit 1317B3K 220 grit 1317B2K 400 grit 1317EK cork

CRL Belt for Bohle Belt Machines

- 100 mm x 1,830 mm
- Polyester wet-dry backing
- Top quality, long lasting
- Non-directional
- Sold individually

For Ebor Belt Machines ▼



1304K 80 grit 1305K 180 grit 1305AK 220 grit 1306K 400 grit 1311K cork

CRL Belt for Ebor Belt Machines

- 100 mm x 2,400 mm
- Polyester wet-dry backing
- Sold individually

For Knopp Belt Machines ▼



DESCRIPTION

CRL Abrasive Belts for Knopp Machines

- •100 mm x 3,000 mm
- Polyester wet-dry backing
- Top quality, long lasting
- · Non-directional
- Sold individually

For Glasmek Belt Machines ▼



13309K 60 grit 13310K 80 grit 1327K 120 grit 13143K 180 grit 1317HK 220 grit 1317AK cork

CAT. NO.

1332AK 80 grit

1332BK 120 grit

1333K 180 grit

1334K 400 grit

1336K cork

CRL Abrasive Belts for Glasmek Machines

- •100 mm x 1,800 mm
- Polyester wet-dry backing
- Top quality, long lasting
- Non-directional
- Sold individually

General Abrasive Belts ▼



1343AK 60 grit 1343K 80 grit 1344K 180 grit 1345K 400 grit 1344AK cork (sold individually)

CRL Abrasive Belts

- 19 mm x 535 mm
- Polyester wet-dry backing
- Top quality, long lasting
- Non-directional
- Sold per box of 10



1354K 80 grit **1355K** 180 grit **1356K** 400 grit

CRL Abrasive Belts

- 29 mm x 530 mm
- Polyester wet-dry backing
- Top quality, long lasting
- Non-directional
- Sold individually



1317GK 100 grit 1317FK 120 grit 1317F1K 180 grit

CRL Abrasive Belts

- •50 mm x 1,800 mm
- Polyester wet-dry backing
- Top quality, long lasting
- Non-directional
- Sold individually



1373K 80 grit **1373AK** 120 grit

CRL Abrasive Belts

- 55 mm x 1,000 mm
- Polyester wet-dry backing
- Top quality, long lasting
- · Non-directional
- Sold individually

Belt Machines - Small Machinery >

CAT. NO.

DESCRIPTION



CRL4X10660X 60 grit CRL4X10680X 80 grit CRL4X106120X 120 grit CRL4X106180X 180 grit CRL4X106220X 220 grit CRL4X106400X 400 grit CRL4X106CORK cork

CRL Wet Abrasive Belts for Upright Belt Sanders

- Fast-grinding 100% polyester backed belts so you can use them wet or dry
- 100 mm x 2,690 mm
- All upright sander belts come with five belts per box (CRL4X106C0RK - 2 per box)



8 mm x 457 mm CRL516X1880X 80 grit CRL516X18120X 120 grit CRL516X18220X 220 grit CRL516X18400X 400 grit

13 mm x 457 mm CRL12X1880X 80 grit CRL12X18120X 120 grit CRL12X18220X 220 grit CRL12X18400X 400 grit

CRL Glass Grinding Belts for Portable Sanders

- Designed for use with the CRL LD1218EU sander
- · Silicon carbide abrasive
- 10 per box





ZB1182160 60 grit, green **ZB11821120** 120 grit. black **ZB11821220** 220 grit, red **ZB11821400** 400 grit, yellow **ZB11821800** 800 grit, white

CRL118X2140X 40 grit CRL118X2160X 60 grit CRL118X2180X 80 grit **CRL118X21120X** 120 grit CRL118X21180X 180 grit CRL118X21220X 220 grit CRL118X21400X 400 grit CRL118X21CORK cork

CRL Makita® 240 Volt 29 mm x 533 mm Sander

- Extremely popular portable sander for sanding notches and cut-outs
- Uses 29 mm x 533 mm belts
- · Side handle for easy manoeuverability
- · Compact and light

CRL 3 m Diamond Abrasive Belts for Belt Sanders

- High quality
- 29 mm x 533 mm
- Sold separately

CRL Glass Grinding Belts for Portable Sanders

- Fast grinding 100% polyester backed belts for notches and cut-outs
- 29 mm x 533 mm
- 10 per box



CAT. NO.

DESCRIPTION



15635

CRL Makita® 240 Volt 76 mm x 457 mm Sander with Dust Bag

- Light enough to be easily manoeuvered, and still sturdy enough for production or job site use
- · Uses 76 mm x 457 mm belts
- Electronic speed control
- Adjustable tracking mechanism to ensure proper belt tension
- Externally accessible motor brushes for easy maintenance



CRL3X1860X 60 grit CRL3X1880X 80 grit CRL3X18120X 120 grit CRL3X18220X 220 grit CRL3X18400X 400 grit CRL3X18CORK grit

CRL Glass Grinding Belts for Portable Sanders

- Tough, fast grinding, 100% polyester backed belts are long lasting
- 76 mm x 457 mm
- 10 per box



EU9903

CRL Makita® 240 Volt 76 mm x 533 mm Sander with Dust Bag

- Double insulated
- Sands cleanly with dust collector
- Uses 16 mm x 533 mm belts
- Lever control for belt replacement
- $\bullet \ \mathsf{Fast} \ \mathsf{and} \ \mathsf{even} \ \mathsf{belt} \ \mathsf{tracking}, \mathsf{efficient} \ \mathsf{dust} \ \mathsf{collector}, \mathsf{lock}\text{-}\mathsf{on} \ \mathsf{switch},$ extra long power cord and flush-to-wall standard design



CRL3X2160X 60 grit CRL3X2180X 80 grit CRL3X21120X 120 grit CRL3X21180X 180 grit CRL3X21220X 220 grit CRL3X21400X 400 grit CRL3X21CORK cork

CRL Glass Grinding Belts for Portable Sanders

- 100% polyester backed belts are long lasting
- 76 mm x 533 mmTough, fast grinding10 per box

Portable Drilling Machines ▼

CAT. NO.

1524

CRL 220 Volt AC Two-Speed Drill Machine

- Powerful two-speed 220 Volt AC motor
- Precise depth control feature
- Built-in coolant chuck
- For 3 mm to 102 mm Belgian thread diamond drills
- Twin vertical guide posts
- Uses 1006 range drills



Scratch Polishing Machine ▼

CAT. NO.

DESCRIPTION



1520 230 volts

1520A

- **CRL Heavy-Duty Scratch Polisher**
- Polishes all types of glass, from windshields to watch crystals • Use it hand-held or bench mounted for added stability
- Powered by a heavy-duty, double-insulated motor
- Sure grip handles on each end of the tool assembly provide control
- Includes felt wheel (1322) and 1 kg of Cerium Oxide (1222A)

1322





- 70 mm bore
- 40 mm thick
- Suitable for use with 1520/1520A

Glass Processing

On Cooker Oakle Political Political Plantage and Political Politic

CAT. NO.

C0301 454 g

CO310 4.5 kg

CO453 20 kg

DESCRIPTION

CRL Cerium Oxide

- Premium cerium oxide for fast stock removal
- Exceptional suspension qualities
- · Ideal for recirculating slurry systems
- Easily cleaned from glass and equipment
- Contains no zino
- Pink colour



1222 20 kg

CRL Cerium Oxide Polishing Powder

- Formula ensures a bright finish to all polished surfaces
- $\bullet \ \mathsf{Excellent} \ \mathsf{suspension} \ \mathsf{characteristics} \ \mathsf{and} \ \mathsf{non\text{-}stick} \ \mathsf{properties}$
- Ideal for cleaning glass prior to silvering / coating
- · Pink/buff colour

Diamond Cut Out Saw >

CAT. NO.

DESCRIPTION



15605

Makita® CC300DWE Cordless Diamond Saw 10.8 Volts

- Recommended replacement blade: NS3B
- Sold complete with battery, diamond saw blade and water feed bottle



NS3B

CRL Metal Bond Diamond Glass Cutting Blade

- Produces a clean, chip-free cut in glass and mirror
- Perfect choice for cutting notches and straight lines
- Suitable for use with 605 diamond saw
- 85 mm diameter blade

Glass Processing



CAT. NO.

ADB153060

GREEN grade M60 for grinding

ADB1530120

BLACK grade M120 for grinding

ADB1530200

RED grade M200 for grinding

ADB1530400

YELLOW grade M400 for grinding

ADB1530800

WHITE grade M800 for grinding

ADB15301800

BLUE grade R1800 for polishing

ADB153012000

ORANGE grade R12000 for polishing

DESCRIPTION

CRL Abrasive Diamond Band

- 15 mm diameter
- \cdot 30 mm height



ADB1530M

CRL Expanding Rubber Mandral

- For use with 15 mm x 30 mm CRL Abrasive Diamond Bands
- 6 mm diameter fitting



ADB453060

 ${\sf GREEN}\, {\sf grade}\, {\sf M60}\, {\sf for}\, {\sf grinding}$

ADB4530120

BLACK grade M12 for grinding

ADB4530200

RED grade M200 for grinding

ADB4530400

YELLOW grade M400 for grinding

ADB4530800

WHITE grade M800 for grinding

ADB45301800

BLUE grade R1800 for polishing

ADB453012000

ORANGE grade R12000 for polishing

CRL Abrasive Diamond Band

- 45 mm diameter
- Height 30 mm



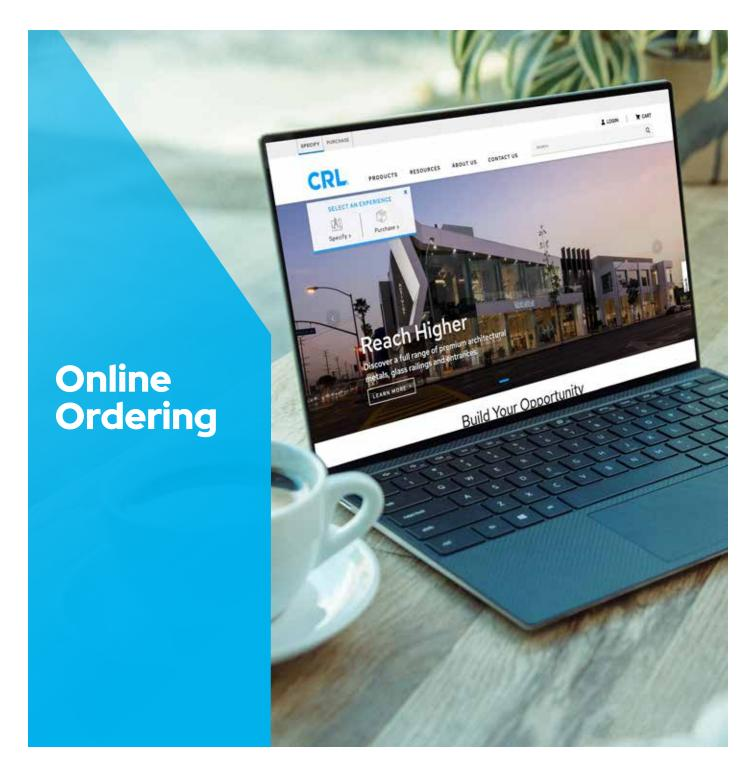
182

ADB4530M

CRL Expanding Rubber Mandral

- \bullet For use with 45 mm X 30 mm CRL Abrasive Diamond Bands
- 6 mm diameter fitting

CRL RECOMMENDS USING CAT. NO. EUDTC801L COOLANT



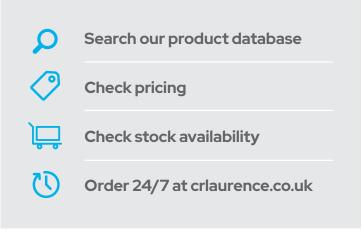
The easiest way to shop at CR Laurence

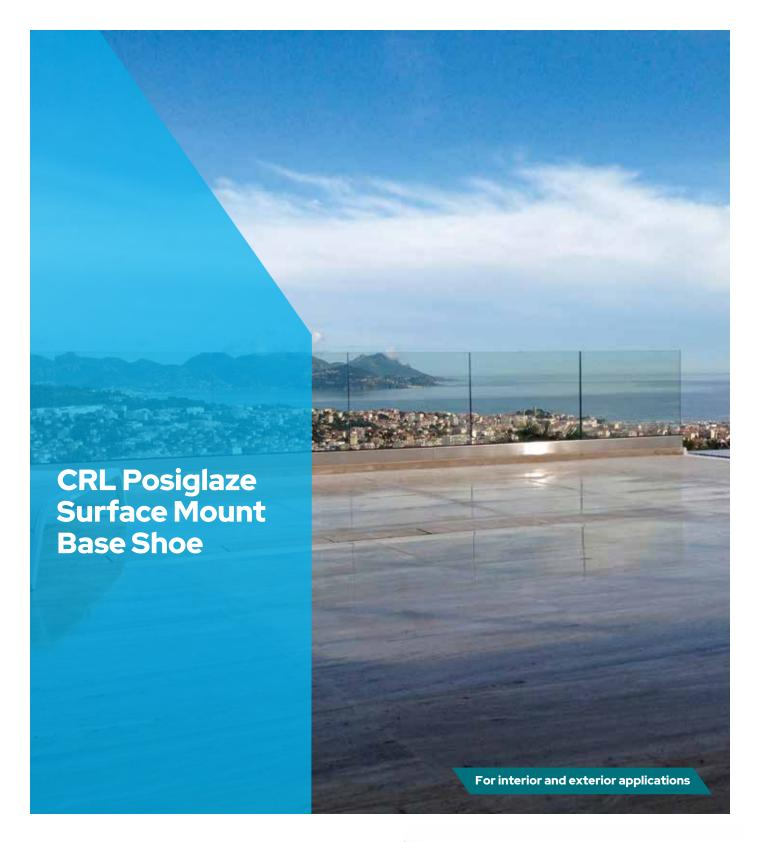
At crlaurence.co.uk you have 24/7 access to thousands of quality products all just a few clicks away.

With instant access to pricing, stock availability and account information, ordering from CR Laurence has never been easier.

Our home page is regularly updated with the latest offers and newest products so you have the most up to date information at your fingertips.

It's easy to sign up for access to criaurence.co.uk but if you do need any assistance please call CRL Customer Services on 00 800 04216144.





Posiglaze - Frameless Glass Balustrade System

- Fast Installation
- Fully adjustable after installation
- Lightweight and extremely strong
- Excellently engineered
- For Glass Thicknesses of 12 mm, 15 mm and 19 mm toughened monolithic glass.
- For Glass Thicknesses of 13.52 mm, 17.52 mm and 21.52 mm toughened laminated glass.

For more information visit crlaurence.co.uk or call <u>00</u> 800 04216144






Spiglite Pro - Modern Glass Balustrade solution

- Only two spigots and fixings required per meter
- Fast Installation
- No need to drill the glass
- Free drainage between the spigots
- For Glass Thicknesses of 12 mm and 15 mm toughened monolithic glass.
- For Glass Thicknesses of 17.52 mm and 21.52 mm toughened laminated glass.

For more information visit crlaurence.co.uk or call <u>00</u> 800 0421 6144







SIMPLE. FAST. SAFE.

THE ULTIMATE ARCHITECTURAL BALUSTRADE SYSTEM FOR THE PROFESSIONAL INSTALLER

Frameless Glass Balustrade System

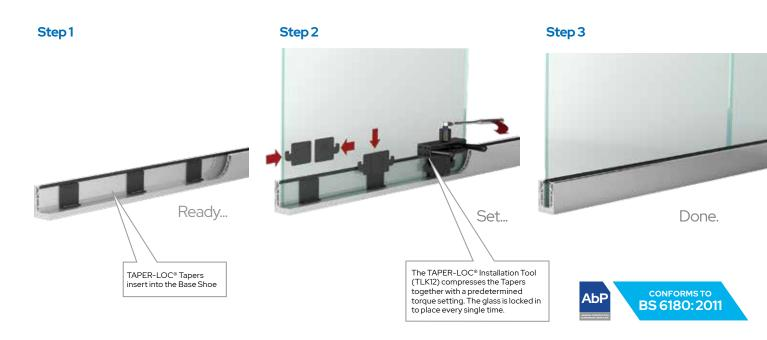
- Dry-glazed installation TAPER-LOC® facilitates the fastest possible way to install glass balustrades and is clean for the installer and the finished product
- Saves Time & Money while maximising safe working conditions The horizontal TAPER-LOC® design allows the system to be adjusted, dismantled and reset completely from the 'safe side' of the balustrade (including both 'fast-seal gaskets'), avoiding scaffolding cost and time (particularly useful in retrospective fit and when changing a glass panel)
- Designed and tested for use with 17.52, 21.52 and 25.52 mm toughened laminated glass and 12, 15 and 19 mm toughened monolithic glass
- Surface (D) and fascia (F) drilled base shoe available
- Enables the strongest and safest barriers, giving the installer and the final user peace of mind



INNOVATIVE EXTRUDED STRUCTURE



Taper-Loc base shoe allows balustrades to be installed flush with the slab edge





Safe and Secure Balcony System with Rails

Features

- Tested to a width of 2,400 mm certificate available
- Tested to BS6180
- 316 Grade Stainless Steel
- Single pane of glass must be used
- For 12 mm or 13.52 mm glass

Get your FREE flyer today - Download it at criaurence.co.uk or call 00 800 04216144





Safe and Secure Frameless Balcony System

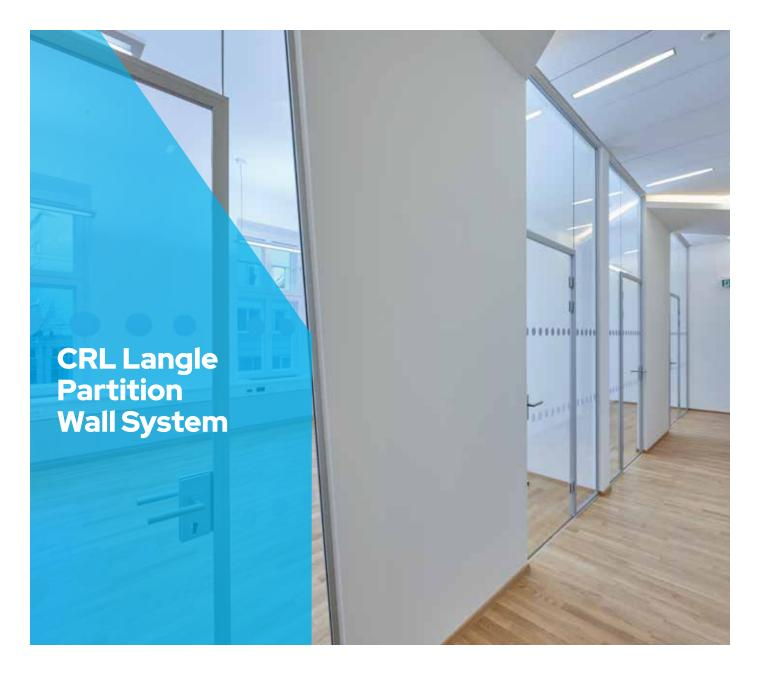
Features

- Height 1,200 mm
- Fixes to brickwork, concrete and steel
- Tempered laminated glass
- Tested to BS6180:2011
- Substrate fixings not included
- Profiles can be cut to size on site

Get your FREE flyer today - Download it at crlaurence.co.uk or call 00 800 04216144

Cat. No	Glass Thickness	Colour	Max Span
PAR1S1GR	13.52 & 17.52 mm	Grey RAL 7016	13.52 mm = 1,620 mm, 17.52 mm = 2,150 mm
PAR1S1W	13.52 & 17.52 mm	White RAL 9016	13.52 mm = 1,620 mm, 17.52 mm = 2,150 mm
PAR1S2GR	21.52 mm	Grey RAL 7016	2,600 mm
PAR1S2W	21.52 mm	White RAL 9016	2,600 mm

Cat. No	Glass Thickness	Colour	Max Span
PAR1S3GR	13.52 & 17.52 mm	Grey RAL 7016	13.52 mm = 1,620 mm, 17.52 mm = 2,150 mm
PAR1S3W	13.52 & 17.52 mm	White RAL 9016	13.52 mm = 1,620 mm, 17.52 mm = 2,150 mm
PAR1S4GR	21.52 mm	Grey RAL 7016	2,600 mm
PAR1S4W	21.52 mm	White RAL 9016	2,600 mm



CRL Langle Office Partition Systems offer a creative and effective solution for modern interior designs. The dry-glazed system is easy to install and provides a maximum transparency thanks to it's thin profiles for ceilings, floors, walls and door frames.

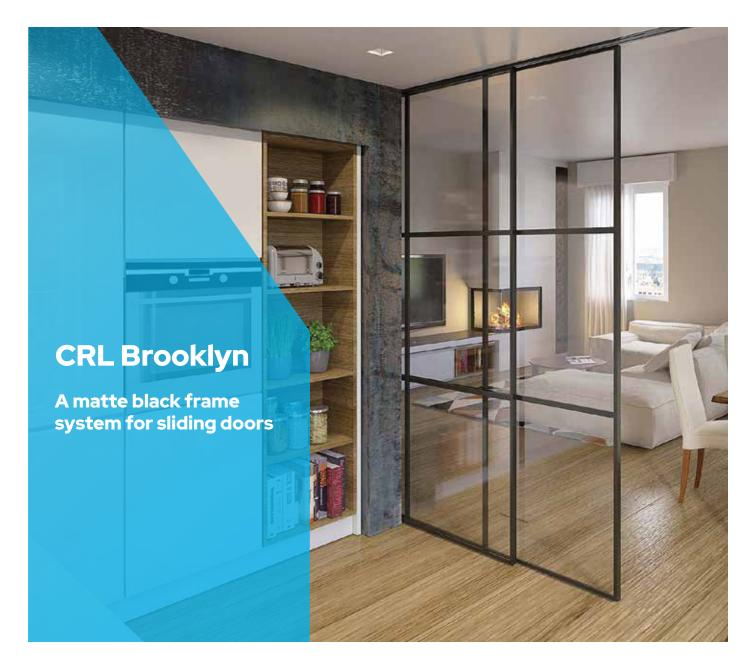
Uses

- · Office glazings and glass partition walls
- Interior glazings for private homes
- Practices and chambers
- \bullet Hotels and spas
- Smoking areas

Get your FREE catalogue today - Download it at crlaurence.co.uk or call 00 800 04216144

Advantages

- No wet sealing necessary
- Door hinge fully height-adjustable, no drilling and milling necessary
- · Can be executed as single or double glazing
- High sound reduction possible
- Matching frame profile for glass to glass and glass to wall
- Suitable for many common hinge and lock types
- Glass door thickness 10 to 12 mm
- Wood door thickness 40 mm
- Fixed side panel thickness 20 to 28 mm IG unit
- Available in a satin anodised, brushed nickel and matte black finish




CRL Brooklyn is an innovative, style-led sliding door frame system designed for both residential and commercial use.

Allowing practical room partitioning, while still retaining a sense of space, Brooklyn is set to be one of the most popular systems available.

Get your FREE flyer today - Download it at crlaurence.co.uk or call 00 800 0421 6144

Features

- For dropped ceiling and ceiling fixed applications when fixed and sliding panels are required to be framed
- Vertical adjustment +/- 3 mm
- Enhanced double "Soft-Close" system
- Frameless systems also available in Brushed Nickel and Satin Anodised finishes
- Option to install Bi-parting doors by purchasing extra set of clamps
- Glass thickness: 10 mm
- Max. door weight: 70 kg
- Min. panel width: 675 mm
- Track length; 2,000 mm and 3,000 mm -Custom track lengths available to order
- Certification: EN1527/EN1670
- Tested to 100,000 cycles



CRL is the world's largest supplier of Frameless Shower Hardware and Accessories. From minimilistic hardware to complete cliding Shower Door kits, CRL offers the full package of quality hardware and accessories that will fit your space.

- Hinges
- Sliding Shower Door Kits
- U-Channels
- Glass Door Clamps
- Pull Handles & Knobs
- Support Bars & Headers
- Glass Door Locks
- Towel Bars
- Shower Door Seals

Get your FREE catalogue today - Download it at crlaurence.co.uk or call 00 800 0421 6144



Some of the products featured in the catalogue


Geneva Hinge Series



Vienna Hinge Series



Pull Handles & Knobs




Support Bars



Heavy-Duty Glass Clamps



Shower Door Seals



Hydroslide Shower Door Kit



Serenity Series Sliding Door System



Get your FREE catalogue today - Download it at crlaurence.co.uk or call 00 800 04216144



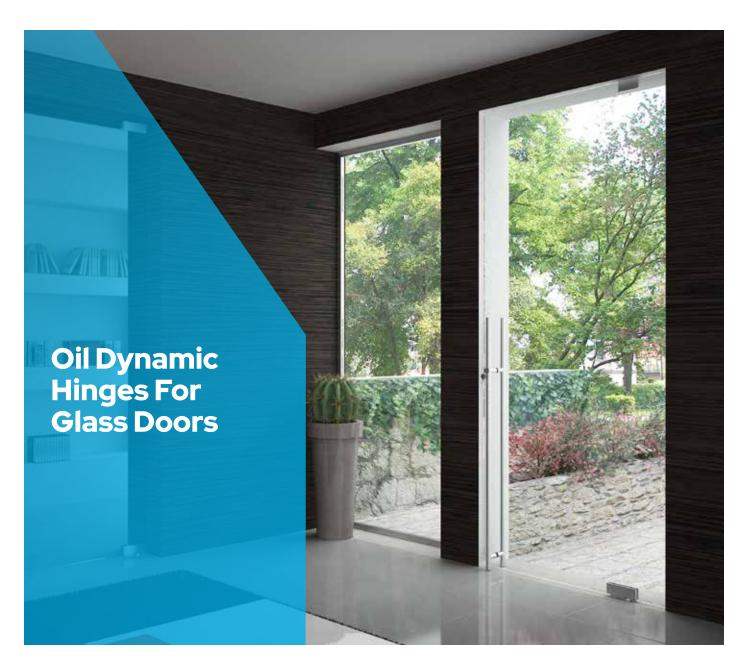
The CRL Glass Awning Support System will give any entrance an uncomplicated, graceful look, enhancing the design of any building.

With the use of toughened laminated glass you can add a range of glass colours, textures, and special effects not available with typical monolithic glass. This complements and enhances the design of any building.

- High grade 316 stainless steel for durability in even the harshest of environments
- Complete hardware system for 13.52 mm toughened laminated glass awnings
- Provides protection from the weather without obstructing the view
- Adjustable slope for most weather conditions
- All high grade 316 alloy stainless steel components for panel sizes up to 1219 mm wide and 1829 mm long with two rods and mounting kits
- Easy Installation

Get your FREE catalogue today - Download it at crlaurence.co.uk or call 00 800 04216144









dormakaba all-glass systems now available from CRL

CRL has expanded its range of door hardware and is the new UK distribution partner for dormakaba.

- Manual sliding door systems
- Manual swing door systems
- Fittings for all-glass systems
- Clamp profiles
- Door rail system
- Floor spring

Get your FREE catalogue today - Download it at crlaurence.co.uk or call 00 800 04216144



Index ▼

Glass Handling	06-18	Wood's Lifting Frame Replacement Vacuum Pad	15
Corner Protectors		Wood's Powr-Grip Vacuum Lifter	07-08
Coloured Armoured Corner Protectors	17	Wood's Powr-Grip Vacuum Lifting Frames	14-15
Corner Protectors	17	Wood's Powr-Grip Vertical Handle Vacuum Cup	10
Glass Dollies			
All Terrain Glass Dollies	12	Silicones, Sealants & Tools	19-30
Camber Glass Dollies	11	Caulking Guns	
Four Wheel Glass Dolly	12	Sausage and Cartridge Caulking Gun	24
Glasstrax Glass Dolly	11	Skeleton Caulking Gun "Kennet"	23
Heavy-Duty Steel Frame Glass Dolly	13	Standard Smooth Rod Caulking Gun	23
Plate Glass Dolly	12	Strap Frame Caulking Guns	23-24
Roller Blocks	12	Setting Blocks & Shims	
Self-Locking Dolly	11	Glazing Blocks	26
Protection Film		Setting Blocks	27-28
Clear Protective Bumpads	17	Shims	28
Polyester Safety Laminating Film	17	Silicones & Sealants	
Surface Protection Film	17	Crystal Clear Silicone	21
Transport Pads		Dow Corning 995 Silicone Structural Adhesive	21
Foam Edge Protection	16	Kwixset Expanding Cement	21 & 30
Transport Pads	16	Neutral Cure Construction Silicone	20
Vacuum Lifters		Neutral Cure Low Modulus Silicone	20
Aluminium Vacuum Lifters	08-09	Shower Sealant	20
Auto Vacuum Cup	10	Water Clear Silicone	21
Carrymate Door Lifter	13	White Premium Grade Acrylic Latex Caulk	21
Carrymate Non-Slip Grips	13	Silicone & Sealant Tools	
Curved Glass Vacuum Lifter	07	Backer Rod Roller	25
Heavy-Duty Double Vacuum Cup	09	Closed cell Backer Rod	25
Knuckle Saver Lifter	10	Double Sided Foam Glazing Tape	25
Leather Lifting Sling Lifts	10	E.Z.D Glazer De-Glazing Tool	24
Lifting Grab	12	E.Z.D Glazer Tool Replacement Hand Guard	24
Little Grabber Lifter	09	Face Cap Remover	24
Octopus Vacuum Lifter	08	Nozzle Caps	22
Plastic Swivel Vacuum Lifter	09	Nozzle Cutter	22
Plastic Vacuum Lifters	09	Plastic Stick Tool	22
Single Grip Glass Grippers	13	Screw-On Replacement Blade	24
Sure Grip Vacuum Lifter	07	Sealant Finishing Tool	22
Tragboy Lifting Tong	10	Stick Handle with Chisel End Stick Tool	22
TY Webbing	10	Sticker-Tite Self Sealing Closed Cell Sponge Rubber	25
Winbag Inflatable Wedging Tool	13	Window De-Glazing Tool	24

Tapes		Cleaning & Surface Protection	41-48
Architectural Tape	29	Cleaning & Surface Protection	
Carton Sealing Tape	29	6K Clean and Protect	45-46
Double Sided Foam Glazing Tape	25	Easi-Clean Clean and Protect for Sandblasted Glass	47
Glazing Tape	29	Glass & Mirror Cleaner	42-43
Multi-Purpose Masking Tape	29	Monster Roll	44
Single Sided Foam Glazing Tape	29	Papertowels	44
		Plastic Spray Dispenser Bottle	43
Mirror Products, Mastics & Adhesives	31-40	Squeegees	48
Adhesives		Steel Wool	44
Evergrip Adhesive	32	Surface Protector	47
Evergrip Ultra Complete Adhesive	32	Water Stain Remover	43
Mirror Adhesives & Mastics		Wipes	44
Gunther Mirror Edge Sealant	33		
Gunther Mirror Mastic	33	Glazing Accessories	49-63
Polymer Mirror Fix	33	Glazing Accessories	
Mirror Fixings		8-in-1 Painter's Tool	50
Aluminium Flat Bar	38	Block Lever	57
Aluminium J-Bar	37	Chisels	51
Aluminium L-Bar	38	Cutting Knives	52
Angle Extrusion	37-38	Face Cap Remover	57
Divider Bar	38	Glass Cutter and Pencil Pouch	58
H-Bar	38	Glazing Shovel	57
Mirror Edge Moulding	37	Hacking Knives	51
Mirror Mounting		Kwixset Expanding Cement	58
Aluminium Tape	35	Lightweight Glazier's Hammer	57
Chrome Plated Dome Heads	40	Plate Glass Lifting tool	57
Convex Mirror	40	Push Points and Drivers	55-56
Foam Mounting Tape	39	Putty Knives	50-51
Heated Mirror Pads	36	Razor Blades and Accessories	54-55
Hi-Bond Adhesive Tape	39	Red Devil Knives	50-51
Mirror Backing	35	Replacement Cutting Knife Blades	53
Mirror Clips	39-40	Rubber Mallet	58
Mirror Mounting Sets	34-35	Scrape 'N' Pry Bar	58
Mount Bracket	40	Vinyl Roller Tool	58
Super Tip Drill Bit	40	Window Ventilators	60-63
Vinyl Protective Sleeve for Screws	40		

Glass Measuring & Detecting	64-68	Safety - Personal Protection Equipment	123-130
Glass Measuring and Detecting	C.F.	Protection Equipment	
Corex Templating Sheets	65	Aprons	126
Electronic Glass Detectors	66-68	Face Mask	128
Electronic Level and Angle Locator	65	Foam Ear Plugs	128
Fleximeter	65	Glass Hand Pad	127
Glass Caliper	65	Gloves	125-126
Glass Gauge	65 64	Hand Sanitiser Gel	129
Tape Measures	64	Handling Lap	127
Glass Hardware	69-110	Knee Pads	128
Glass Hardware		Marigold Sleeves	124
Acorn Cap Nut	99	Protection Shirt/Jacket	127
Cabinet Hardware	73-81	Safety Glasses/Goggles	127
Chemical Anchor System	101	Safety Helmet	128
Clamp Bolts	87	Surface Sanitiser Spray	129
Clamps for Postkits	92-93	Wrist Guard	124
Glass Clamps	82-87	Wrist Protector	124
Glass Standoffs	94-99		
Hanger Bolt Driver	101	Glass Cutting	131-147
Hanger Bolts	100	Glass Cutting	
Hex Nut	99	6 Wheel Replacement Cutter Turret	136
Hinges	75-76	Bench Felt	145
		Carbide Wheel "PUSH FIT" Unit with Lugs	138
Locks	77, 79 & 81	Carbide Wheel "PUSH FIT" Unit without Lugs	138
Partition Strips	109-110	Cutter Oiling Stand	137
Post Railing System	89-90	Cutting Oils	140
Replacement Washers	99	Cutting Wheels Axles	139
Rubber Gaskets	88	Edge Deletion Wheels for Automatic Cutting Tables	141
Screw Cover Caps	88	Fletcher-Terry Carbide Cutting Wheels for Automatic Tables	139
Shelf Hardware	70-72	Flotex Table Top Cover	145
Shower Door Hinge	76	Glass Chip Brush	137
Shower Door Knob	77	Glass Cutters	132-136
Spanner Wrench for Round Standoff Cap Assembly	101	Glass Slicker	137
U-Channels	102-108	L-Squares	142-143
Part of the Consess		Phenolic Straight Edge	144
Protective Screens	111-122	Pliers	145-146
Protective Screens	110 115	Precision Cirlcle Cutter	136
Aluminium Partition Posts	113-115	Production Speed Cutter	136
Clamping Profile	119	Replacement Jaws for Pliers	146
Corner Connectors	117	Square Braced	143-144
Desktop Design System	116	Suction Lathe	144
Glass Clamps Mayable Desitor Serson Clamp	116-118	T-Squares	141-142
Moveable Desktop Screen Clamp	116	Wheel Inserts	138
Portable Partition Screen Fitting	112	Wood's Stowaway Tilt Table	147
Posiglaze System	121		
Speak Thrus	120		
Spig-Lite System	122		
U-Channels	118-119		

Glass Marking	148	Diamond Coated Hand Files	174
Glass Marking		Diamond Hand Pads	174
Blast Pack Safety Marking Kit	148	Dressing Blocks and Sticks	171-172
Chinagraph Pencils	148	Drilling/Grinding Accessories	171
Stabilo Glass Markers	148	Expanding Rubber Mandral	182
Yellow Marking Pencils	148	Felt Wheel for CRL Scratch Polishing Machine	180
		Flocculent	173
Glass Processing	149-182	Glass Grinding Belts for Portable Sanders	178-179
Glass Processing		Habit Fit Diamond Countersinks	170
Abrasive Belts	175-177	Habit Fitting Combined Drill and Countersink	169
Abrasive Diamond Bands	182	Habit Fitting Diamond Drills	167-168
Anti-Foam Emulsion	173	Hand Glass Seamer	174
Baume Gauge Kit	164	Makita Cordless Diamond Saw	181
Biozid	173	Makita Sanders	178-179
Cerium Oxide	164 & 181	Metal Bond Diamond Glass Cutting Blade	181
CNC Tooling for Intermac, Denver, Bavelloni, Bimatech,	152-155	Parallel Shank Diamond Countersinks	170
Technometal		Parallel Shank for Electroplated Drills	165
Complete Polishing Head Assembly	164	Peripheral Wheels for Schiatti Machines	151
Continental Fit Diamond Countersinks	170	Peripheral Wheels for Smalls SLE's and Upright Edgers	150-151
Continental Fitting Sintered Drills	166-167	pH Dipsticks	174
Countersink for Forvet Machine	169	Polishing Bob	164
Cup Polish Wheels for Bavelloni Straight Line Edgers	160	Portable Drilling Machine	180
Cup Polish Wheels for Latuada Straight Line Edgers	160	Scratch Polishing Machine	180
Cup Wheels for Bavelloni Bevelling Machines	161	Slurry Bags	173
Cup Wheels for Bottero Bevelling Machines	163	Spearpoint Drill Bits	165
Cup Wheels for Bottero Straight Line Edgers	157	Tank Cleaner	173
Cup Wheels for Bovone Bevelling Machines	162	Trizact Polishing Discs	174
Cup Wheels for Bovone Straight Line Edgers	156	Variable Diamond Drills	169
Cup Wheels for Metral Straight Line Edgers	155	Vitrolube Coolants	172
Cup Wheels for Schiatti Straight Line Edgers	158-159	Washing Machine Cleaner	173
Diamond Abrasive Belts	178	Wet Abrasive Belts for Upright Belt Sanders	178
Diamond Blades for Putsch Meniconi Saw	165	Wheels for Intermac Brilliant Cutting Machines	163

Service and Shipping Information



CRL Service Information

The CRL offices and warehouse are open from Monday to Friday, 8am – 5pm.

Call our International Freephone number <u>00</u> 800 04216144 and ask to speak to 'Sales Operations' or 'Tech Sales'. Tech Sales is a dedicated team to advise you on technical issues and drawings relating to CRL glass hardware installations.

Visit **www.crlaurence.co.uk** 24/7 to to place orders, request a quote, check stock availability and manage your company account.

Enter any product code in the search box and view a picture and all technical information relating to that product including MSDS information and installation guidelines.

Freephone 00 800 04216144 / Freefax 00 800 0262 3299 / Email: CRL@crlaurence.co.uk

Shipping Information

Regular orders are shipped each day from the CRL warehouse via UPS, Tuffnells or special delivery services. While orders are generally received the next day the shipping service is actually a 2-3 day service. If a particular delivery date, time or address is required please inform a CRL Sales Adviser to make arrangements, special timed deliveries will incur an additional charge.

Special orders requiring specific delivery arrangements will be charged at cost (oversized or long products are classed as special orders).

Returns

All returns must be agreed in advance and it is the responsibility of the customer to return any products in good condition. Standard products (non-custom) returned within 30 days of purchase are eligible for a full credit; a restocking charge will apply to any products returned beyond 30 days.

Custom orders will generally require payment in advance and are non-returnable.

Please visit crlaurence.co.uk for details of our full terms and conditions

C. R. Laurence of Europe

Call FREE on <u>00</u> 800 0421 6144

Manchester

Charles Babbage Avenue Kingsway Business Park, Rochdale, OL16 4NW, England Tel: +44 (0) 1706 863 600 Fax: +44 (0) 1706 869 860 crlaurence.co.uk

Stuttgart

Boschstrasse 7 D-74360 llsfeld Germany

Tel: +49 (0) 7062 915 93 15 Fax: +49 (0) 7062 915 93 16 crl.eu